


....THE BLUEPRINT FOR COMMODORE CREATIVITY!...





USE THE BRAINS YOUR COMMODORE WASN'T BORN WITH.

Right at Your Fingertips in CompuServe's Commodore[®] Forums

Our Commodore Forums involve thousands of Commodore users worldwide. These forums show you just how easy and fun it is to get the most from your Commodore Computer.

The Commodore **Communications** Forum provides the latest news on communications software and advice on effective telecommunications.

The Commodore **Programming Forum** supports programmers and developers of Commodore 8-bit computers.

The Commodore **Arts and Games Forum** is for all Commodore 8-bit computers, concentrating on music, graphics and games.

The Commodore **Amiga**[®] **Forum** is the national resource for all business and entertainment applications in the Amiga community.

Easy access to free software, including FREE uploads.

• Download first-rate, non-commercial usersupported software and utility programs.

• Upload your own programs free of connect time charges.

• Take advantage of CompuServe's inexpensive weeknight and weekend rates (when forums are most active, and standard online charges are just 10¢ a minute).

• Go online in most major metropolitan areas with a local phone call.

• Receive a **\$25.00 Introductory Usage** Credit when you purchase your CompuServe Subscription Kit.

Information you simply can't find anywhere else.

Use the Forum *Message Board* to exchange mail with fellow members. Join ongoing, real-time discussions in a Forum *Conference*—with Commodore software publishers, developers and technical experts. Scan Forum *Data Libraries* for free software, documentation and contributions from Commodore enthusiasts. Enjoy other useful services, too. Like electronic editions of your favorite magazines, newsletters and articles, including Family Computing, OMNI Online and the Electronic Gamer.™

All you need is your Commodore computer and a modem...or almost any other personal computer.

To buy your Subscription Kit, see your nearest computer dealer. Suggested retail price is \$39.95. To receive our free brochure, or to order direct, call 800-848-8199 (in Ohio, call 614-457-0802). If you're already a CompuServe subscriber, type GO CBMNET (the Commodore Users Network) at any ! prompt to see what you've been missing.

CompuServe[®]

Information Services, P.O. Box 20212 5000 Arlington Centre Blvd., Columbus, Ohio 43220

800-848-8199

In Ohio, call 614-457-0802 An H&R Block Company Commodore is a registered trademark of Commodore Electronics Limited Amiga is a registered trademark of Commodore-Amiga, Inc. THE COMMODORE USERS

hoy!

cess

GREAT PRICES PLUS A FREE GIFT FROM MONTGOMERY GRANT

When you're in the market for Commodore-compatible peripherals, you'll want to be sure to check out the prices from Montgomery Grant. Whether you're looking for a printer, a disk drive, or some other peripheral, Montgomery Grant is definitely one of the suppliers you should consider. Their prices are among the lowest in the country. When you're ready to buy from Montgomery Grant, be sure to clip the coupon on page 3 of this Clipper, because besides having fantastic prices, with every purchase over \$100, Montgomery Grant will add a FREE GAME CARTRIDGE. Read their ad in this month's issue of Ahoy! for details about ordering. If you wish to place your order by phone, just call 1-800-345-7059, or in New York, call 1-212-594-7140. And don't forget to ask for your FREE GAME CARTRIDGE. This offer expires August 15th, so don't wait. Order TODAY!

FREE SOFTWARE WITH \$10 PURCHASE FROM S & S...

S & S Wholesalers has very good prices, perhaps the best you'll find anywhere on Commodore and Commodorecompatible hardware and software. They're anxious for you to consider buying from them when you're in the market, so they're making you this exciting offer: When you clip the S & S coupon on page 3 of this Clipper and send it along with your order of at least \$10, you'll receive 1 FREE piece of software! It's S & S's way of motivating you to consider their good prices and excellent service. See their ad in this month's issue of Ahoy! If you're in a hurry, you may call them at 1-800-233-6345, or in Florida. call 1-305-538-1364. But be sure to mention that you saw this offer in the Ahoy! Access Clipper, so that you receive your FREE SOFTWARE. This offer expires on August 15, 1987, so mail your order **RIGHT AWAY!**

Ahoy! Readers:

Well, here we are again in the heat of the impending summer. My escape from the heat is to cloister myself in my air-conditioned study with my computer. Last summer I created some great programs to help run my friend's business. This summer, who knows!

clipper

In this Clipper, you'll find some more wonderful offers to tempt you. The newest advertiser featured in this month's Clipper is **Montgomery Grant**. Even with their great prices, when you spend \$100 or more they will include a FREE GAME CARTRIDGE. **AICP** is again offering a FREE DISK NOTCHER with the purchase of two boxes of disks. If you don't already own a notcher, be sure to take advantage of this offer. **Lyco Computer** is reducing the price of the Panasonic 1080i when you also purchase an applicable cable or interface. **S & S** is holding over their top notch FREE SOFTWARE OFFER, and **Emerald** is also in with a jewel of a dual offer. And there is much more, so be sure to read this Clipper carefully.

See you in September with more dynamite offers for your consideration.

Admirally yours,

Tergeson Joe Ferguson Director

JULY 1987

Ahoy! Access Club

SAVE \$5 ON A KRACKER JAX® PACKAGE FROM COMPUTER MART...

When I was a kid, I loved to buy boxes of Cracker Jacks, not for the confection, but rather for the surprise. This month Computer Mart has a cracker jack surprise offer for you, too. Their jim dandy copy protection program, Kracker Jax®, was reviewed in the January, 1987 issue of Ahoy! We liked it, and so will vou. Kracker Jax® is a powerful parameter copy program which will allow your 1541 or 1571 disk drive to strip all copy protection from your expensive software, thus allowing you to use simple, fast copiers to make backups. You need never again pay for a backup to a program you already own. The cost of Kracker Jax® is only \$19.95 for each volume. There are five.

But wait, there's more! There's also a

book called *Kracker Jax*[®] *Revealed* which comes with a reset switch, a utility disk, and 20 parameters on a disk. The regular cost of the book is \$23.50 complete. This valuable book reveals the secrets of unprotecting software, and includes a tutorial which has 20 specific examples to lead you step-by-step to a new level of knowledge about copy protection.

Computer Mart also has some other nifty software worth your consideration, so be sure to find their ad in this month's issue of *Ahoy!* **Computer Mart** wants you to give serious consideration to their *Kracker Jax®* package, so until August 15, 1987, you may take \$5 OFF the combination of the book and a *Kracker Jax®* volume of your choice. Clip the **Computer Mart** coupon on page 3 of this *Clipper*, and send it with your order. This offer turns stale on August 15, 1987, so don't wait.

Cwww.commodore.ca

10% OFF WORLD CLASS LEADER BOARD FROM ACCESS SOFTWARE...

Having been immensely successful with Leader Board (Pro Golf Simulator), then Tournament Disk #1, and finally The Executive Disk #1, Access Software proudly announces the introduction of World Class Leader Board. World Class Leader Board includes three famous 18hole golf courses: St. Andrews, Scotland, the most revered course in golf; The Doral Country Club, the Florida Blue Monster; and Cypress Creek, Texas, the largest golf course in the U.S.

World Class Leader Board authentically reproduces these actual courses with trees, traps, ruff, and water hazards. The 4th course included is The Gauntlet Country Club. Only those who have mastered the best courses in the world can expect to come close to par on the Gauntlet.

World Class Leader Board features a scorecard printout, aerial views, a course editor (to arrange the holes in any order), a practice putting green, and a driving range. There are thousands of trees, up to 192 per hole. And the improved graphics and playability increase difficulty and realism.

I had a great time playing World Class Leader Board, and so will you. With a suggested retail price of \$39.95, World Class Leader Board will challenge you with the same strategy and option decisions you face in a real game. And because the look and feel are so lifelike, it may improve your actual game as well.

Now and for a limited time, you may SAVE 10% on *World Class Leader Board* when you order it directly from Access Software. Use the handy Access Software coupon on page 3 of this *Clipper*, or you can call them at 1-801-298-9077 (please do not use their toll-free number!). Don't forget to mention you saw this offer in the *Ahoy! Clipper*, so that you get your discount. This offer expires on August 15, 1987, so hurry and place your order RIGHT NOW!

GREAT SAVINGS FROM EMERALD...

A rare emerald is a real find, and so is the new FSD-2 Disk Drive from Emerald Component International. The FSD-2 Disk Drive is a jewel of a drive. With a direct drive mechanism, as opposed to being belt driven like the FSD-1 and the Commodore 1541, the new FSD-2 features better reliability. This enhanced reliability is reflected in the 1year warranty, not just 3 months offered by Commodore. The well-constructed FSD-2 has an external power supply, which virtually eliminates the possibility of overheating. It's about one-half the size of the Commodore drive, with a slim-line design and metal chassis. With an improved operating system, you'll find it's somewhat faster and quieter than the 1541. The FSD-2 even has a device number select switch. **Emerald** also has an excellent policy: Your SATISFACTION IS GUARANTEED.

Now and for a limited time, when you buy the FSD-2 from Emerald Component International, you may either have 10 FREE DISKETTES or take 30% OFF the Quickshot II Joystick. The Quickshot Il usually sells for \$19.95, but with the purchase of the FSD-2, you may have it for only \$13. Simply complete the Emerald coupon on page 3 and send it with your order. Add \$20 for shipping and handling. You may call 1-503-683-1154 to order with your credit card. But to get the savings, be sure to mention that you saw this offer in the Ahoy! Clipper. This offer expires August 15, 1987, so mail or phone in your order TODAY!

25% OFF OPERATION TERMINAL FROM DREAMRIDER

Because of our mistake in the March Clipper, we're continuing to feature a May offer on Dreamrider's Operation Terminal, the first modem game you can play without paying a service charge or accessing a mainframe. Dreamrider's Operation Terminal is a full-color, personto-person search game. With Operation Terminal, you'll enter a world of fast action and espionage as you search the mysterious Antimatter complex for top secret documents. All you need is to have a modem, buy Operation Terminal, and link up with a friend who also has a modem and the game. As an introduction to this innovative concept, Dreamrider is offering a generous 25% DIS-COUNT off the regular price of \$39.95, so you'll pay only \$29.95 for this groundbreaking software. Simply clip the Dreamrider coupon on page 3 of this Clipper and send it along with your payment. Add \$2.50 for shipping and handling. But don't wait to order, 'cause this offer unlinks on August 15, 1987.

SAVE ON THE PANASONIC 1080i FROM LYCO COMPUTER

One of the best values in printers today is certainly the Panasonic 1080i. With speeds of 120 and 24 characters per second in draft and near letter quality mode respectively, the Panasonic 1080i comes with friction or tractor feed and has a 2-year warranty. It's an excellent value at Lyco's regular discounted price of \$195. But for a limited time, when you buy the Panasonic 1080i with any applicable cable or interface from Lyco Computer, you may buy this terrific printer for only \$189.

In each issue of *Ahoy!*, you'll find two pages of great computer offerings from **Lyco Computer. Lyco** sells a wide variety of Commodore-compatible hardware and software at good prices. For more details on shipping and handling for the Panasonic 1080i and prices for applicable cables and interfaces, check out Lyco's ad in this month's issue of *Ahoy!* To order your Panasonic 1080i and cable or interface, just clip the Lyco coupon on page 3 of this *Clipper*. For more information on printers and interfaces, you may call them at 1-800-233-8760; in Pennsylvania, call 1-717-494-1030. They will accept phone orders on this offer, but you must mention your membership in the Club. This offer expires on August 15, 1987, so hurry and complete the Lyco coupon right away.

PAY FOR FOUR MONTHS, GET A FREE MODEM FROM GUANTUMLINK...

QuantumLink is one of the better subscriber services for features like online games, live conferences, software reviews, and user group support. Their advertisement in this month's issue of Ahoy! will tell you how you may receive a FREE QUANTUMLINK MEMBER-SHIP KIT when you subscribe to Ahoy! (Since you're probably already a subscriber, you may take advantage of this offer by extending your subscription.) For Ahoy! Access Club members, QuantumLink is making an additional offer: Get FREE QuantumLink software, plus a FREE 300-baud, auto-dial modem by paying for four months of QuantumLink Basic Service (\$9.95/month) at \$39.80. You may order by clipping the QuantumLink coupon on page 3 of this Clipper, or by calling them at 1-800-392-8200 and asking for Department 25. This offer expires August 31, 1987, so mail or phone your order TODAY!

DISK NOTCHER OFFER HELD OVER BY AICP...

Disk notchers are very handy gadgets. A disk notcher allows you to use the other side of your single-sided doubledensity disks by merely adding a notch in the right place. So effectively, you double your disk storage capacity.

This issue American International Computer Products (AICP) is holding over their FREE DISK NOTCHER offer. You'll get THE FREE DISK NOTCHER when you buy two boxes of AICP's 1st quality, single-sided, double density disks at the very reasonable price of \$7.95/box of 10 disks. (AICP also sells a wide variety of Commodore and Commodore-compatible hardware and software at prices worth looking at.) You will need to add \$3.50 for shipping and handling, and New York residents need to add appropriate sales tax. Simply clip the AICP coupon on page 3 of this Clipper and send it along with your payment. Or you may call AICP at (800) 634-AICP, or in New York State at (718) 351-1864, mention you saw this offer in the Ahoy! Access Clipper, and order with your credit card. (Credit card orders are subject to a 4% surcharge.) But don't wait. 'cause this offer expires August 15, 1987.

FREE DISK NOTCHER FROM AICP

Mail to: American International **Computer Products** Box 1758 Staten Island, NY 10314 For faster service, call (800) 634-AICP, or in New York, call (718) 351-1864.

YES, AICP, I want my FREE DISK NOTCHER. My order for two 10-packs of your 1st quality, single-sided, dou-ble-density disks is enclosed, as is my payment of \$19.30 (\$15.80 for the disks and \$3.50 for shipping and handling). New York residents: Please add appropriate sales tax.

SAVE 30% OR GET A FREE BOX OF DISKS FROM EMERALD COMPONENT INTERNATIONAL

Mail to: **Emerald Component International** P.O. Box 1441 Eugene, OR 97401

For faster service, call 1-503-683-1154.

YES, Emerald, I want to either SAVE 30% on the Quickshot II or have a FREE BOX OF DISKETTES. Enclosed is my order for the FSD-2 at \$159, plus \$20 for shipping and handling. I have indicated my choice of offer below. Thanks! □ I want to save 30% on the Quickshot II. Enclosed is my additional payment of \$13, a total of \$192.

□ I want my FREE BOX OF DISKETTES. Enclosed is my payment of \$179 for the FSD-2 including shipping and handling.

\$5 OFF KRACKER JAX PACKAGE FROM COMPUTER MART

Mail to: **Computer Mart** 2700 NE Andresen Road Vancouver, WA 98661

YES, Computer Mart, I want to SAVE \$5 on the Kracker Jax package of the book, Kracker Jax Revealed, and a Kracker Jax volume. My order is enclosed. My choices are:
Vol. 1
Vol. 2
Vol. 3
Vol. 4
Vol. 5.

Name on Credit Card

Credit Card #_____Exp. Date___

Signature_

FREE MODEM AND SOFTWARE FROM QUANTUMLINK

Mail to: QuantumLink Computer Services 8620 Westwood Center Drive Vienna, VA 22180 For faster service, call (1-800) 392-8200, Dept. 25.

YES, QuantumLink, I want my FREE MODEM AND SOFTWARE by paying now for four months of QuantumLink Basic Service (\$9.95/month). My payment of \$39.80 is enclosed. Thanks!

SAVE ON THE PANASONIC 1080i FROM LYCO COMPUTER

Mail to: Lyco Computer P.O. Box 5088 Jersey Shore, PA 17740

For faster service, call 1-800-233-8760. In PA, call 1-717-494-1030.

10% OFF WORLD CLASS LEADER BOARD FROM ACCESS SOFTWARE

Mail to: Access Software 2561 South 1560 West Woods Cross, UT 84087

For faster service, call (801) 298-8077. VISA and MasterCard accepted.

YES, Access Software, I want to SAVE 10% on your excellent pro golf simulator, World Class Leader Board. My payment of \$35.95, plus \$1 for shipping and hand-ling, is enclosed. Thanks!

FREE SOFTWARE FROM S & S

Mail to: S & S Wholesalers 226 Lincoln Road Miami Beach, FL 33139 For faster service, call 1-800-233-6345, or in Florida, call 1-305-538-1364.

YES, **S & S**, I want my FREE SOFTWARE. My order of \$10 or more is enclosed. ThanksI

Name on Credit Card_

Credit Card #_____Exp. Date____

Signature_

FREE GAME CARTRIDGE WITH \$100 PURCHASE FROM MONTGOMERY GRANT

Mail to: Montgomery Grant Penn Station Main Concourse New York, NY 10001

For faster service, call 1-800-345-7059, or in New York, call 1-212-594-7140.

YES, Montgomery Grant, I want to get my FREE GAME CARTRIDGE. Enclosed is my order for \$100 or more. I have checked your ad for the details about order-Thanks ing.

Name on Credit Card_

Credit Card #_____Exp. Date___

Signature_

25% OFF DREAMRIDER'S OPERATION TERMINAL

Mail to: Dreamrider 970 North Main St. Crete, IL 60417

YES, Dreamrider, I want to SAVE 25% on your innovative person-to-person modem game, Operation Terminal. My payment of \$29.95, plus \$2.50 for shipping and handling, is enclosed.

YES, Lyco, I want to buy the Panasonic 1080i Printer. My order for the printer and applicable cable or interface is enclosed.

Name on Credit Card____

Credit Card #_____Exp. Date___

Signature_

Cwww.commodore.c

Name	Name
Address	Address
City/State/Zip	City/State/Zip
This offer expires August 15, 1987.	This offer expires August 15, 1987.
Name	Name
Address	Address
City/State/Zip	City/State/Zip
This offer expires August 15, 1987.	This offer expires August 15, 1987.
Name	Name
Address	Address
City/State/Zip	City/State/Zip
This offer expires August 15, 1987.	This offer expires August 15, 1987.
Name	Name
Address	Address
City/State/Zip	City/State/Zip
Please allow 4 to 6 weeks for delivery.	Please allow 2 to 4 weeks for delivery.
This offer expires August 15, 1987.	This offer expires August 31, 1987.
Address City/State/Zip	pires August 15, 1987.



CONTENTS

DEPARTMENTS

A View from the Bridge of the July issue of Ahoy!	4
Scuttlebuttless is more in the case of the Amiga 500.	7
Tips Ahoy!home-grown routines that are anything but routine	. 49
Reviewsan overview and survey of C-64 graphic conversion.	64
Commodaresour readers meet the monthly challenge.	73
Program Listingsutilities and games in BASIC, hex, and ML.	81

FEATURES

32
4
4
7:
53

*Includes programs: LED Driver, LED.BAS, and Optical Oscillator (for the C-64 and C-128) **Includes program: Bit Map Tutorial (for the C-64)

PROGRAMS

Plink & Plonk for the C-64 by Walter E. Meyers	15
Wizard Tag II for the C-64 by Bob Blackmer	22
128 Scroller by Robert Bixby	24
Data Express for the C-64 by Buck Childress	28
Univaders for the C-64 by Robert Bixby	31
Data Creator for the C-64 and C-128 by Shawn K. Smith	58
Bug Repellents for the C-64 and C-128 by Buck Childress	82
Flankspeed for the C-64 by Gordon F. Wheat	83

Cover art by James Regan and Linda R. Richards; photos by Michael R. Davila and Morton Kevelson

President/Publisher Michael Schneider

> Editor David Allikas

Art Director JoAnn Case

Managing Editor Michael R. Davila

Senior Editors Tim Little Tim Moriarty

Production Director Laura Pallini Technical Editors David Barron

Bob Lloret Consulting Editors

Ben Bova Morton Kevelson Dale Rupert

Entertainment Editor Arnie Katz

Art Production Christopher Carter Victoria Green Stacy Weinberg

Bulletin Board SYSOP B.W. Behling

Circulation Director W. Charles Squires

Advertising Director Lynne Dominick

Director of Promotion Mark Kammerer

Controller Dan Tunick

Managing Director Richard Stevens

Advertising Representative JE Publishers' Representative 6855 Santa Monica Blvd., Suite 200 Los Angeles, CA 90038 (213) 467-2266 Boston (617) 437-7628 Dallas (214) 660-2253 New York (212) 724-7767 Chicago (312) 445-2489 Denver (303) 595-4331 San Francisco (415) 864-3252

ISSUE NO. 43

JULY 1987

Cwww.commodore.ca

Ahoy! (ISSN #8750-4383) is published monthly by Ion International Inc., 45 W. 34th St., Suite 407, New York, NY, 10001. Subscription rate: 12 issues for \$23.00, 24 issues for \$44.00 (Canada \$30.00 and \$55.00 respectively). Second class postage paid at New York, NY 10001 and additional mailing offices. © 1987 by Ion International Inc. All rights reserved. © under Universal International and Pan American Copyright conventions. Reproduction of editorial or pictorial content in any manner is prohibited. No responsibility can be accepted for unsolicited material. Postmaster, send address changes to Ahoy!, 45 W. 34th Street, Suite 407, New York, NY 10001. Direct all address changes or matters concerning your subscription to Ahoy!, PO. Box #341, Mt. Morris, IL 61054 (phone: 815-734-4151). All editorial inquiries and materials for review should be sent to Ahoy!, 45 W. 34th St., Suite 407, New York, NY 10001. IIEW FIROM TI-IE BIRIDG

efore we're accused of hyping all the good features of *Ahoy!* and glossing over the not-sogood, let it be said up front: we feel at least as bad as you do about the thinness of these summer issues. We don't have to tell you that ads bring in the money to pay for more editorial pages, and fewer companies advertise in the summer. Before long we'll be back up to size; until then, just read your favorite articles twice. You always miss something the first time through – at least, that's what our experience answering your programming questions has taught us!

We hope the July *Ahoy!* will make up for in quality what it lacks in quantity:

• While it doesn't happen as often as it used to, from time to time someone will still ask: "But what can you *do* with a computer?" Answer the question by demonstrating the hardware you'll build with this month's Rupert Report. Then explain to the infidel how we can make life easier by putting *Computers in Control!* (Turn to page 32.)

• The most revered authors in history...Cervantes, Milton, Stallone...have written sequels to their greatest works and fallen far short of their original success. But Bob Blackmer has broken the centuries-long schneid with *Wizard Tag II*! (Turn to page 22.)



Reader Service No. 104

• Once, people groused about incompatibility among different computer systems. Commodore silenced many of them by setting the semi-standard for home users. But the popularity of GEOS has intensified another long-standard problem: incompatibility among graphics packages. In this month's *Reviews* section, Morton Kevelson examines four commercial programs that enable the 64 owner to overcome this obstacle. (Turn to page 64.) Further insight can be gleaned from Morton's *C-64 Bit Map Graphics Tutorial*. (Turn to page 41.)

• We've seen computerizations of most of today's most popular board games. But Walter E. Meyers has reached back into the 19th century for *Plink & Plonk*. Ask your greatgreat-grandparents about The Man in the Moon, the once phenomenally popular contest on which P&P is based. (Turn to page 15.)

• Every time we think we've seen the best game that can possibly be compacted into a single *Ahoy!* page, one of our programmers proves us wrong. But as prepared as we were to have our thinking corrected once again, our mouths were still left agape by Robert Bixby's *Univaders!* (Turn to page 31.)

• And like all our best game programmers, Robert is happy to share the secrets of his success in these pages. An aid in emulating roulette and slot machines, *128 Scroller* will roll any number of lines on your 128's 40-column screen in four directions. (Turn to page 24.)

• The way Buck Childress keeps coming up with ways to make a 64 operate as efficiently as a 128, we expect him one day to submit a program to make the 64 flatten itself and turn white. (Come to think of it, could the second "C" in C-64C stand for...nah.) In the meantime, marvel at *Data Express*, which adds the 128's binary save feature to your 64. (Turn to page 28.)

• We're doubled over in pain just from reading about the martial arts programs profiled in *Enter, The Electronic Dragon,* this month's *Entertainment Software Section* feature. After play-testing the four new games for nearly a month, Arnie Katz and Bill Kunkel must be close to bedridden. (Turn to page 44.)

• Supplied in versions for the C-64 and C-128, Shawn K. Smith's *Data Creator* takes all the effort out of writing data statements for your programs.

Funny thing – after the above rundown, this issue doesn't seem so skinny at that. Still, here's to a fatter near future together. -David Allikas

COMAL ON JULY AHOY! DISK

The flip side of July's *Ahoy! Disk* is given over entirely to COMAL programs. Included are a Wheel of Fortune game, a Generic Database, and many other programs, including the all-important COMAL 0.14 language.

For information on ordering the July disk, see page 65.

🕻 www.commodore.ca

Ma

Take a Quiet Drive in the Fast Lane.

Introducing the New

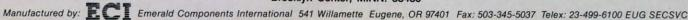
EXCELERATOR +

FSD-2 Excelerator+Plus Commodore Compatible Disk Drive

Faster, quieter and more reliable than the 1541 and 1541C. Breakthrough Direct Drive technology. Guaranteed 100% Compatibility. It even **enhances** GEOS! Full One-Year Warranty.

Distributed by:

First America Distributing, Inc. Palmer Lake Plaza Bldg. 6860 Shingle Creek Parkway Brooklyn Center, MINN. 55430



lifof he and his our me be al.

ost ed atce rn

an ur re re (1.) is

n

n lf

a

e

Reader Service No. 117



\$ SAVER SWITCH \$



\$49.95

Disk

Cleaner

\$8.95

RS232

A/B SWITCH

25 pins switched,

DB 25 connectors,

high quality push-

button switch.

Software Combination.

This is a classic

Note: We do not charge

your credit card until your

order is shipped. 99% of

all orders shipped within

programs are for archival

copies only. No returns or

RS232

Jumper

Reconfigure your

RS232 port. Fix

mismatched cables.

Box

24 hours. All copy

refunds except for

defective product. (Exchange only)

Connects two computers to one printer or disk drive, or share your drive and printer between two computers. Link two printers to one computer. Switch from one device to another. TILT & SWIVEL Three 6 pindin female sockets; can be used with most printer interfaces. **Power Command Center** \$29.95 Power control via lighted push-button switches EMI filtering Surge and Spike protection Tilts 12.5 degrees Swivels 360 degrees SUPER SAVER SWITCH: \$79.95 ONLY \$59.95 The ULTRAVOX Sound System ISEPIC This system adds an exciting new dimension to all of your sound producing software! 100% stereo sound from your Commodore 64. It even has a built-in amp to power The first memory snapshot copier, copies and unprotects many RAM resident Programs. Cartridge and

speakers directly • No soldening • Also works on VCR & TV WAS \$69.95 NOW \$39.95 100% External Hardware

RS232

Changer

Change your port

either way. Male/Male \$8.95

Gender

128 CABLE

Why buy another monitor for your 128? This cable will allow you to use your 1701/1702 monitor with your 128 in 80 column. Save Big Money

ONLY \$9.95

RS232 Port Minitester Diagnose RS232 communication problems. 7 LED Lights. \$19.95

CABLES & ACCESSORIES HARDWARE & SOFTWARE

DI-SECTOR (Latest Version)

Di-Sect all of the latest software, so much more than a copy program it has all the copiers you want, plus an incredible file copier, ML monitor, Sector editor, etc. Great manual and parameter copier (140 \$39.95

PRISM SUPERKIT 1541

Single & Dual Normal and Nibbler copiers, file copier, sector editor, GCR Editor, Super Nibbler, Disk surgeon, and Super Dos Fast Loader. This program is becoming the leader with over 425 parameters. \$29.95

SOFTWARE

ULTRABYTE (Latest Version)

Copies 99+% of protected software in 2 min, or less. Works with 1 or 2 1541's or 1571's or even with the MSD dual drive. 160 parameters for even hard to copy disks.

\$39.95

COPY II (64/128) (Latest Version)

Copies 99-% of all programs—automatically copies protected disks in only 2 minutes (single drive) or even as low as 1 minute with 2 drives. Max of only 4 disk swaps on a single drive. Works with 1 or 2 1541 or 1571 drives. Includes fast loader & I2 second formatteri "Also available is COPY III PLUS (Apple), PC (IBM), and MAC (MacIntosh) \$39.95

KRACKER JAX SHOTGUN

The newest Nibbler to hit the market. The Kracker Jax Team has done it. Copies almost all programs without parameters. Order either unloaded or loaded with 32 of the best parameters. 5

Unloaded	\$1	4	.95
Loaded	\$1	9	.95

MSD Dual Cannon

The ultimate MSD copier, it has a Fast copy Dual & Auto Nibbler, will not transfer errors (removes them). This unique File copier will manipulate your disk in only 1 pass. Unique Sector Editor, specifically for MSD,send entire sector to printer, assembled or disassembled. The list goes on (includes 32 parameters) even has onscreen GCR viewing as it copies A COL \$34.95

1.00	1000		
C 1	00	Cannon	
	20	Carinon	

Need we say more This is the only copier specifically designed for the C-128 in 128 model. It has everything, hull-featured, and action-packed • Single or dual 1541 or 1571 drives • Fast copier (data disk or Kracker Jack disks) • File copier (manipulate what you want) • 1581 Fast Copier (3 1/2 "drive) • 1581 File Copier (No one else has:it) • MFM Copier (Copies IBM & CBM) • Track & Sector Editor (works w/1541/1571/1581) • Error Scanner (Check everything) • Directory editor • 100 parameter • • a lot more! \$34.95

1571 Clone Machine

GCF & Nibble copier to get those nearly impossible disks. MFM copier to copy IBM disks. Includes a block Editor, auto boot Maker, single or 2 side copy, over 25 selections from Menu's. \$49.95

KRACKER JAX 🕱

Strip all protection from your copy. Each disk has between 80 - 100 of the latest parameters. And this is the only program of its kind to eliminate all protection from a protected disk. It's fast, too! Volumes 1-5 \$19.95 Each

SPECIAL

PARALLEL

A/B SWITCH

36 Pins switched,

female connectors,

gold contacts, high

quality push-button

PP&S's COPIER NEWSLETTER: The most up to date newsletter around. Find out what's going on in the world of copiers and copy protection. This is a monthly report on who's doing what and which program does what. Even interviews with the hero parameter writers.

ONLY \$11.95 per year with software purchase ONLY \$24.00 per year without software purchase

STAR-DOS 🗘 (Now Shipping)

STAR-DOS is a powerful disk drive & C-64 plug in enhancement system. It gives you the power and speed of more expensive computers at minimal cost. Your 1541 will become the Fastest Drive ever: 600-1.000% faster on ALL commands including Sequential, Random, Relative, User, and even the Save Command. Even the speed of various commands a Functions are improved such as New, Scratch, Validate, etc. Adds many features and functions with its own DOS-Wedge. Incredible battery of utilities are included at the touch of a button. • File Copier • Disk Copier • Mini Word Processor • Built-in ML Monitor • Built-in DiskEditor

Installation:

It only takes 5 minutes. Most of it is on cartridge and slides into the expansion port. You just have to insert one chip in the Disk Drive. No soldering, No wires to cut. Nothing to it. It's that easy. STAR-DOS is completely compatible with your entire software library. STAR-DOS is transparent, and can be disabled with a single command. \$69.95

RS232 BREAKOUT BOX No batteries required, uses power from RS232 signal. 2 color LED's. Reconfigure or solve RS232 problems. Comes with a DB25 Male and DB25 Female.

\$49.95



DIVER'S LOG • CLASSICAL MUSIC DISKS • FORMS FOR GEOS • CADPAK ENHANCED • PLUS/4 SOFTWARE • US GEOGRAPHY GAME • BIORHYTHMS • AMIGA DISK MAGAZINE • GAMES FROM SSI, EA, FREE SPIRIT, COSMI • PARTNER 64 • TELECOMMUNICATIONS NEWS • AMIGA 500

SCUTTLEBUT

AMIGA 500

vant, plus ver (140

oler, Disk

with the

drive) or or 2 1541

rogram

It has

has it) Scanne

d this is

ach

hero

Fastest

re. User

mproved

Wedge

ust have

SV.

5

Long rumored and finally unveiled at March's Hanover Fair in West Germany, the Amiga 500 performs exactly as an Amiga 1000 does, with the identical graphics, video, multitasking, and music capabilities. It differs from its predecessor mainly in design: the 500 incorporates the keyboard, CPU, and 3¹/₂" drive in one unit. Also in memory: the 500 comes with 512K RAM standard. Officially scheduled for release before the end of June, the 500 will list for \$649 without monitor. That pricing sets up a number of interesting questions.

\$649 is half the Amiga 1000's original list price of \$1295. Within months, you'll recall, Commodore had lowered the list to \$795. Before long retailers had discounted the machine further, to just above \$900 with monitor.

Commodore may not have to similarly slash the 500's list price. At \$649, which will translate into at least a hundred dollars less at the retail counter. the machine should be a much brisker seller than the 1000. On the other hand, many of the hard core home computerists, the hundreds of thousands of people who would wait in line in the rain to buy a 500 at \$649 (raise your hands), have already bought 1000's. If not enough of them remain without Amigas to get the 500 off to a quick start, and Commodore is inclined to slash the 500 proportionally to the 1000 -that is, by \$250, reducing it from \$649 to \$399-the machine's list price will easily undercut the current street price of a C-128 and 1571 drive.

Few users will opt for a C-128 system over a 500 unless the former's list price is substantially reduced—which of course it will be. How low can it go will determine how long the 128 and 64C continue to be manufactured. Why doesn't Commodore just bag its 8-bit



Amiga 500: half the 1000's original list price, double its built-in RAM. READER SERVICE NO. 103

machines now, when it's clear that Amiga is their future? There's more money to be made by selling a consumer a system that he'll eventually want to replace than by selling him the superior one in the first place. Commodore kept manufacturing VIC 20's long after any but the completely naive were taking them home, and there's no reason to doubt that they'll do the same with the 128 and 64C. Which is, of course, doing nothing more than following the laws of capitalism that made this country great and its credit card companies rich. But if you have a friend about to invest in his first computer, do advise him of the outstanding value scheduled to come available shortly after these words see print.

Commodore/Amiga, 215-431-9100 (see address list, page 13).

PLUS/4 ADDITIONS

We admire a company that shows a dead horse no mercy. In addition to the joystick cables mentioned in April's *Scuttlebutt*, R.M. Harris has made an

entire line of Plus/4 and C-16 products available to users, much of it imported from Europe.

Games for the Plus/4: Classic Bridge, Football Manager, Grand Master Chess, and Wimbledon, \$19.95 each.

Games for the Plus/4 and C-16 (specify choice): *Indoor Soccer* (\$13.95) and *World Series Baseball* (\$19.95).

And utilities for the Plus/4 only:

Turbo Plus Cartridge (\$39.95) speeds up BASIC load times and adds commands like Find, Change, Dump, Old, and Kill.


Music Master (\$29.95 tape/\$34.95 disk) turns the Plus/4 into a synthesizer and sequencer, with 10 preprogrammed rhythms and patterns.

Paint Box (\$24.95 tape), a hi-res drawing program, includes frame, box, fill, plot, and other commands.

Graphic Designer (\$21.95 tape/ \$24.95 disk) permits character design with editing features like Flip, Reverse, Turn, and Exchange, plus animation.

3 Plus 1 (\$17.95 tape) makes it possible to use the Plus/4's built-in soft-

CHIP CHECKER



TESTS and/or IDENTIFIES

- Over 600 Digital ICs
- 74/54 TTL + CMOS • 14/4 CMOS
- 14/4 CMO
- 8000 National and Signetics
- 12-24 Pin Chips (.3" + .6" widths)

Pressing a single key identifies/tests chips with ANY type of output in seconds. Inexpensive software updates will be offered as new chip tests are developed. The CHIP CHECKER is available for the Commodore C64 and C128 for only \$159.

DUNE SYSTEMS

2603 Willa Drive St. Joseph, MI 49085 (616) 983-2352 Reader Service No. 107 ware with a cassette player. R.M. Harris Company (see address list, page 13).

CAD AND MOUSE

Abacus has enhanced its *Cadpak* drawing and graphic design software for the C-64 and C-128 to support the 1351 mouse. If you purchased *Cadpak* after February 1, 1987, you're entitled to a free upgrade; earlier owners can upgrade for a nominal charge.

Abacus Software, 616-241-5510 (see address list, page 13).

FORM AID

Diskforms consists of five predrawn, customizable forms for use with GEOS, including delivery receipt, bank deposit form, inventory form, and a file that can be used to build custom forms from scratch. Like Diskart 1, 2, and 3 (see last month's Scuttlebutt) of GEOS-compatible graphics, the price is \$8.50.

Those Designers, 213-427-6742 (see address list, page 13).



The money-saving subscription rates for Ahoy! magazine and the Ahoy! program disk are now even lower!

If you subscribe to the *Ahoy! Disk Magazine* – magazine and disk packaged together – you'll receive the two at substantial savings over the individual subscription prices!

YEARLY SINGLE		SEPARATE	
ISSUE PRICE		SUBSCRIPTION	
(12 ISS)	UES)	PRICE (12	ISSUES)
Magazine:	\$ 35.40	Magazine:	\$ 23.00
Disk:	\$107.40	Disk:	\$ 79.95
TOTAL:	\$142.80	TOTAL:	\$102.95



Use the postpaid card bound between pages 66 and 67 of this magazine to subscribe. (Canadian and foreign prices are higher.)

The Ahoy! Disk Magazine is also available at Waldenbooks and B. Dalton's bookstores, as well as other fine software outlets.

CLASSICS ILLUMINATED

Strider's Computer Classics, a new music series from Free Spirit, includes commentary from classical musician Lorne Strider. Each disk contains about one hour of music and about 40 screens of commentary. The first three releases are Fifteen Bach Inventions, The Well Tempered Clavier, and Mozart Sonatas. Price is \$9.95 each, two for \$17.95, or three for \$24.95. Shipping is free.

Free Spirit Software, Inc., 312-352-7323 (see address list, page 13).

TELECOM NEWS

Abacus has established a permanent presence on QuantumLink, providing information on new products and upgrades, a Q & A Forum to answer commonly asked questions, and help with individual technical questions and product inquiries.

Abacus, 616-241-5510; QuantumLink, 703-448-8700 (see address list, page 13).

Computer Entertainer has set up a 24 hour, 7 day bulletin board. Modem owners can call 818-766-6442 (data 8-1-N) to read selected news stories and reviews from recent months, or download at 300, 1200, or 2400 baud.

Computer Entertainer, 818-761-1516 (see address list, page 13).

Aegis's Amiga Telecommunications program, *Diga!* (\$79.95), will incorporate their new Doubletalk file transfer capability. Doubletalk permits communication with the aid of high speed two-way packet file transfer, allowing two users to "talk" even while sending and receiving files. 512K is required.

Aegis Development Inc., 213-392-9972 (see address list, page 13).

GEOGRAPHY GAME

Second in Broderbund's mystery exploration series, *Where in the U.S.A. Is Carmen Sandiego?* (\$39.95) lets players of all ages enhance their knowledge of geography while they track members of Carmen's gang through the 50 states. The game includes 16 villains, 51 locations, animation, onscreen USA map, save feature, and 10 levels of difficulty. Thrown in are a 460 page Fodor's U.S.A. Travel Guide for researching clues, Carmen's Scrap Book, and a U.S.A. map.

Broderbund Software, Inc., 415-479-1700 (see address list, page 13).

C-www.commodore.ca

NEWS

Running the program underwater may bring on a nasty disk error, but used on dry land the 128 Computer Diver's Log serves as a diary of maritime memories. READER SERVICE NO. II3

ED a new

cludes

sician

about

creens

eleas-

e Well

Sona-

17.95,

free.

-352-

anent

iding

i up-

swer

help

s and

Link,

e 13).

up a

dem

8-1-

i re-

wn-

1516

ons

or-

sfer

)m-

eed

ing

ing

ed.

92-

ex-

Α.

ets

vl-

ck

he

il-

en

els

ge

e-



UNDERSEA 64

The *128 Computer Diver's Log* improves upon the previously released C-64 version mainly in terms of the 128's increased speed and disk access. The program lets frogpersons keep a scuba or skindiving log on their computer, recording a minimum of 132 dives on one disk. It's possible to search for dives by location name, review any part of the log by dive number, list dive locations, and print out any part of the log. Price of the C-128 version is \$37.95 postpaid (in CA add \$2.27); the 64 version, \$27.95 (in CA add \$1.62).

PC Fuel Co., 415-349-9702 (see address list, page 13).

GAME RELEASES

Phantasie III: The Wrath of Nikademus (\$39.95), promised to be the last C-64 confrontation with the Dark Lord of the same name and his army of vile beasts and creatures, boasts such advantages over earlier installments as a detailed method of handling wounds that determines location and extent of injuries, more strategy and combat options, enhanced graphics, and increased playing speed. Players can also reuse favorite characters from previous Phantasie games.

Strategic Simulations, Inc., 415-964-1353 (see address list, page 13).

From Electronic Arts:

World Tour Golf (\$34.95) includes such famed courses as Scotland's St. Andrews, Georgia's Augusta, and California's Pebble Beach. C-64 duffers can choose one of the 12 courses provided or build their own, placing hills, bunkers, trees, and water hazards and designing green slopes and background skyline. Up to four players can compete, or one player can take on three computer opponents, setting attributes like handicap, strength, club skills, and hook and slide tendencies for each. Split screen animated graphics give both overhead and golfer's-eye views of each hole.

A new version of *Ultima I* for the C-64 features improved graphics and animation and faster gameplay, including an arcade action sequence.

Written in story form, *The Destiny Knight Cluebook* (\$12.95) aids players of *The Bard's Tale II* by taking them through all 25 dungeon levels and providing hints for encounters with various puzzles.

Electronic Arts, 415-571-7171 (see address list, page 13).

Two for the 64 from Free Spirit:

Wheel & Deal (\$19.95) lets 2 to 6 players cut real estate deals, charge exorbitant rents, chisel landlords, take opponents to court, speculate in the stock market, and more—the idea being to amass a fortune while driving your opponents to bankruptcy.

The Weapon of Choice (\$29.95), a text adventure featuring explicit subject matter and text that are recommended for mature audiences only, posits the player as a young man of the plains seeking to build a reputation in a land not yet called America. Knowledge of Indian lore and legends, provided in the manual, assists the player in his quest.

Free Spirit Software, 312-352-7323 (see address list, page 13).

Two oldies for the C-64 imported from abroad by Eurosoft International,

WHAT DO THEY SAY?

"If languages interest you, this one is well worth a look ... You may find that it's just what you have been looking for." - Jim Butterfield, COMPUTE! magazine

"COMAL was just what I was looking for." - Colin Thompson, RUN magazine

"I don't have enough space to list all the good points!" -Noland Brown, Midnite Software Gazette

"I can recommend a better, faster, and cheaper programming language ... COMAL, the most user friendly language around." -Mark Brown, INFO magazine

"Combines some of the best features of languages like Logo, Modula, Pascal, and Ada in an easy to use format." -Ahoy magazine

"COMAL seems to be bringing back an interest in programming." - G Stafford

Find out for yourself. Just send us a 39 cent stamped self addressed envelope. We'll send you our 24 page COMAL information booklet.

COMAL is available for the C64, C128, CP/M, and IBM PC. Coming soon for Amiga, MacIntosh, and Apple II.

COMAL Users Group USA Ltd 6041 Monona Drive, Room 111 Madison, WI 53716 phone: (608) 222-4432

AHOY! 9

Cwww.commodore.c




Binders Don't be caught at

sea the next time you need valuable programming information from a back is-

sue of Ahoy! Our official binders turn a year's worth of Ahoy! into a textbook on Commodore computing! These qualityconstructed binders use metal rods to hold each magazine individually, allowing easy reference to any issue without removal. Sporting a navy blue casing with a gold Ahoy! logo imprinted on the spine, these binders will be the pride of your computer bookshelf.

To order, send \$12.45 (US funds) for each binder desired to: Ahov! Binders 45 West 34th Street-Suite 407 New York, NY 10001 (Outside Continental US add \$2.50 per binder. Allow 4 to 6 weeks for delivery.)



Split screen and instrument panel of Up Periscope! give you all vital information at a glance. All land masses and islands are properly located. READER SERVICE NO. 114

each \$24.95:

The Jump Jet flight/combat simulator stars the Sea Harrier VTOL (Vertical TakeOff and Landing) fighter. After taking off from an aircraft carrier, the pilot uses the onscreen instrument panel's radar and range finder to locate enemy aircraft, then destroys same with Sidewinder air-to-air missiles. Audible warning messages are sounded via the 64's voice and sound capabilities.

The six adventures that comprise Valhalla take place within the world of Norse mythology. Players interact with 36 animated characters in pursuit of lost treasure. Each character may either help or hinder your quest through 81 different locations.

Eurosoft International, 203-838-9890 (see address list, page 13).

Up Periscope! (\$29.95) puts the player in charge of a WWII fleet class submarine assigned to patrol the Atlantic and Pacific oceans. Any of 14 historical situations can be relived, or original adventures can be embarked upon. Potential targets for attack include enemy freighters, tankers, troop ships, destroyers, and battleships. Weapons range from Mark 10 to advanced but unproven Mark 18 torpedoes. Other destructive details include surface and attack radars, variable-power periscope, torpedo data computer, and detailed charts. For the 64.

ActionSoft, 217-398-8388 (see address list, page 13).

Actually a computer simulation, Def Con 5 (\$19.95) lets the player operate his C-64 as though it were linked to an SDI (Strategic Defense Initiative) system. He controls 16 orbiting visual

reconaissance satellites which provide 23 different geostationary and closeup maps of the earth's surface. Through a series of command and operator control functions, the player utilizes the system to defend against incoming enemy ballistic missiles.

Cosmi, 213-835-9687 (see address list, page 13).




Start with night patrols, then advance to daylight periscope-depth attacks.

BIORHYTHMS

Fun Biorhythms will print personalized biorhythm charts with a C-64 and compatible printer. By entering his birthdate and the current date, the user can generate physical, emotional, and intellectual cycles for the next 10 to 100 days. Price is \$9.95 postpaid. Free Spirit Software, Inc., 312-352-

7323 (see address list, page 13).





ent

rive

at

114

wide

seup

ough con-

s the

g en-

iress

nce

ks.

nal-

and

his

us-

nal,

10

id.

52-

C*www.commodore.c

BACK ISSUES	ISSUE #12-DEC. '84 \$4.00 Buyer's guide to printers! 1525 printer tutorial! Custom characters! User Guide to KMMM Pascal! Diving into BASIC! And ready to enter: Construc- tion Co.! Space Patrol! Cross Ref!	ISSUE #23-NOV. '85 \$4.00 Adventure gaming! ML sprite manipula- tion! BASIC for beginners! And ready to enter: Lightning Loader! Knight's Tour! Chopper Flight! Rhythmic Bits! Instant Bug Repellent! File Scout! Slither!	ISSUE #33-SEPT. '86\$4.00 Windows and viewports! Sound & mu- sic on the 64! COMAL! And ready to enter: The Last Ninja! Speech64! Mul- ti RAM! Dogcatcher! Trapped! Match- blocks! Variable Manager! Dual Dump
ISSUE #2-FEB. '84 \$10.00	ISSUE #13-JAN. '85 \$4.00	ISSUE #24-DEC. '85 \$4.00	ISSUE #34-OCT. '86 \$4.00
Illustrated tour of the 154!! Artificial	VIC/64 OS exposed! Sprites! 1541 de-	Speech synthesizer! The IBM Connec-	Build a digital oscilloscope! ML speed
intelligence! Synapse's Ihor Wolosen-	vice # disconnect switch! Ghostbusters!	tion! The year's 25 best entertainments!	techniques! And ready to enter: Vault o
ko interviewed! And ready to enter:	And ready to enter: Ultra Mail! Music	And ready to enter: Gypsy Starship! Di-	Terror! Quick Change! Penguins! Attack
Music Maker Part II! Screen Manip-	Tutor! Alice in Adventureland! Mid-	rectory Manipulator! Cloak! Gameloader!	Force! Disk Checkup! Dvorak Keyboard
ulation! Night Attack! Relative Files!	print! To the Top! Tape/Disk Transfer!	Jewel Quest! Lineout! Santa's Busy Day!	Mountaineer Mack! 128 Autoboot!
ISSUE #3-MAR. '84 \$10.00	ISSUE #14-FEB. '85 \$4.00	ISSUE #25-JAN. '86 \$4.00	ISSUE #35-NOV. '86 \$4.00
Anatomy of the 64! Printer interfac-	Printer interfacing! Multicolor sprites!	Build a speech synthesizer! Survey of	C-128 shadow registers! Data file hand
ing for VIC & 64! Educational soft-	Modems! Bulletin Boards! Theory of	sports games! And ready to enter: The	ling! PROMAL! Habitat! And ready
ware series begins! And ready to en-	game design! And ready to enter: Fu-	Martian Monsters! Streamer Font! Micro-	to enter: Teleporter! 128 RAM Check
ter: Address Book! Space Lanes! Ran-	turewar! Fontasia! VIC Eraser! Insur-	sim! The Haunted Castle! Knockout! In-	Discs of Daedalus! Guardian! Tenpins
dom Files on the 64! Dynamic Power!	ance Agent! Flankspeed! Telelink 64!	fraraid! Alarm Clock! Memory Check!	Syntax Patrol! Deluxe List! Long Line
ISSUE #5-MAY '84 \$4.00	ISSUE #15-MAR. '85 \$4.00	ISSUE #26-FEB. '86 \$4.00	ISSUE #36-DEC. '86 \$4.00
Future of Commodore! Inside BASIC	Making multiscreen gameboards! In-	Windows! Build an auto-exec cartridge!	File manipulation! C-128 shadow regis
storage! Memory management on the	side the Plus/4! Commodore DOS!	Align your 154! Survey of flight simulators!	ters! Football games! And ready to en
VIC & 64! Guide to spreadsheets! And	And ready to enter: Old Routine! Pro-	Structured programming! And ready to	ter: The Artist! Minotaur Maze! Mouse
ready to enter: Math Master! Air As-	grammable Functions! Automatic Line	enter: Arena! Head to Head! Crabfight!	in the House! Lazy Source Code! Rebels
sault! Biorhythms! VIC Calculator!	Nos.! Home Budget! Salmon Run!	Treasure Whee!! Character Dump!	and Lords! Speedway! The Editor!
ISSUE #6-JUNE '84 \$4.00	ISSUE #16-APR. '85 \$4.00	ISSUE #27-MAR. '86 \$4.00	ISSUE #37–JAN. '87 \$4.00
Game programming column begins!	Assembly language column begins!	Programming educational games! Memory	Basic magic! Best games of '86! DOS
Program generators! Rupert on input-	Programming the joystick! 1541 disk	dumpers! Choosing a copy program! Cus-	for beginners! And ready to enter: Vor
ting! Memory management continues!	drive alternatives! And ready to enter:	tom characters! And ready to enter: Ahoy!	tex! Hanger 14! BASIC Ahoy! Cata
And ready to enter: Post Time for the	Hop Around! Faster 64! Booter! Ele-	Term 128! Trivia Game Maker! Brickbus-	combs! Lixter! Dark Fortress! Perma
64 & VIC! Alpiner! Sound Concept!	check! BASIC Trace! Space Hunt!	ters! Easy Lister! Programmer's Aid!	Line! Starfighter! Bugout! Screens!
ISSUE #7-JULY '84 \$4.00	ISSUE #17-MAY '85 \$4.00	ISSUE #28-APR. '86 \$4.00	ISSUE #38-FEB '87 \$4.00
MSD dual disk drive! Database buyer's	Disk drive enhancements! Install a re-	Comet catching! Survey of action and	Hacking into machine language utilities
guide! Training your cursor! Screen	set switch! Assembler escapades! And	strategy games! Screen dumping! And	Amiga RAM expanders! And ready to
displays! File Sleuth! Users Groups!	ready to enter: Super Duper! Two-Col-	ready to enter: Chrono-Wedge! Mr. Mysto!	enter: Window Magic! Crunchman! Use
And ready to enter: Renumbering!	umn Directory! DSKDU! Raid! DOS	Air Rescue! Notemaker! Screen Window!	Conventions! The Adventurer! Mor
Checklist! Math Defender! Brisk!	Plus! Font Editor! Tile Time!	JCALC! Hidden Cavern! Swoop!	BASIC 128! Jailbreak! Turtle Rescue!
ISSUE #8-AUG. '84 \$4.00	ISSUE #18-JUNE '85 \$4.00	ISSUE #29-MAY '86 \$4.00	ISSUE #39-MAR. '87\$4.00
Choosing a word processor! Compu-	Music & graphics entry system! How	128 graphic bit map! Epyx strategy guide!	Basic esthetics! Survey of video digitiz
tational wizardry! Creating your own	modems work! Inside the 6510! And	128 commands! ML music programming!	ers! Multiplayer games! And ready to en
word games! Sound on the 64! And	ready to enter: Quad-print! Mapping	And ready to enter: Bigprint! Star Search!	ter: C-64 Compressor! Wizard Tag! Tur
ready to enter: Micro-Minder! Direc-	4.4! Towers of Hanoi! Speedy! Duck	Failsafe! English Darts! Ski Folly! Free	bopoke! Rescue 128! Lights Out! Pinbal
tory Assistance! The Terrible Twins!	Shoot! The 6510 Simulator!	RAM Check! Alchemist's Apprentice!	Arcade! Stow Away! Caverns of Geehon
ISSUE #9-SEPT. '84 \$4.00	ISSUE #19-JULY '85 \$4.00	ISSUE #30 – JUNE '86 \$4.00	ISSUE #40-APR. '87 \$4.00
Program your own text adventure!	PROM Programming! 3-part harmon-	Debugging dilemmas! Public domain soft-	Inside the Amiga 2000! Fractals! Basebal
Build a C-64 cassette interface! Vid-	ies on VIC/64! Speeding pixels! And	ware! Winning at Ultima! Computer Aided	games! COMAL, turtle graphics, and Logo
eo RAM! And ready to enter: Salvage	ready to enter: Auto-Append! Script	Design! And ready to enter: LazyBASIC!	And ready to enter: Infollow! Laps! Piemar
Diver! DOS! Sound Explorer! The	Analysis! Wizard of Im! Lucky Lot-	Got A Match? Star Strike! Queen's and	List Formatter! Scrambler! Extended Back
Castle of Darkness! Base Conversions!	tery! Brainframe! Etch! Printat!	Bishop's Tours! Shaker! Trackdown!	ground Mode! Planet Duel!
ISSUE #10-OCT. '84 \$4.00	ISSUE #20-AUG. '85 \$4.00	ISSUE #31-JULY '86 \$4.00	ISSUE #41—MAY '87 \$4.00
C-64 graphics programs! Bit-mapped	Inside the 128! Real-world simulations!	Inside the Amiga! Conditional branch-	Kernal power! 64 and Amiga graphics! Mi
graphics! Joystick programming! And	Sound effects! And ready to en-	ing! Chess programs! 128 and 64 DOS!	croworlds in COMAL! Brain games! Dar
ready to enter: VIC 40 Column Op-	ter: Windows! Formatter! Sound-a-	And ready to enter: Screen Sleuth! Es-	Fortress master maps! And ready to enter
erating System! BAM Read & Print!	Rama! Screen Dump! Selectachrome!	cape from Skull Castle! Head-on!	Moondog! Startup! Illusion Master! Wal
Emerald Elephant! Lawn Job!	Disintegrator! Fidgits! Gators N Snakes!	Nebergall Run! Wordcount! Crazy Joe!	Crawler! Graphic Wedge! Scavenger Hunt
ISSUE #11-NOV. '84 \$4.00	ISSUE #22-OCT. '85 \$4.00	ISSUE #32-AUG. '86 \$4.00	ISSUE #42 – JUNE '87 \$4.0
Music programs & keyboards for the	Create cartoon characters! Infinitesimal in-	Inside the Amiga, part II! Approaching	Megaflops and microseconds! Sci-fi brain
64! Graphics feature continues! And	trigue! Inside copy protection! And ready	infinity! C-64 war simulations! Pascal	games! C-64 to Amiga file transfer! An
ready to enter: PTE word processor!	to enter: Shotgun! Maestro! Solitaire!	for beginners! And ready to enter: Re-	ready to enter: D-Snap! Wraiths! Galacti
Block Editor! Alternate Character Set	Mystery at Mycroft Mews! Gravinauts!	versi! Highlight! Disk Cataloger! Me-	Cab Co.! Cave of the Ice Ape! ALT-Ke
for the 64! The Tunnel of Tomachon!	1541 Cleaning Utility! Shadey Dump!	teor Run! Trim! Step On It! Flap!	128! Power Squares! 128 Multi RAM!

Use coupon or facsimile. If or- dering more than three issues, list choices on separate sheet. If you have a modem and want more complete information on INTERNATIONAL INC.	Please Send Me The Following: Copies of issue number Copies of issue number NAME	Enclosed Please Find My Check or Money Order for \$ (Outside the USA please add \$1.00 for every copy)	
more complete information on any of the back issues listed,	45 West 34th Street Suite 407	ADDRESS	
call Ahoyf's Bulletin Board Ser- vice at 718-383-8909.	New York, NY 10001	CITYSTATE_	ZIP CODE
			Cwww.commodore.c

NEWS

AMIGA DISK MAG

\$4.00

& muady to

Mul-

Aatch-

Dump!

4.00

speed

ault of Attack

board!

4.00 hand-

ready

heck!

pins!

Lines!

4.00

regiso enlouse

ebels

4.00 DOS

Vor-

Cata-

rma

ns!

1.00

ities!

ly to

User

fore

ue!

.00

itiz-

en-

Tur-

ball onk!

.00

ball

ogo!

ack

.00

Mi

Dark

ter

Wal

unt

.00

And

ctic

neck or

t!


A disk-based "magazine" targeted at Amiga-owning families, The New Aladdin offers two to three disks full of articles, stories, movie reviews, games, and puzzles every other month. Most of the content is interactive in nature-readers can influence the outcome of stories, experiment with working screens of products reviewed, etc. Single copy newsstand price is \$19.95; a 6-issue subscription, \$79.95.

Disk Publications, 800-345-6467; in TX call collect 214-788-4441 (see address list, below).

JUNIOR PARTNER

A sign of the times: a product released first for the 128, then adapted for the 64. Like its forerunner (reviewed in the November '86 Ahoy!), Timeworks' Partner 64 cartridge (\$59.95) provides eight memory-resident accessories that operate concurrently with other C-64 programs: appointment calendar/date book, memo pad, phone list and auto dialer, name and address list, calculator, typewriter (direct mode printing), label maker and envelope addresser, and screen print.

Timeworks, 312-948-9200 (see address list, below).



New Aladdin: bimonthly Amiga disk. **READER SERVICE NO. 115**



Eight memory-resident desktop tools. **READER SERVICE NO. 116**

Companies Mentioned in

Scuttlebutt

Abacus Software P.O. Box 7219 Grand Rapids, MI 49510 Phone: 616-241-5510

ActionSoft 201 West Springfield Ave. Champaign, IL 61820 Phone: 217-398-8388

Aegis Development, Inc. 2115 Pico Blvd. Santa Monica, CA 90405 Phone: 213-392-9972

Broderbund Software, Inc. 17 Paul Drive San Rafael, CA 94903-2101 Phone: 415-479-1170

Commodore/Amiga 1200 Wilson Drive West Chester, PA 19380 Phone: 215-431-9100

Computer Entertainer 12115 Magnolia Blvd., #126 North Hollywood, CA 91607 Phone: 818-761-1516

Cosmi 415 North Figueroa Street Wilmington, CA 90744

Phone: 213-835-9687 **Disk Publications** 12200 Park Central Drive Dallas, TX 75251 Phone: 800-345-6467; in TX call collect 214-788-4441

Electronic Arts 1820 Gateway Drive San Mateo, CA 94404 Phone: 415-571-7171

Eurosoft International 114 East Avenue Norwalk, CT 06851 Phone: 203-838-9890

Free Spirit Software, Inc. 538 E. Edgewood LaGrange, IL 60525 Phone: 312-352-7323

PC Fuel Co. P.O. Box 3294 San Mateo, CA 94403-0294 Phone: 415-349-9702

OuantumLink 8620 Westwood Center Drive Vienna, VA 22180 Phone: 703-448-8700

R.M. Harris Company P.O. Box 12303 Fort Wayne, IN 46863

Strategic Simulations, Inc. 1046 N. Rengstorff Ave. Mountain View, CA 94043 Phone: 415-964-1353

Those Designers 3330 Lewis Avenue Signal Hill, CA 90897 Phone: 213-427-6742

Timeworks 444 Lake Cook Road Deerfield, IL 60015 Phone: 312-948-9200

HOW DOES IT RATE?

Overall Rating	Α
Ease of Use	Α
Documentation	Α
Reliability	Α
Error Handling	Α
Value for Money	Α
COMAL Starters	Kit rated by
The Book of Com	
Software	

Performance	10
Ease of Use	9
Reliability	9
Documentation	8
COMAL Starters	Kit rated by
The Best Vic/C6	
(10 is highest po.	

Overall rating: ***** Commodore 64 COMAL 2.0 cartridge rated by INFO magazine (5 stars is the highest possible rating)

Overall rating: * * * * Commodore 64 COMAL disk (COMAL Starters Kit) rated by INFO magazine

COMAL is a well designed programming language now available for Commodore:

C64 COMAL starters kit: \$30 C64 COMAL cartridge: \$139 C128 COMAL cartridge: \$185 C128 CP/M COMAL: \$50 IBM PC MS-DOS COMAL: \$50 (add \$4 shipping)

Demo disk for C64: \$5 Demo disk for MS-DOS: \$5

Under development for Amiga. MacIntosh, and Apple II.

COMAL Users Group USA Ltd 6041 Monona Drive, Room 111 Madison, WI 53716 phone: (608) 222-4432

AHOY! 13

EMERALD COMPONENTS INTERNATIONAL

DISK DRIVES



Reader Service No. 278

www.commodore.ca

PLINK & PLONK

For the C-64 By Walter E. Meyers

link & Plonk is a revival of an immensely popular nineteenth-century board game called "The Man in the Moon." It's a strategy contest for two players, using a joystick in Port 2. The objective, as in checkers, is to win the game by eliminating your opponent's counters.

THE GAME

ľΕ

42

VE

69

40

re dealer.

DAVIL

In the first part of the game, the Placement Segment, each player places twelve counters, one at a time, in any of the empty boxes on the board. When the program prompts you, use the joystick to move the colored square to the box where you want your piece to be, then press the fire button. Your counter will appear in the box, and it's your opponent's turn.

When all the counters have been placed, the Capture Segment begins.

The rules of *Plink & Plonk* are simple: a counter may be moved one square in any direction – horizontally, vertically, or diagonally. At the beginning of the game, only the center box will be vacant. The first player's only possible move, therefore, will be to move a counter into that spot. The movement routine is almost the same as in the Placement Segment. First, move the colored square onto the piece to be moved and press the fire button. A special 'move' piece will appear. Move to the box where you want to place your counter and hit the fire button again, and the piece will appear.

Unlike checkers, in which you capture an enemy piece by jumping over it, you capture in *Plink & Plonk* by outmaneuvering your opponent. One or two enemy counters lying in a straight line between two friendly counters are captured. The program will remove them from play. Your objective, therefore, is to "bracket" your opponent's counters by catching them between two of your own pieces.

THE PROGRAM

The lengthy data statements give the computer instructions for several routines. The first set, beginning at line 5000, supplies the frequencies for the musical accompaniment to the opening title. They'll be used several times, so they've been placed at the beginning of the data statements, available for use after a RESTORE command is given. The next set, lines 5100-5137, supplies the data for four sprites that are used in the game.

The program uses two machine language subroutines; the numbers that the program POKEs for these subroutines are contained in lines 5200-5218. The first of these transfers the character set in ROM into RAM so that it can be modified. The second (starting at 49188) is the subroutine that reads the joystick and moves the sprites.

Finally, the last set of data, lines 5300 to the end, supplies the numbers used to modify the character set.

The program switches screen memory from bank 0 to bank 3; the important lines here are 230 to 270. The com-



mand SYS 49152 copies the Commodore's built-in character set. The POKEs in line 230 and 240 tell the program where to find the character data and where screen memory has been moved. \Box

SEE PROGRAM LISTING ON PAGE 92



Reader Service No. 284

AHOY! 15

C-www.commodore.ca



Add \$10.00 for shipping, handling, and insurance. Illinois residents please add 6% % sales tax. Add \$20.00 for ALASKA, CANADA, HAWAII, PUERTO RICO & APO-FPO orders. All orders must be in U.S. Dollars. WE DO NOT EXPORT TO OTHER COUNTRIES EXCEPT CANADA & PUERTO RICO. Enclose cashier check, money order or personal check. Allow 14 days for delivery, 2 to 7 days for phone orders, 1 day express mail. Prices & Availability subject to change without notice. VISA — MASTER CARD — C.O.D. Call For C.O.D. Charges.

C+www.commodore.ca

A Division of PROTECTO We Love Our Customers

(312) 382-5244

For Atari • Commodore

Т

1

N

1

B

D

C

Te

•

s

Ad

6%

co

Orc day VIS





Look at all you get for only \$59900 Home & Business

This computer system is sold as a complete unit, NO SUBSTITUTIONS are allowed.

The complete system	List Price	Sale Price	makes lif
10 MHz Super Turbo XT Computer	\$129500	•49900	you can i
* 512K Memory	\$9995	No extra cost	personal storage,
* Single floppy disk drive	\$129%	No extra cost	finances,
* Parallel printer port	\$59 ⁹⁵	No extra cost	reports,
* Serial printer port	\$59°5	No extra cost	projectio
* Mouse/joystick port	\$59°5	No extra cost	With the thousand
* RGB color graphics port	\$9995	No extra cost	available
* Hercules compatible monochrome port	\$79%	No extra cost	the capal
MS DOS 3.2 & GW Basic	\$19900	*99 ⁰⁰	further.
12" Hi-Res 35 MHz Green Screen Monitor (TTL & EGA compatible)	\$24900	•9900	business center &
Monitor interface cable	\$2495	*19*5	
Big Blue Printer	\$19900	\$3995	Sc
RS 232 IBM to Big Blue cable	\$1995	1975	
2 rolls of heat transfer paper	\$1995	* 5 * 5	50
Word First • Word Processor	\$9900	*39*5	
Data First • Data Base	\$9900	*39*5	
Calc First • Spreadsheet	\$9900	*39*5	sa
Total price when bought separately	\$2893 ⁸⁵	*892*5	Comp
* Built-in the Super Turbo XT IBM® is the trademark of Inte	rnational Business Mac	hines Inc.	Exti
Shipping, Handling & Insurance Charges and Inf Add \$35.00 for shipping, handling and insurance. Illinois residen 61/5 % sales tax. Add \$70.00 for CANADA, PUERTO RICO, HAWAII APO-FPO. All orders must be in U.S. dollars. WE DO NOT EXPO COUNTRIES EXCEPT CANADA & PUERTO RICO. Enclose Cashier Order or Personal Check. Allow 14 days for delivery, 2 to 7 days for p	ALASKA and RT TO OTHER Check, Money		UTE
day express mail. Prices & Availability subject to change without not VISA - MASTERCARD - C.O.D. Please call for	ce. C.O.D. charges.	A Division of	PROTECT

95

50

tc.

44

re

ers

This IBM® XT compatible is perfect for your home and/or business uses. It fe easier in more ways than imagine. Use the system for l letters, form letters, address listing valuables, figuring , school reports, business calculations, business ons...the list can go on and on. e addition of some of the ds of software programs e for IBM® you can increase bilities of your system even A terrific home improvement, enhancer, entertainment educational aid!



(312) 382-5050 For Apple • IBM etc. (312) 382-5244 For Atari • Commodore A Division of PROTECTO We Love Our Customers

Reader Service No. 300



Cwww.commodore.ca





Shipping, Handling & Insurance Charges Add \$ 3.00 for shipping, handling, and insurance. Illinois residents please add 6% % sales tax. Add \$ 6.00 for ALASKA, CANADA, HAWAII, PUERTO RICO & APO-FPO orders. All orders must be in U.S. Dollars. WE DO NOT EXPORT TO OTHER COUNTRIES EXCEPT CANADA & PUERTO RICO. Enclose cashier check, money order or personal check. Allow 14 days for delivery, 2 to 7 days for phone orders, 1 day express mail. Prices & Availability subject to change without notice. VISA - MASTER CARD - C.O.D. Call For C.O.D. Charges.



For Apple • IBM etc. (312) 382-5244 For Atari • Commodore

Un Or

VIS

Reader Service No. 300

C-www.commodore.ca

Monitor Sa

SALE S

14" RGB & COMPOSITE COLOR MONITOR

Three monitors in one! Allows the use of C-128 and C64 computer modes -composite and 80 column RGB mode. Must be used to get 80 Columns in color with 80 column computers. Specially designed for use with the C128's special composite video output; plus green screen only option switch.

SALE \$23700*



List \$399

Super High Resolution



12" 35MHz GREEN MONITOR

This new 80 column, 1000 lines at center, high resolution display monitor is precision engineered to give you the best high resolution screen possible. The 35 MHz Bandwidth allows use with IBM® and Apple® computers. The composite screen is non-glare which makes it easier to read by reducing eve strain. Monitors come in green color screens. Fantastic for business! Specify TTL or Composite. (Add \$10.00 shipping and handling.)

attentententerte int.

Great for IBM®, Apple®, Laser®, Atari® & Commodore® Computers

13" COLOR DISPLAY MONITOR

This all-purpose 13" color display monitor accepts an NTSC composite signal and will work with a wide assortment of today's personal and professional computers. It generates crisp, easy-to-read alphanumeric or graphic display through the use of a slotted mask, black matrix quick start picture tube. This versatile monitor also has a built in audio amplifier and speaker with volume control, a 1000 character display capacity, and an all plastic cabinet for portability and easy cleaning.

7995



List \$229

Premium Quality



TV TUNER CHANGES MONITOR INTO TV

Increase the value of your monitor by turning it into a television when you are not computing! Elegant TV Tuner with dual UHF/VHF selector switches goes between your computer and monitor. Includes easy front panel programmable selection buttons, rabbit ear antenna for VHF viewing, adapters for outdoor antenna or cable, fine tuning adjustment and more. 75 ohm terminal with 300-75 ohm adapter. Add \$3.00 shipping and handling. Add additional \$3.00 for APO/FPO orders.

Fantastic Value

50

44

ers

SALE S



* Monitor Composite Cable \$9.95 * RGB 80 Column Cable \$19.95 (Please specify computer type)

List \$329

15 Day Free Trial • 90 Day Immediate Replacement Policy • BEST PRICES • BEST SERVICE IN U.S.A. • ONE DAY EXPRESS MAIL • FREE CATALOGS •

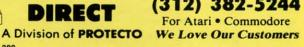
Shipping, Handling & Insurance Charges

Add \$14.50 (unless otherwise noted) for shipping, handling and insurance. Illinois residents please add 6 ½ % tax. Monitors can only be shipped to points served by United Parcel Service within the 48 mainland states. Enclose Cashier Check, Money Order or Personal Check. Allow 14 days for delivery, 2 to 7 days for phone orders, day express mail. Prices & Availability subject to change without notice. No VISA-MASTERCARD-C.O.D. Monitors APO-FPO. CALL FOR C.O.D. CHARGES



To Order Call (312) 382-5050 **COMPUTER** For Apple • IBM etc. (312) 382-5244 For Atari • Commodore

Reader Service No. 300



WIZARD TAG II

For the C-64

By Bob Blackmer

izard Tag II is a sequel to *Wizard Tag* (March '87). This is the first time I have written a sequel to one of my games. It should not be taken as an indication that I've run out of ideas. This program is in response to a challenge from a reader who finished 17 levels of *Wizard Tag*, adding that he could have done so with one arm tied behind his back. The sequel is true to the original in game-

play except that it is much bigger, with more dangers, and you must complete your mission against a clock.

You must gather eight keys from the castle before tagging the wizard. The vines continue to impede, but they are no longer killers, merely thrashing you about and flinging you to the ground floor. A sequel should also contain new dangers for the player. Three floors of the castle are inhabited by snakes. When you run into one of these serpents, they will trip you up and drag you across the castle floor, robbing you of precious time. There are twelve floors to the castle. You will start out on the ground floor with $2\frac{1}{2}$ minutes on the clock.

Looking at the map shown here, you can see the layout of the castle. Each floor marked with a 'K' will contain one key. The three floors marked with an 'S' will contain a snake that travels the length of the castle floor. Somewhere on the top floor will be the wizard. The shaded areas on floors four and eight show where the vines travel and in what direction. The keys on these two floors are in fixed positions. To be able to win the game, you must figure out how to get the key and avoid the vine.



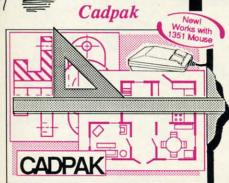
After gathering all the keys, get to the top floor and tag the wizard. Bonus time will be added to the clock, and the wizard will again show his musical prowess on guitar. The time added will decrease and the speed of the vines and snakes will increase as you complete a level. Complete the levels as fast as you can, building up your time when the snakes and vines are easy to elude. Be careful with the vine on the eighth floor. It's quite a fall from here and it takes valuable time to get back up.

If any reader wins this game (you'll know when you do), write me care of *Ahoy!* with the winning message exactly as it appears, along with level completed and time left on the clock. The reader with the best time will play test my next game, which I'll write with one arm tied behind my back, and receive a prize to be announced.

Wizard Tag II is written in machine language and must be entered using Flankspeed (see page 83). After typing in and saving Wizard Tag II, reset the computer and LOAD "WIZARD TAG II",8,1. Then SYS 49152 to start. SEE PROGRAM LISTING ON PAGE 84

Ħ K S H K K Ħ K S K K K S Ε K


Hop to it. check out this Great Software



Design pictures and graphics quickly and precisely. Unlike other drawing programs, you can produce exact scaled output on your printer. Design in the units of your drawing problem (feet, miles, meters, etc.) and send hardcopy to most printers. Uses either the keyboard, lightpen or 1351 mouse. Two separate work screens-transfer artwork from one screen to the other. Place text in four sizes anywhere in the picture-three extra fonts included: Old English, 3-D and Tech. "Try Again" allows you to undo mistakes. Draw solid or dashed lines, circles, ellipses at any angle, rays and boxes. Design fill patterns, fonts and objects. Cadpak is the full-featured design and graphics package for your computer. for C-64 \$39.95 for C-128 \$59.95

COBOL

COBOL is the most widely used commercial programming language today. COBOL is a language that is common to many computers. Most computers equipped with a COBOL system can process any COBOL program with only minor revisions. Now you can learn the COBOL language using your Commodore. COBOL is easy to learn because of its English-like syntax. COBOL is designed with ease of use in mind



COBOL source. Then the compiler checks your program's syntax and immediately converts it into an executable form. Includes sample programs and exercises to make learning COBOL even easier for the novice or experienced programmer.

for C-64 \$39.95 for C-128 \$39.95

Best Selle


Super Pascal

Your complete system for developing applications in Pascal. A complete implementation of standard Pascal (Jensen and Wirth). C-64 version has a high-speed DOS (3X) for quick and efficient use. The extensive editor (source included) contains added features: append, search and replace. Includes assembler for any of your machine code requirements. Used in hundreds of schools to teach programming and also used for serious development projects. But it can be used for more than just learning Pascal, use it for serious programming. With complete graphic library (source included) in machine language for super-fast execution. Want to learn Pascal or develop software using the best tool? Super Pascal is your first choice.



Learn the world's second most widely used language!


and SUPER BOOKS!



Anatomy of the C-64 Insider's guide to '64 internals. Graphics, sound, I/O, kernal, memory maps, and much more. Complete commented ROM listings. 300pp \$19.95




C-128 INTERNALS Important C-128 information. Covers graphic chips, MMU, VO, 80 column graphics and fully commented ROM listings, more. 500pp \$19.95



Anatomy of the 1541 Drive Best handbook on this drive, explains all. Filled with many examples programs, utilities. Fully commented 1541 ROM listings. 500pp \$19.95



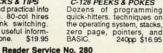
1571 INTERNALS Essential reference. Internal drive functions. Explains various disk and file formats. Fully-commented ROM Fully-commented listings. 450pp 450pp \$19.95



Tricks & Tips for the C-64 Collection of easy-to-use tech-niques: advanced graphics, improved data input, CP/M, enhanced BASIC, data hand-ling and more. 275pp \$19.95



C-128 TRICKS & TIPS C-128 THICKS & TH-S Fascinating and practical info on the C-128. 80-col hires graphics, bank switching. 300 pages of useful inform-ation for everyone. \$19.95





GEOS Inside and Out Detailed info on GEOS. Add your own applications to GEOS. Edit icons. Constant display clock. Single-step through memory. \$19.95

COVY ODDRE 128

PEEKS & POKES

C-128 PEEKS & POKES

0

Software

-0

0

Abacus



C-128 BASIC 7.0 Internals Get all the inside info on BASIC 7.0. This exhaustive handbook is complete with fully commented BASIC 7.0 ROM listings. \$24.95

Abacus Software

Call now for the name of your nearest dealer. Or order direct with your credit card by calling 616/241-5510, Add \$4.00 per order for S&H. Foreign add \$12.00 per item.

bacus

software also avail-for your free catalog. come-2000 nationwide. books and softwa Call or write for your inquires welcome-2 Call or w Call Dealers Other t e. abl

Commodore 54

< 709-101 • Fax 616/241-5021
Phone 616/241-5510</pre> P.O. Box 7219 Dept. H7 Grand Rapids, MI 49510 Telex

128 SCROLLER

Four-Way Text Screen Scroller for the C-128

By Robert Bixby

ny number of 40 column Commodore 128 screen lines can be scrolled in four directions with 128 Scroller. Using it, you can emulate slot machines and roulettes. I've written a simple game called *Fast Shuffle* to demonstrate its use.

To use *128 Scroller*, you must send two SYS commands from BASIC. The reason is that the 128 handles SYS commands in an idiosyncratic way. It places the first four parameters after the SYS in the Accumulator, the X and Y registers, and the Status Register, respectively. I needed to pass five parameters to the machine language program, and there was no simple way to do it. Furthermore, passing random values to the Status Register is a very good way to crash

NOT SATISFIED WITH YOUR COMPUTER?

Then you're not renting software from Wedgwood Rental! We have enough software to keep you busy trying out new programs until you find those you can get satisfaction out of. We have thousands of name brand, original titles – everything you've ever wanted to try but couldn't afford! CALL TODAY

for a complete list of programs

Call toll-free outside Texas: 1-800-433-2938 - Inside Texas call: 817-292-7396 WEDGWOOD RENTAL 5316 Woodway Drive Fort Worth, Texas 76133

Reader Service No. 102

4

the computer. The SYS commands are:

SYS4864,<top line of scroll area (0-23)>
,<bottom line of scroll area (1-24)>,<le
ft column of scroll area (0-38)>

SYS4882,<right column of scroll area (1-39)>,<direction of scroll (0=left, 1=rig ht, 2=up, 3=down)>

An alternate way to pass values to the program is to

POKE4867,<top line>:POKE4868,<bottom lin
e>:POKE4869,<left column>:POKE4870,<righ
t column>:POKE4871,<direction>:SYS4882

It is virtually impossible to crash the machine language routine. The routine simply reverts to preset defaults if illegal values are entered.

Directions for entry:

Enter *128 Scroller BASIC* as written, being very careful to include all symbols, spaces, and trailing commas. Every symbol is significant. When the program is entered, save a copy and then run it. It will create an object file called 128SCROLLER on disk. To use the machine language routine, enter BLOAD"128SCROLLER.

I have included a sample game, *Fast Shuffle*, which makes use of the scroller to shuffle 32 tiles. You will be given the choice of easy and hard levels of play. At the easy level, the object is to push and pull the rows and columns of tiles into numerical order in the shortest time with the fewest moves. You are given an extra row of null tiles, which makes the game very easy. At the hard level, the object is to get as many of the tiles in order as you can. I believe it is impossible to get them all in order at the hard level.

While you are deciding what level to choose, the program will continuously shuffle the tiles. When you choose the level of play a red hand will appear which points in the direction of movement. To change the direction of movement, press the asterisk key (*). To move the row or column of tiles, press the space bar. Use the cursor keys to move the red hand. Younger players may want to arrange the colored tiles in patterns. \Box

SEE PROGRAM LISTING ON PAGE 90

👎www.commodore.ca

SOFTWARE DISCOUNTERS S.D. of A. OF AMERICA • Free shipping on orders

For Orders Only - 1-800-225-7638 PA Orders - 1-800-223-7784 Customer Service 412-361-5291

over \$100 in continental USA No Surcharge for VISA/MasterCard Your card is not charged until we ship

ABACUS SOFTWARE Assembler Monitor \$25	
Assembler Monitor\$25	Spy vs. Sp
	BAUDVI
Assembler Monitor \$25 Basic \$25 Basic 128 \$39 Cad Pak \$25 Cad Pak \$25 Cad Pak 128 \$39 Chart Pak 128 \$25 Cobol \$25 Cobol \$25 Forth \$25 Forth \$25	Blazing P
Basic 128	Video Ve
Cad Pak 128 \$39	BERKELE
Chart Pak 128 \$25	Geos 128
Cobol. \$25	Geos 64 Geo-Cal
Cobol 128\$39	"Geos De
Forth \$25 Power Plan \$25 PPM \$25 PPM \$25 PPM 128 \$39	'Geo-De
Power Plan\$25	'Geo-File
PPM\$25	*Geos Fo
PPM 128	*Writer's
Speed Term 64 or 128 . \$25	*Geos 64
Super C \$39 Super C 128 \$39 Super Pascal \$39	progra
Super C 128	BRODER
Super Pascal 128\$39	Bank St.
ACCESS	Bank St. 1 Carmen S
Mach 128 (R)	USA
Mach 128 (R) \$33 Tenth Frame \$25 Triple Pack: BH1, BH2,	World
Triple Pack: BH1, BH2,	Karateka Print Sho
Raid Over Moscow . \$14	P.S. Com
World Class	P.S. Grap
Leader Board\$25	#1, #2,
ACCOLADE	P.S. Grap
Ace of Aces \$19 Comics \$19 Fight Night \$19 Hardball \$19 Killed Until Dead \$19	Holida
Comics	P.S. Pape
Fight Night \$19	Toy Shop
Hardball	CMS
Rilled Until Dead	CMS Acc
PSI-5 Trading \$19 ACTION SOFT	CMS Acc
Thunder Chopper \$19	CMS Inve
Up Periscope!\$19	DATA EA Breakthr
ACTIVISION	Breakthr
Aliens	Comman
Cross Country	Express R
Road Race \$9.88 Gamemaker \$25 Gamemaker Library Disks	Ikari War
Gamemaker	Karate Cl
Gamemaker Library Disks	Kung Fu
Sports	Tag Team DAVIDS
Science Fiction \$14	Algeblast
Hacker \$9.88 Hacker 2 \$23	Math Bla
Little Computer People \$9.88	Speed Re
Music Studio \$23	
Portal	Spell It
Music Studio \$23 Portal \$25 Shanghai \$19	ELECTRO
Tass Times	Software
Transformers	Archon . Archon 2
	Archon 2
ARTWORX	
ARTWORX Beach Blanket	Financial
ARTWORX Beach Blanket Volleyball	Financial
ARTWORX Beach Blanket Volleyball	Financial Heart of Mail Ord
ARTWORX Beach Blanket Volleyball	Financial Heart of Mail Ord Mind Min
ARTWORX Beach Blanket Volleyball	Financial Heart of Mail Ord Mind Min Movie M
ARTWORX Beach Blanket Volleyball	Financial Heart of Mail Ord Mind Min Movie M. M.U.L.E.
ARTWORX Beach Blanket Volleyball	Financial Heart of Mail Ord Mind Min Movie M. M.U.L.E.
ARTWORX Beach Blanket Volleyball	Financial Heart of Mail Ord Mind Min Movie M. M.U.L.E. Music Co One-on-C
ARTWORX Beach Blanket Volleyball	Financial Heart of Mail Ord Mind Min Movie M. M.U.L.E. Music Co One-on-C
ARTWORX Beach Blanket Volleyball	Financial Heart of Mail Ord Mind Min Movie M. M.U.L.E.
ARTWORX Beach Blanket Volleyball	Financial Heart of J Mail Ord Mind Min Movie M. M.U.L.E. Music Co One-on-C Pinball C Racing D Seven Cil Skyfox
ARTWORX Beach Blanket Volleyball	Financial Heart of J Mail Ord Mind Min Movie M. M.U.L.E. Music Co One-on-C Pinball C Racing D Seven Cit Skyfox Super Bo
ARTWORX Beach Blanket Volleyball \$9.88 Bridge 4.0 \$16 Equestrian Show Jumper \$9.88 Hole in One + 6 \$9.88 International Hockey \$16 Police Cadet \$9.88 Strip Poker \$21 Data Disk +1 Female \$14 Data Disk +2 Male \$14	Financial Heart of . Mail Ord Mind Min Movie M. M.U.L.E. Music Co One-on-C Pinball C Racing D Seven Cit Skyfox Super Bo Touchdo
ARTWORX Beach Blanket Volleyball \$9.88 Bridge 4.0 \$16 Equestrian Show Jumper \$9.88 Highland Games \$9.88 Hole in One + 6 \$9.88 International Hockey \$16 Police Cadet \$9.88 Strip Poker \$21 Data Disk +1 Female \$14 Data Disk +2 Male \$14 Thai Boxing \$9.88 AVALON HILL	Financial Heart of . Mail Ord Mind Min Movie M. M.U.LE. Music Co One-on-C Pinball C Racing D Seven Cit Skyfox Super Bo Touchdo Ultimate
ARTWORX Beach Blanket Volleyball \$9.88 Bridge 4.0 \$16 Equestrian Show Jumper \$9.88 Highland Games \$9.88 Hole in One + 6 \$9.88 International Hockey \$16 Police Cadet \$9.88 Strip Poker \$21 Data Disk +1 Female \$14 Data Disk +2 Male \$14 Thai Boxing \$9.88 AVALON HILL	Financial Heart of . Mail Ord Mind Min Movie M. Music Co One-on-C Pinball C Racing D Seven Cit Skyfox Super Bo Touchdo Ultimate ELECTRO
ARTWORX Beach Blanket Volleyball \$9.88 Bridge 4.0 \$16 Equestrian Show Jumper \$9.88 Highland Games \$9.88 Hole in One + 6 \$9.88 International Hockey \$16 Police Cadet \$9.88 Strip Poker \$21 Data Disk +1 Female \$14 Data Disk +2 Male \$14 Thai Boxing \$9.88 AVALON HILL	Financial Heart of . Mail Ord Mind Min Movie M. M.U.L.E. Music Co One-on-C Pinball C Racing D Seven Cit Skyfox Super Bo Touchdou Ultimate ELECTRO America'
ARTWORX Beach Blanket Volleyball \$9.88 Bridge 4.0 \$16 Equestrian Show Jumper \$9.88 Highland Games \$9.88 Hole in One + 6 \$9.88 International Hockey \$16 Police Cadet \$9.88 Strip Poker \$21 Data Disk +1 Female \$14 Data Disk +2 Male \$14 Thai Boxing \$9.88 AVALON HILL	Financial Heart of, Mail Ord Mind Mii Movie M, M.U.L.E. Music Co One-on-C Pinball C Racing D Seven Cit Skyfox Super Bo Touchdor Ultimate ELECTRO America ²
ARTWORX Beach Blanket Volleyball \$9.88 Bridge 4.0 \$16 Equestrian Show Jumper \$9.88 Highland Games \$9.88 Hole in One + 6 \$9.88 International Hockey \$16 Police Cadet \$9.88 Strip Poker \$21 Data Disk *1 Female \$14 Data Disk *2 Male \$14 Data Disk *3 Female \$14 Data Disk regression \$9.88 MVALON HILL Dr. Ruth \$19 Super Sunday \$21 Sta Stes Champs Disk \$14	Financial Heart of, Mail Ord Mind Mii Movie M, M.U.L.E. Music Co One-on-C Pinball C Racing D Seven Cit Skyfox Super Bo Touchdor Ultimate ELECTRO America ²
ARTWORX Beach Blanket Volleyball \$9.88 Bridge 4.0 \$16 Equestrian Show Jumper \$9.88 Highland Games \$9.88 Hole in One + 6 \$9.88 International Hockey \$16 Police Cadet \$9.88 Strip Poker \$21 Data Disk *1 Female \$14 Data Disk *2 Male \$14 Data Disk *3 Female \$14 Data Disk regression \$9.88 MVALON HILL Dr. Ruth \$19 Super Sunday \$21 Sta Stes Champs Disk \$14	Financial Heart of, Mail Ord Movie M. Movie M. Mulu C. Pinball C. Pinball C. Racing D. Seven Cill Skyfox . Super Bo. Touchdo: Ultimate ELECTRO America's Ta Bard's Ta
ARTWORX Beach Blanket Volleyball \$9.88 Bridge 4.0 \$16 Equestrian Show Jumper \$9.88 Highland Games \$9.88 Hole in One + 6 \$9.88 International Hockey \$16 Police Cadet \$9.88 Strip Poker \$21 Data Disk *1 Female \$14 Data Disk *2 Male \$14 Data Disk *3 Female \$14 Data Disk regresunday \$21 Data Disk Step Sunday \$21 Data Bisk Step Sunday \$19 Super Sunday \$21 Dr. Ruth \$19 Super Sunday \$21 AvALON HILL \$19 Super Sunday \$21 Avat NATGE \$14	Financial Heart of , Mail Ord Movie M. Movie M. Movie M. Mul.L.E. Music Co One-on-C Pinball C Racing D Seven Cit Skyfox . Super Bo Touchdo Ultimate ELECTRO America' Arctic Fo Bard's Ta Bard's Ta Destin
ARTWORX Beach Blanket Volleyball \$9.88 Bridge 4.0 \$16 Equestrian Show Jumper \$9.88 Highland Games \$9.88 Hole in One + 6 \$9.88 International Hockey \$16 Police Cadet \$9.88 Strip Poker \$21 Data Disk +1 Female \$14 Data Disk +2 Male \$14 Data Disk +2 Male \$14 Data Disk +3 Female \$14 Thai Boxing \$9.88 AVALON HILL Dr. Ruth \$19 Super Sunday \$21 SB\$ 1985 Team Disk \$14 Title Bout \$19 AVANTAGE	Financial Heart of, Mail Ord Mind Mi Movie M. Music Co One-on-C Pinball C Racing D Seven Cil Skyfox . Super Bo Touchdo Ultimate ELECTRO America' Arctic Fo Bard's Ta Bard's Ta Destin Battlefro
ARTWORX Beach Blanket Volleyball \$9.88 Bridge 4.0 \$16 Equestrian Show Jumper \$9.88 Highland Games \$9.88 Hole in One + 6 \$9.88 International Hockey \$16 Police Cadet \$9.88 Strip Poker \$21 Data Disk *1 Female \$14 Data Disk *2 Male \$14 Data Disk *3 Female \$14 Data Disk regression \$9.88 MVALON HILL Dr. Ruth \$19 Super Sunday \$21 Sta Stes Champs Disk \$14	Financial Heart of , Mail Ord Movie M. Movie M. Movie M. Mul.L.E. Music Co One-on-C Pinball C Racing D Seven Cit Skyfox . Super Bo Touchdo Ultimate ELECTRO America' Arctic Fo Bard's Ta Bard's Ta Destin

VICE 412-301
Spy vs. Spy 1 & 2 \$9.88
BAUDVILLE
Blazing Paddles
BERKELEY SOFTWORKS
Geos 128
*Geo-Calc \$33
*Geos Desk Pak 1 \$23 *Geo-Dex \$25
*Geo-File\$33
*Geos Font Pak\$19 *Writer's Workshop \$33
*Geos 64 add-on
programs only!
BRODERBUND Bank St. Writer \$33
Carmen Sandiego:
USA
Karateka\$19
Print Shop
P.S. Graphics Library
#1, #2, or #3\$16 Ea.
P.S. Graphics Library Holiday Edition \$16
Holiday Edition \$16 P.S. Paper Refill \$14
CMS
CMS Accounting \$119
CMS Acct. 128 \$119 CMS Inventory 128 \$49
DATA EAST
DATA EAST Breakthru
Commando
Ikari Warriors \$23
Karata Champ 614
Kung Fu Master
DAVIDSON
Algeblaster
Speed Reader II \$33
Spell It
ELECTRONIC ARTS
Software Classic Series:
Archon
Financial Cookbook . \$9.88
Heart of Africa \$9.88 Mail Order Monsters \$9.88
Mind Mirror \$9.88
Movie Maker \$9.88 M.U.L.E \$9.88
Music Const. Set \$9.88
One-on-One
Racing Dest Set \$9.88
Seven Cities Gold \$9.88 Skyfox
Super Boulder Dash . \$9.88
Touchdown Football . \$9.88 Ultimate Wizard \$9.88
ELECTRONIC ARTS
America's Cup Sailing . \$23
Arctic Fox \$23 Bard's Tale 1 \$26
Bard's Tale 2: The
Destiny Knight \$26 Battlefront \$26
Chessmaster 2000 \$26
Lords of Conquest\$23

Make Your Own	
Murder Party \$23	
Marble Madness	
Pegasus\$23	
Road to Moscow \$26	
Robot Rascals \$26	
Russia - The	
Great War \$26	
Scrabble	
Star Fleet 1	
EPYX	
Ballblazer \$9.88	
Barbie	
Barbie	
Create A Calendar \$19	
Destroyer\$23	
Fast Load (R)	
Gateway to Apshai \$6.88	
GI Joe	
Jet Combat Simulator .\$14	
Koronis Rift \$9.88	
Koronis Rift \$9.88 Movie Monster \$14 Multiplan 128 \$25	
Movie Monster	
Pitstop 2 \$9.88	
P.S. Graphics Scrapbook	
*1: Sports\$16	
*2: Off the Wall \$16	
*3: School\$16	
Rescue on Fractalus . \$9.88	
Street Sports: Baseball	
Basketball	
Sub Battle Simulator \$25	
Summer Games \$14	
Summer Games 2 \$23	
Super Cycle. \$14 Temple Apshai Trilogy \$14	
Temple Apshai Trilogy \$14	
The Eidolon \$9.88	
The Eidolon \$9.88 World Games \$23	
The Eidolon \$9.88 World Games \$23 World's Greatest	
The Eidolon \$9.88 World Games \$23 World's Greatest Baseball \$14	
The Eidolon \$9.88 World Games \$23 World's Greatest Baseball \$14 FIREBIRD	
The Eidolon \$9.88 World Games \$23 World's Greatest Baseball \$14 FIREBIRD Colossus Chess IV \$23	
The Eidolon	
The Eidolon 59.88 World Games \$23 World's Greatest Baseball \$14 FIREBIRD Colossus Chess IV \$23 Elite \$21 Elite \$21 Elite \$25 Starglider \$25	
The Eidolon 59.88 World Games 523 World's Greatest Baseball 514 FIREBIRD Colossus Chess IV 523 Elite 216 Min Sock 56 Starglider 525 Talking Teacher 525	
The Eidolon 59.88 World Games 523 World's Greatest Baseball 514 FIREBIRD Colossus Chess IV 523 Elite 216 Min Sock 56 Starglider 525 Talking Teacher 525	
The Eidolon 59.88 World Games 523 World's Greatest Baseball 514 FIREBIRD Colossus Chess IV 523 Elite 216 Min Sock 56 Starglider 525 Talking Teacher 525	
The Eidolon 59.88 World Cames 523 World's Greatest Baseball 514 FIREBIRO Colossus Chess IV 523 Elite 225 Elite Hint Book 56 Starglider 525 Talking Teacher 525 The Pawn 525 The Sentry 525	
The Eidolon 59.88 World Games 523 World's Greatest Baseball 514 FIREBIRD Colossus Chess IV 523 Elite — 521 Talking Teacher 525 Talking Teacher 525 The Pawn 525 The Pawn 525 The Pawn 525 Tracker 525 Tracker 525	
The Eidolon 59.88 World Games 523 World's Greatest Baseball 514 FIREBIRD Colossus Chess IV 523 Elite 4 Stargider 525 Talking Teacher 525 The Pawn 525 The Sentry 525 GAMESTAR 510	
The Eidolon 59.88 World Games 523 World's Greatest Baseball 514 FIREBIRD Colossus Chess IV 523 Elite 4 Stargider 525 Talking Teacher 525 The Pawn 525 The Sentry 525 GAMESTAR 510	
The Eidolon 59.88 World Games 523 World's Greatest Baseball 514 FIREBIRD Colossus Chess IV 523 Elite 4 Stargider 525 Talking Teacher 525 The Pawn 525 The Sentry 525 GAMESTAR 510	
The Eidolon \$9.88 World Games \$23 World's Greatest Baseball \$14 FIREBIRD Colossus Chess IV \$23 Elite dint Book \$6 Starglider \$25 Talking Teacher \$25 The Pawn \$25 The Pawn \$25 The Sentry \$25 Tracker \$25 GAMESTAR Champ. Baseball \$19 Champ. Baseball \$19 Star Rank Boxing \$19 Star Rank Boxing \$19	
The Eidolon \$9.88 World Games \$23 World's Greatest Baseball \$14 FIREBIRD Colossus Chess IV \$23 Elite = \$21 Elite Hint Book \$6 Starglider \$25 Talking Teacher \$25 The Pawn \$25 The Sentry \$25 Tracker \$25 The Sentry \$25 Tracker \$25 CAMESTAR Champ. Baseball \$19 Champ. Baseball \$19 Star Rank Boxing \$19	
The Eidolon \$9.88 World Games \$23 World's Greatest Baseball \$14 FIREBIRD Colossus Chess IV \$23 Elite = \$21 Elite Hint Book \$6 Starglider \$25 Talking Teacher \$25 The Pawn \$25 The Sentry \$25 Tracker \$25 The Sentry \$25 Tracker \$25 CAMESTAR Champ. Baseball \$19 Champ. Baseball \$19 Star Rank Boxing \$19	
The Eidolon 59.88 World Games 523 World's Greatest Baseball 514 FIREBIRD Colossus Chess IV 523 Elite — 521 Elite Hint Book 56 Starglider 525 Talking Teacher 525 The Pawn 525	
The Eidolon 59.88 World Games 523 World's Greatest Baseball 514 FIREBIRD Colossus Chess IV 523 Elite — 521 Elite Hint Book 56 Starglider 525 Talking Teacher 525 The Pawn 525	
The Eidolon 59.88 World Games 523 World's Greatest Baseball 514 FIREBIRD Colossus Chess IV 523 Elite — 521 Elite Hint Book 56 Starglider 525 Talking Teacher 525 The Pawn 525	
The Eidolon 59.88 World Games 523 World's Greatest Baseball 514 FIREBIRD Colossus Chess IV 523 Elite — 521 Elite Hint Book 56 Starglider 525 Talking Teacher 525 The Pawn 525	
The Eidolon	
The Eidolon 59.88 World Games 523 World's Greatest Baseball 514 FIREBIRD Colossus Chess IV 523 Elite — 521 Elite Hint Book 56 Starglider 525 Talking Teacher 525 The Pawn 525 The Pawn 525 The Pawn 525 Tracker 525 Tracker 525 CAMESTAR Champ. Baseball 519 Champ. Baseball 519 Star Rank Boxing 519 GFL Ch. Football 523 HES Microsoft Multiplan 514 Microsoft Multiplan 518 HI-TECH EXPRESSIONS Award Ware 56.88 Love Note Maker 59.88 Love Note Maker 59.88 Love Note Maker 59.88	
The Eidolon 59.88 World Games 523 World's Greatest Baseball 514 FIREBIRD Colossus Chess IV 523 Elite — 521 Elite Hint Book 56 Starglider 525 Talking Teacher 525 The Pawn 525 The Pawn 525 The Pawn 525 Tracker 525 Tracker 525 CAMESTAR Champ. Baseball 519 Champ. Baseball 519 Star Rank Boxing 519 GFL Ch. Football 523 HES Microsoft Multiplan 514 Microsoft Multiplan 518 HI-TECH EXPRESSIONS Award Ware 56.88 Love Note Maker 59.88 Love Note Maker 59.88 Love Note Maker 59.88	
The Eidolon	
The Eidolon \$9.88 World Games \$23 World's Greatest Baseball \$14 FIREBIRD Colossus Chess IV \$23 Elite — \$21 Elite Hint Book \$6 Starglider \$25 Talking Teacher \$25 Talking Teacher \$25 The Pawn \$25 The Pawn \$25 Tracker \$25 GAMESTAR Champ, Baseball \$19 Champ, Baseball \$19 Champ, Baseball \$19 Star Rank Boxing \$19 Star Rank Boxing \$19 Star Rank Boxing \$19 Star Rank Boxing \$19 HI-TECH EXPRESSIONS Award Ware \$6.88 Heart Ware \$6.88 Love Note Maker \$9.88 INFOCOM Bureaucracy 128 \$23 Enchanter \$18	
The Eidolon 59.88 World Cames 523 World's Greatest Baseball 514 FIREBIRD Colossus Chess IV 523 Elite Mint Book 56 Starglider 525 Talking Teacher 525 The Sentry 525 GAMESTAR 515 Champ. Baseball 519 GFL Champ. Baseball 519 GFL Ch. Football 523 On-Court Tennis 519 GFL Ch. Football 523 Microsoft Multiplan 514 Project Space Station 519 HI-TECH EXPRESSIONS Award Ware 56.88 Heart Ware 56.88 Party Ware 59.88 Party Ware 59.88 Party Ware 59.88 Party Ware 59.88 Party Ware 59.88 Party Ware 59.88 Party Ware 50.88 Party Ware	
The Eidolon \$9.88 World Games \$23 World's Greatest Baseball \$14 FIREBIRD Colossus Chess IV \$23 Elite dint Book \$6 Starglider \$25 Talking Teacher \$25 The Sentry \$25 The Sentry \$25 Tracker \$25 GAMESTAR Champ. Baseball \$19 Champ. Baseball \$19 Star Rank Boxing \$19 Star Rank Boxing \$19 Star Rank Boxing \$19 Star Rank Boxing \$19 HI-TECH EXPRESSIONS Award Ware \$9.88 Heart Ware \$9.88 Party Ware \$10 Bureaucracy 128 \$23 Enchanter \$16 Hitchhiker's Guide \$19 Hollywood Hijins \$23	
The Eidolon 59.88 World Games 523 World's Greatest Baseball 514 FIREBIRD Colossus Chess IV 523 Elite — 521 Elite Hint Book 56 Starglider 525 Talking Teacher 525 The Pawn 525 The Pawn 525 The Pawn 525 Tracker 525 Chemp. Baseball 519 Champ. Baseball 519 Star Rank Boxing 519 HI-TECH EXPRESSIONS Award Ware 56.88 Heart Ware 56.88 Heart Ware 56.88 InFOCOM Bureaucracy 128 523 Enchanter 516 Hitchhiker's Guide 519 Hollywood Hijinx 523	
The Eidolon 59.88 World Cames 523 World's Greatest Baseball 514 FIREBIRD Colossus Chess IV 523 Elite 4 Starglider 525 Talking Teacher 525 The Sentry 525 The Sentry 525 GAMESTAR 513 Champ. Baseball 519 GFL Ch. Football 523 On-Court Tennis 519 GFL Ch. Football 523 On-Court Tennis 519 GFL Ch. Football 523 HES Microsoft Multiplan 514 Project Space Station 519 HI-TECH EXPRESSIONS Award Ware 59.88 Heart Ware 59.88 Party Ware 59.88 Party Ware 59.88 Party Ware 519 Bureaucracy 128 523 Enchanter 519 Hollywood Hijinx 523 Leather Goddesses 523 Leather Goddesses 523	
The Eidolon \$9.88 World Games \$23 World's Greatest Baseball \$14 FIREBIRD Colossus Chess IV \$23 Elite — \$21 Elite Hint Book \$6 Starglider \$25 Talking Teacher \$25 The Sentry \$25 The Sentry \$25 The Sentry \$25 The Sentry \$25 GAMESTAR Champ. Baseball \$19 Champ. Baseball \$19 Champ. Baseball \$19 Star Rank Boxing \$19 Star Rank Box	
The Eidolon 59.88 World Cames 523 World's Greatest Baseball 514 FIREBIRD Colossus Chess IV 523 Elite 4 Starglider 525 Talking Teacher 525 The Sentry 525 The Sentry 525 GAMESTAR 513 Champ. Baseball 519 GFL Ch. Football 523 On-Court Tennis 519 GFL Ch. Football 523 On-Court Tennis 519 GFL Ch. Football 523 HES Microsoft Multiplan 514 Project Space Station 519 HI-TECH EXPRESSIONS Award Ware 59.88 Heart Ware 59.88 Party Ware 59.88 Party Ware 59.88 Party Ware 519 Bureaucracy 128 523 Enchanter 519 Hollywood Hijinx 523 Leather Goddesses 523 Leather Goddesses 523	

	KONAMI
3	Jailbreak
3	Yie Ar Kung Fu/
3	Rush 'N Attack \$19
5	Yie Ar Kung Fu 2 \$19
	Action Biker \$6.88
5	Action Biker \$6.88 Bounder \$6.88
3	Bounder \$6.88 Captain Zap \$6.88 Electra Glide \$6.88
5	Electra Glide \$6.88
	Infinity Machine (R) . \$9.88
8	Infinity Machine (R) \$9.88 5-A-Side Soccer \$6.88 Knight Games \$6.88
B	Last V-8 \$6.88 Magnum Joystick \$12 Master of Magic \$6.88
3	Magnum Joystick \$12
3	Master of Magic \$6.88 Ninja
ŝ	Ninja
8	Pro Golf \$6.88 Shogun \$6.88 Speed King \$6.88 The Slugger \$6.88 Versus Polyter \$6.88
4	Speed King \$6.88
8	The Slugger \$6.88
4 8	
4	Jackpot
4 5 8	MICROLEAGUE
B	Box Score Stats \$16
	General Manager \$19
5	1986 Team Data Disk \$14
5	MICROPROSE
8	Acrojet
	Conflict in Viet Nam \$25 E-15 Strike Fagle \$23
1	F-15 Strike Eagle \$23 Gunship \$23
1	Kennedy Approach \$16
٤.	Kennedy Approach \$16 Silent Service
3	Top Gunner
1	Silent Service
4	Defender of the Come tar
3	Fairlight \$19 Fist \$19 Indoor Sports \$19 Infiltrator \$19 Parallax \$19 Parallax \$19
	Fist \$19
1	Indoor Sports \$19
	Intiltrator
3	Parallax \$19 Perfect Score SAT \$44 Super Star
5	
5	Ice Hockey
5	The American Challenge
5	Sailing Simulation . \$19 Trail Blazer \$19
5	Trail Blazer
•	Uridium\$19
9	
3	Bob's Pro Term 128 \$47 Bob's Pro Term 128 \$47 CSM 1541 Align Kit \$29 C. P. Copy 2 \$23 Doodle \$25 Final Cartridge \$39 Font Master 2 \$33 Font Master 128 \$39 Gato \$16 GEOS Incide &
9	CSM 1541 Align Kit\$29
9	Doodle \$25
	Final Cartridge
4	Font Master 2 \$33
9	Font Master 128 \$39
	Gato\$16 GEOS-Inside &
8	
8	Out (Book)
8	(Book)\$15
8	Picasso's Revenge Light
	Fen w/Software\$39
3	Superbase 64 \$47
6	Superbase 128 \$59
3	Superscript 64\$33
	Superscript 128 \$47
3	Prcasso's Revenge Light Pen w/Software
3	Autoduel
3	Autoduel
-	

	11 10 K
Ogre	Maxi Golf
Ultima 4 \$39	Cartoon Kit
PERSONAL CHOICE	Rambo
I am the C128	Cartoon Kit
I am the C64\$19	Top Gun\$6.88 TIMEWORKS
Term Paper Writer 128 \$25	TIMEWORKS
PROFESSIONAL	Accts. Payable
Fleet Filer 64 & 128 \$25	Data Manager 2 \$25
Fleet System 2 \$39 Fleet System 3 128 \$43 Fleet System 4 128 \$49	Data Manager 128 \$43
Fleet System 4 128 \$49	Evelvn wood keader
RELEVANT	General Ledger 533
Billboard Maker \$25	General Ledger \$33 Inventory Mgmt \$33 Partner 64 (R) \$39 Partner 128 (R) \$43
Icon Factory \$25 Photo Finish \$19 <u>SCARBOROUGH</u> Build A Book \$16	Partner 128 (R) \$43
SCAPROPOLICH	Swiftcalc/Sideways(D) .\$25
Build A Book \$16	Swiftcalc/Sideways 128 \$43
	Sylvia Porter's Personal Fin. Planner 64 \$33
SHARE DATA Family Feud	Svivia Porter's Personal
Family Feud \$7.88	Fin. Planner 128 \$43
Jeopardy	Word Writer 3\$33
SIMON & SCHUSTER	Word Writer 128 \$43 UNICORN
SIMON & SCHUSTER	Animal Kingdom \$19
Chem. Lab	Decimal Dungeon \$19
Airplane Const 9.88	Fraction Action \$19
Star Trek: Promethean	Decimal Dungeon
Prophecy	Race Car Rithmetic \$19 Ten Little Robots \$19
SPRINGBOARD	LINISON WORLD
Certificate Maker \$32	UNISON WORLD Art Gallery 1.516 Art Gallery 2.516
	Art Gallery 2 \$16
Newsroom\$32	Print Master Plus \$23
N.R. Clip Art Vol. 1 \$19	VALUE TIME
N.R. Clip Art Vol. 2	Art Library 1 or 2 \$6.88 Calendars &
Print Shop Graphics	Stationery \$6.88
C.M. Library Vol. 1	Greeting Cards
551	Signs & Banners \$6.88
Battle Cruiser\$37	WEEKLY READER
Battle Group \$37	Stickybear Series: ABC's\$16
Battle of Antietam\$33	Math
Battle of Antietam	Numbers \$16
Phantasie 2	Opposites\$16
Phantasie 3 \$25	Reading \$16
Realms of Darkness Call	Shapes
Rings of Zilfin \$25 Roadwar 2000 \$25 Shard of Spring \$25	Typing
Shard of Spring \$25	WINDHAM CLASSICS
War Game	Alice in
Construction Set\$19	Wonderland \$6.88
War in S. Pacific \$37 Warship \$37	Wonderland \$6.88 Swiss Family Robinson \$6.88
Wizard's Crown\$25	Treasure Island \$6.88
SOFTSYNC	Wizard of Oz \$6.88
Desk Mgr. 64 & 128 \$25 Model Diet \$19	ACCESSORIES
Model Diet\$19	Anchor 6480 w/software
Personal Accountant \$23 Trio 128	1200 Baud Modem . \$129
Trio 128	Bonus SS, DD \$5.99 Bx Bonus DS, DD \$6.99 Bx
SUBLOGIC Baseball \$32	Compuserve Starter Kit
Flight Simulator 2	Compuserve Starter Kit (a \$25 usage Credit) . \$23
F.S. Scenery Disks Call	Disk Case (Holds 75) \$9
Football\$26	Disk Drive Cleaner
jet	Hot Shot Printer Int Call
	Messenger Modem \$33
Dragon World \$9.88	Wico Bat Handle\$17
Fahrenheit 451\$9.88	VETEC Super Crambin 512
Amazon \$9.88 Dragon World \$9.88 Fahrenheit 451 \$9.88 Perry Mason \$9.88 Rendezvous \$9.88	Messenger Modem. \$33 Wico Bat Handle \$17 Wico Boss \$12 XETEC Super Graphix \$59 XETEC Super Graphix Jr. \$39
THUNDER MOUNTAIN	
Cyrus Chess	* all programs on disk unless otherwise noted!

P.O. BOX 111327 – DEPT. AY – BLAWNOX, PA 15238

*Please Read The Following Ordering Terms & Conditions Carefully Before Placing Your Order: Orders with cashiers check or money order shipped immediately on in stock items. Personal & Company checks, allow 3 weeks clearance. No C.O.D.'s! Shipping: Continental U.S.A.— Orders under \$100 add \$3; free shipping on orders over \$100. AK, HI, FPO, APO—add \$5 on all orders. Canada & Puerto Rico—add \$10 on all orders. Sorry, no other International orders accepted! PA residents add 6% sales tax on the total amount of order including shipping charges! REASONS FOR CALLING CUSTOMER \$ERVICE - 412-361-5291 (1) Status of order or back order (2) If any merchandise purchased within 60 days from S.D. of A. is detective, please call for a return authorization number. Defective merchandise will be replaced with the same merchandise only. Other returns subject to a 15% restocking charge. After 60 days please refer to the manufacturers warranty included with the merchandise & return directly to the manufacturer. Customer service will not accept collect calls or calls on S.D. OF A.'s 800° order lines! Have you seen our on line catalog of 1000 software titles for Commodore, Atari, Apple, IBM and Aniga? It's on Compuserve's Electronic Mall— just type GO SDA and shopping for software will never be the same again! HOURS: Mon.-Fri. 9AM-5:30 PM, Sat. 10AM-4PM Eastern Time. Because this ad had to be written 2-3 mos. before it was published, prices & availability are subject to change! New titles are arriving daily! Please call for more information!

Reader Service No. 281

Lyco Computer

Marketing & Consultants

Since 1981

TO ORDER CALL TOLL FREE 1-800-233-8760

in PA (717) 494-1030 or send to Lyco Computer VISA P.O. Box 5088 Jersey Shore, PA 17740

CUSTOMER SERVICE

(717) 494-1670 Mon. - Fri. 9AM - 5PM

RISK FREE POLICY

In-stock items shipped within 24 hrs. of order. No deposit on C.O.D. orders. Free shipping on prepaid cash orders within the continental U.S. Volume discounts available PA residents add sales tax. APO, FPO and international orders add \$5.00 plus 3% for priority mail. Advertised prices show 4% discount for cash, add 4% for Master Card and VISA. Personal checks require 4 weeks clearance before shipping. We cannot guarantee compatibility. We only ship factory fresh merchandise. Ask about UPS Blue and red label shipping. All merchandise carried under manufacturer's warranty. Return restriction applicable. Return authorization required. All items subject to change without notice.





1802 Monitor . (90 DAY WARRANTY)

LYCO'S COMPUTER SPECIALS!



COMMODORE & AMIGA SOFTWARE

1-800-233-8760

Cwww.commodore.ca



Lyco Computer is one of the oldest and most established computer suppliers in America. Because we are dedicated to satisfying every customer, we have earned our reputation as the best in the business. And, our six years of experience in computer marketing is your assurance of knowledgeable service and quality merchandise.

SAVE o	ON THESE	PRI	NTERS!
SP-1000VC	STAR MICRONICS S209 S NX-10C \$209 S A NP-10 \$169 Y S NP-10 \$169 Y E NP-10 \$169 Y E ND-15 \$329 Y E ND-15 \$329 Y E ND-15 \$329 Y E NX-15 \$329 Y E NB24-5 \$529 Y E NB24-5 \$529 Y E NB24-5 \$529 Y H LX86 \$209 T H LX86 \$209 T H L0-800 \$549 H H FX-286e \$559 T H FX-366 \$3229 H H E Juki 6510 y/color \$435 H H FX-360 \$329 T H E SL400 <	PANASONIC 1080 \$195 1091 \$269 10921 \$335 1592 \$339 1595 \$3499 3131 \$2249 3131 \$2249 3131 \$2249 3151 \$379 1080 AP \$239 CITIZEN \$249 120-D \$179 MSP-10 \$285 MSP-20 \$325 MSP-21 \$305 321 P/S \$479 351 sheet feeder \$529 41E \$699 1380 \$229 1380 \$229 1380 \$229 1380 \$229 <	<image/> <image/> <image/> <section-header></section-header>
DRIVES INDUS GT (C64)MONITORS INDUS GT (C64)MONITORS INDUS Stop BLUE CHIP S.25 Drive 128 Drive 128 Drive Stop 120 Drive Stop 120 hc DSI 120 hc DSI DSI Stop 120 hc DSI Stop MessengerMONITORS ITAL TANATEX Stop DSI DSI DSI DSI DSI DSI DSI DSI DSI DSI DSI DSI DSI DSI DSI DSI DSI DSI DSI DSI DSI DSI DSI DSI DSI DSI DSI DSI DSI DSI DSI DSI DSI DSI DSI DSI DSI DSI DSI DSI DSI DSI DSI DSI DSI DSI DSI DSI DSI DSI DSI DSI DSI DSI DSI DSI DSI DSI DSI DSI DSI DSI DSI DSI DSI DSI DSI DSI DSI DSI DSI DSI DSI DSI DSI DSI DSI DSI DSI DSI DSI DSI DSI DSI DSI DSI DSI DSI DSI DSI DSI DSI DSI DSI DSI DSI DSI DSI DSI DSI DSI DSI DSI DSI DSI DSI DSI DSI DSI DSI DSI DSI DSI DSI DSI DSI DSI DSI DSI DSI DSI DSI DSI DSI DSI DSI DSI DSI DSI DSI DSI DSI DSI DSI DSI DSI DSI DSI DSI DSI DSI DSI DSI DSI DSI DSI DSI DSI DSI DSI DSI DSI DSI DSI DSI DSI DSI DSI DSI DSI DSI DSI DSI DSI DSI DSI DSI DSI DSI DSI DSI DSI DSI DSI DSI DSI DSI DSI DSI DSI DSI DSI DSI DSI DSI DSI DSI DSI DSI DSI DSI DSI DSI DSI DSI DSI DSI DSI DSI DSI DSI DSI DSI DSI DSI DSI DSI DSI DSI DSI DSI 			
C128 Computer \$249 18 1571 Drive \$229 C 1902 Monitor \$285 C 64C Computer \$175 C 1541C Drive \$185 10	/ARE 302 Monitor \$185 1700 RAM \$109 1750 RAM \$169 1351 Mouse \$39	Mon	HOURS - Thurs 9AM-8PM Fri 9AM-6PM at 10AM-6PM
Reader Service No. 298			

C-www.commodore.ca

DATA EXPRESS For the C-64 By Buck Childress

id Rip Van Winkle invade my soul or is Father Time enjoying the new patch of gray on my head? I could have sworn it was 1984 when I began loading that last data-bloated program.

I confess! I do my share of complaining over the slowness of the datasette and 1541 disk drive. But, when you take into consideration the low price and excellent quality of the C-64 and its goodies, an occasional delay really isn't too much to ask. However, there is something you can add to Ol' Reliable's arsenal that will definitely speed things up, as well as free up space on your disks and tapes.

Data Express adds the new binary save feature of the C-128 to your trusty C-64. Now you're able to save machine language and sprite data directly from memory, using either disk or tape drive. You can eliminate those huge BASIC loader programs—the ones that POKE a mountain of data into memory while you fall asleep. By eliminating the loaders, you end up with pure ML and/or sprite files. The new



Reader Service No. 288

files are a fraction of their original size. This means faster load times and a lot less storage space will be used on your disks and tapes. And, since you won't have to wait for a BASIC loader to POKE data into memory, you'll save even more time. I have a 14,500 byte ML program, in BASIC loader form, that shrank to 3200 bytes when I made a binary save. That's a big difference in time and space, especially with tape drive. I hardly have time for a good yawn before it's loaded and ready to go.

At the risk of putting my foot in my mouth, *Data Express* uses a BASIC loader to POKE its data into memory. However, it's relatively short and requires very little time to load. The loader lets you place *Data Express* wherever you want in memory. It currently loads into free RAM from 53000 to 53239. The variable S in line 40 sets the load address. If you want to relocate it (maybe you have another program in that area), just change S. Be sure you have enough room in your new area. If you want, you can make a binary save of *Data Express* once it's in memory. The binary file will load in no time. Here's how to use *Data Express*.

After you've saved a copy, run it. The loader POKEs the data into memory and checks for errors. Depending upon where in RAM you're loading *Data Express* (the default setting is 53000), you'll be given a corresponding SYS address. To activate *Data Express* (using the default setting), type SYS 53000, then press RETURN. If you relocate *Data Express*, remember to SYS to the new address. Another SYS to the starting address will deactivate it. The first SYS switches it on, the second SYS switches it off, etc.

Once activated, *Data Express* sits quietly in memory waiting for you to signal a binary save. It won't interfere with normal saving and loading. The syntax for making a binary save is:

S"DATA	EXPRESS", 8, 53000, 53239	(for	disk)
S"DATA	EXPRESS", 1, 53000, 53239	(for	tape)

Type S rather than SAVE. This tells *Data Express* you want to make a binary save. The filename can be up to 16 characters long. After the filename comes the device number – 8 for disk drive, 1 for tape drive. Now enter the starting address followed by the ending address of the area you want to save. Our example uses 53000 and 53239 respectively, but these can be any area you want. Be sure you use commas as shown. The example would save *Data Express* as a binary file. *Data Express* saves everything in whatever address range you specify.

Your new files are loaded by typing:

LOAD"DATA EXPRESS",8,1 (for disk)

LOAD"DATA EXPRESS",1,1 (for tape)

Don't forget to add the 1 at the end. After loading, type NEW, then press RETURN. This resets important pointers without harming your program.

Data Express adds a new dimension to Ol' Reliable. Use it today and keep Rip Van Winkle away. \Box

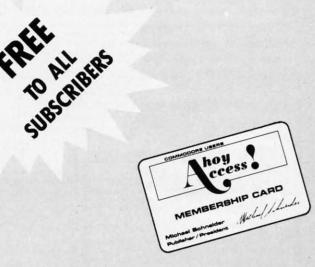
SEE PROGRAM LISTING ON PAGE 88

🕬www.commodore.ca

...Announcing

THE COMMODORE USERS

MORE PROGRAMS THAN EVER BEFORE!



An incredible offer from the publishers of Ahoy!...The Ahoy! Access Club. The Ahoy! Access Club offers members: discounts, rebates, coupons on products and services for your Commodore, a Commodore calendar of events, and much, much more! Members will also receive "The Clipper," an exclusive bi-monthly news bulletin. But the best thing about the Ahoy! Access Club is that it's FREE! to all Ahoy! subscribers. Subscribe today! and along with your first issue of Ahoy! you'll receive your official Ahoy! Access Club membership card...your ticket to super savings and bonuses you can only get from Ahoy! Don't miss out on this fantastic offer. The Ahoy! Access Club ... if you own a Commodore - this club is for you!

THE COMMODORE MAGAZINE THAT OFFERS YOU MORE

hoy Club



Think of the best disks in your library; the very best ones, the cream of the crop. Chances are, those are the same disks that you haven't been able to back up. Until now

BULL'S-EYE was created for only one reason: to back up the impossible. To archive the programs that are protected with the newest, toughest routines on the market.

We'd like to go into more detail, but we can't—these titles are so hot, we can't mention their names in this ad. But you know the ones we mean. Just think of the biggest names in software. Think of the most complex and effective protection schemes you've ever run up against. Now think of the very best archival software on the market today...

BULL'S-EYE-from Kracker Jax.

ONLY \$19.95

KRACKER JAX® A REVOLUTION IN

ARCHIVAL SOFTWARE!

Eracker Jax is the powerful parameter copy system that is taking the country by storm! What IS a parameter! It's a custom program that allows your 1541 or 1571 disk drive to strip all copy protection from your expensive software, leaving you with UNPROTECTED, TOTALLY BROKEN back-ups that can even be copied with a simple fast copier.

- Kracker Jax is the BEST program of its kind! Kracker Jax will back up titles that the nibblers CAN'T!
- ar Jax requires NO special knowledge to operate!
- · Kracker Jax strips protection in a matter of SECONDS
- Kracker Jax is priced RIGHT-just \$19.95 per Volume.
- Kracker Jax is UNPROTECTED—easy to back up!
 Kracker Jax updates are available QUARTERLY!
- VOLUME FIVE INCLUDES A POWERFUL NEW C64/C128 FAST COPIER!

ALL NEW VOLUME FIVE

VOL. 1-4 STILL AVAILABLE. **ONLY \$19.95 EACH!**

only \$14.95

NEW HACKER'S UTILITY KIT

Are you ready to take control of your software? Let us help! Our **Hacker's Utility Kit** contains the most impressive array of tools ever assembled in a single package! You get:

- package! You get: WHOLE DISK USAGE/ERROR/DENSITY SCANNER—get needed info fast! GCR EDITOR—view raw data the way your computer reads it! FAST DATA COPIER—won't write errors! 1 OR 2 DRIVE NIBBLER—state of the art! FILE TRACK AND SECTOR TRACER—find any sector link in a file fast! BYTE PATTERN FINDER—scan the disk for any pattern vou choose!
- pattern you choose! CUSTOM COPIER CREATOR-the only one of its kind
- RELOCATABLE M/L MONITORS-including drive
- FAST FORMATTER—programmable tracks or whole disk!
- · DISK FILE LOG-quickly find file start and end addresses

So how good is this package? Just remember that It's put out by **Eracker Jaz**, the people who live at the cutting edge of archival technology. *That's* how good it is!

ONLY \$19.95

KRACKER JAX® REVEALED! THE BOOK

At last—Kracker Jax takes you beyond the protection barrier. The secrets of un-protecting software are yours with Kracker Jax revealed!

We'll show you exactly how to defeat five different protection schemes encompassing scores of current programs. Our tutorial has twenty specific examples to lead you step by step, to a new level of knowledge. Here's what you get:

. Kracker Jax revealed. . A reset switch. . A utility disk. . 20 parameters on disk.

ONLY \$23.50 COMPLETE! Please allow two weeks for delivery

THE SHOTGUN

Those of you who have used our **Eracker Jax** parameters know just how good they are. Can you imagine the kind of nibbler we could put out? Well, you don't have to imagine it because it's HERE! **THE SHOTGUN**, our new premium nibbler utility, is available two ways:

• THE SHOTGUN by itself-offered to you at the unheard of introductory price of

THE LOADED SHOTGUN—Packaged WITH 32 of the most popular Kracker Jax parameters ever created—only \$19.95! Whichever version you order, you'll find THE SHOTGUN to be loyal to the Eracker Jax tradition of more quality for less money.

THE C-128 CANNON

Here's the package you C-128 owners have been waiting for! The C-128 CANNON gives you more power than you ever hoped for! Just look at some of these capabilities:

• NIBBLER-Works with single or dual 1571/1541

FAST COPIER-Great for data disks or use with FILE COPIER-Makes file maintenance and ma-

1581 FAST COPIER—For use with the new high

speed 3.5" drive: 1581 FILE COPIER-For high speed file manipu-

MFM COPIER-Copies unprotected IBM and CP/M

disks T/S EDITOR-Works with 1541, 1571, and the new

ERROR SCANNER-Complete with on-screen

DENSITY SCANNER-Check for altered densities

track by track! DIRECTORY EDITOR—Alter & organize your disk

directories! RRACKER JAX-You also get 100 of our most popular parameters!

You've seen nibblers alone that sold for thirty-five or forty dollars. And the 100 **Kracker Jax** parameters are a twenty dollar value. Yet the ENTIRE **C-128 CANNON** utility package sells for just \$34.95. Never before has this much power and control been integrated into a single, affordable product. If you own a C-128, you deserve the **C-128 CANNON**

C-128 owners, this is the package of your dreams—only \$34.95

NEW^E THE GRAPHIC LABEL WIZARD

No, we don't have the *first* graphic label utility on the market—but we have the *best* one! Without doubt, the Wizard is the hottest graphic label program around! Check out some of these features:

Wizard is the nottest graphic label program around: Check out some or these reatures: • Use Print Shop, Print Master, or your own custom graphics! • Print a graphic & up to 8 lines of text on a standard label! • Uses pop-up menus/includes extra graphics/saves labels onto disk! • Works with both Epson & Commodore compatible dot-matrix printers! • Will print different text styles & sizes on appropriate printers! • Hi-res preview of up to 4 different graphics on screen at one time! • Machine language programming for ultra-fast speed and flexibility! • Special CATALOG feature lets you print titled display sheets of your Print Shop, Printmaster, and custom graphics—with up to 28 high-res graphics per page!

And these are just *some* of the things that the **Graphics Label Wisard** can do! So the next time your custom labels need a special touch, just summon up a little magic—from the Wizard.

ONLY \$24.95

THE MSD DUAL CANNON

MSD owners aren't left out in the cold anymore! The all new MSD DUAL CANNON gives you state of the art control over your advanced equipment! You get: • A NIBBLER—for backing up your protected programs! • A FILE COPIER—for easy file maintenance and manipulation! • A SECTOR EDITOR—developed just for the MSD dual drive! • FAST COPIER—that WON'T transfer errors—perfect for use with data disk or **Xracker Jax** parameters! • AUTO MODE—drive can copy without computer connected! • SPECIAL BONUS—you get 32 free **Xracker Jax** parameters!

Start getting the full performance that your MSD drives are capable of delivering. You already know you own the finest drives available—so why settle for anything less than the best utilities made for them?

Get the most out of your special equipment-only \$34.95!

SUPER CAT

If you had the time and skill to create your own custom disk catalog system, the paramount system of your wildest dreams, it probably STILL wouldn't have all the features of **SUPER CAT!** For example: • Catalog up to 640 disk directories—1280 with 2 drives! • Index & alphabetize over 5000 titles—10000 with 2 drives! • Unique ID's are NOT necessary!/A printer is NOT required! • Find ANY title in 10 seconds—sort 1000 titles in 8 seconds! • Automatic entry with Selection, Edit, and Cross Ref. options!

SUPER CAT has literally too many features to fit in here. From the easy, menu driven work screens to the comprehensive output options, SUPER CAT is the most powerful and complete disk catalog system available today!

The ultimate software library index system-only \$24.99

CONTACT US ABOUT "ON-LINE HELP!"



BASIC PROGRAMMERS

Need more info? Call or write for our free catalog Program submissions wanted! Good Commissions-National Marketing

CHECKS, MONEY ORDERS OR VISA/MASTERCARD Mail your order to: Computer Mart, Dept. 2700 NE Andresen Road/Vancouver, WA 98661 Phone orders welcome: 206-695-1393 Same day shipping/No C.O.D. orders outside U.S.




PLEASE NOTE: Free shipping & handling on all orders . C.O.D. add \$3.00 to total order . All orders must be paid in U.S. funds

DEALERS—WE HAVE THE SUPPORT YOU'RE LOOKING FOR!

Reader Service No. 283

🕬www.commodore.ca

THEY'VE DONE IT AGAIN !



The programmers who created Snapshot 64, the hottest "memory capture" utility on the market, have done it again! Introducing SUPER SNAPSHOT, the ultimate cartridge for the C64/C128.

SUPER SNAPSHOT combines several different functions into one revolutionary new cartridge. First and foremost, SUPER SNAPSHOT is a stateof-the-art memory capture device. This means that you can load a program into your computer's RAM and, at the touch of a button, capture an exact image of your computer's memory. That image can then be saved to disk, allowing you to make working, UNPROTECTED backups of your software!

And that's just the beginning-here're some of the highlights of this incredible cartridge:

- SUPER SNAPSHOT works on the C64 or the C128 in the 64 mode!
- Will copy 99.9% of all memory resident software on the market today!
- SUPER SNAPSHOT files will run without the cartridge being plugged in!
- No experience required thanks to our window driven user menus!
- · Allows you to combine several different programs onto a single disk!
- 24K on board—easily expandable to 40K with plug in EPROM's!
- Our TurboDOS is the most compatible fast loader we've ever tested!

 The special built in DOS wedge commands will support devices 8, 9, 10 and 11.

- Our ROM-based machine language monitor will NOT corrupt memory!
- Unique RESUME feature lets you flip in and out of running programs!
- Hi-res screen dump works with 1525, 1526, & compatibles like Epson & Gemini!
- SUPER SNAPSHOT also works with all aftermarket disk drives tested to date, such as the MSD, FSD, Enhancer, and more.

• Special Bonus: 40 FREE customed designed Kracker Jax parameters complete with fast copier.

Why buy a separate cartridge for each major function? A fast loader cartridge. A machine language monitor. A screen dump. DOS wedge commands. A memory capture utility. What would it cost for four or five cartridges, not to mention an expansion board to hold them all? Thanks to SUPER SNAPSHOT, you'll never have to find out! SPECIAL OFFER FOR SNAP-SHOT 64 OWNERS: Send us your working Snapshot 64 cartridge (with the original owner's manual AND the function key overlay card) in good, working condition with your order for a \$10.00 discount off the price of the new SUPER SNAPSHOT! This offer applies only to direct orders.

SUPER SNAPSHOT 64/ONLY \$49.95



Need more info? Call or write for our free catalog	
DEALERS—Don't miss out on this one—CALL!	

CHECKS, MONEY ORDERS OR VISA/MASTERCARD. Mail your order to: Computer Mart 2700 NE Andresen Road/Vancouver, WA 98661 Phone orders welcome: 206-695-1393 Same day shipping



PLEASE NOTE: Free shipping & handling on all orders. • COD orders must add \$3.00 to total order. WA residents must add 7.3% sales tax. Sorry, no COD orders accepted from outside the U.S. • All orders must be paid in U.S. funds. • Overseas orders please add \$5.00 per unit. Canadians may order from: Marshview Software, P.O. Box 1212, Sackville, N.B. E0A 3C0

Reader Service No. 296

UNIVADERS For the C-64

By Robert Bixby

he time is the near future. The place is a lonely outpost on Charon, the sole moon of Pluto. Invaders appear on the screen shortly before midnight. You have barely enough time to load the missile launcher before they begin landing. They come in waves that won't quit. The entire incident lasts only about 100 seconds, but it seems like 100 years.



The good news and bad news: when you destroy a Univader craft, you earn 10 points (registered in the counter at the lower left of the screen), but when a Univader lands, you lose 10 points. The concussion bombs they drop can only destroy your gun if they make a direct hit, but you only get four guns.

When all your guns are gone, the game is over (the guns are counted down in the lower right corner).

Most agonizing of all is watching the timer. The seconds crawl down from 100.00 to 0.

PROGRAM ENTRY

First enter the UNIVADERS BASIC listing on page 96. I have made it as easy as possible to enter.

When the program is entered and saved to disk, run it. When UNIVADERS BASIC is done running, you will have a machine language file (UNIVADERS) on disk. This version will be much easier to use than a BASIC loader because it loads very quickly. You can make copies of it on other disks—just slip in a formatted disk anytime UNIVAD-ERS is in memory and save it like any BASIC program. □ SEE PROGRAM LISTING ON PAGE 96

AHOY! 31

Cwww.commodore.ca

CIDERT TREPOLICE

Computers in Control Manipulating the Real World

By Dale Rupert

omputers may be classified as either processing devices or control devices. Most of our applications (file manipulation, number crunching, and graphics) have been of a processing nature. Using the computer as a control device allows us to monitor and manipulate the world outside the computer.

In a previous article we used the computer to monitor the external world. In *Analog to Digital Adventures (Rupert Report*, October 1986) we measured light intensity by using the analog-to-digital converter which is accessible through the joystick port. That article dealt with the computer as an input device.

This month we will use the computer primarily as an output device. We will use an output port of the computer to control the intensity of a light emitting diode (LED). To provide you with ideas for further exploration, we will experiment with sound and also build an optical oscillator.

Although our activities are primarily for fun and entertainment, the basic principles behind our work this month (Boolean algebra and bit manipulation) are relevant to all microcomputer controller applications. Controlling the brightness of an LED requires several of the techniques used in motor control and robotics.

BRING ON THE LED

To participate in the activities, you need a few electronics items. If you have an interest in electronics but don't know where to begin, this is the place. Here is a list of components we will use this month. (Representative Radio Shack part numbers are given in brackets. None of the parts are critical, and any source will do.)

LED-any type [276-041 or 276-1622]

Resistor-1000 ohms (1K), any power [271-023]

Connector-cassette port, 0.156 inch spacing, card edge socket, 12-pin [276-1551: see article for necessary modifications]

Connector-joystick port, 9-pin "D" submini, female [276-1538]

Photocell – cadmium sulphide (CdS) [276-116 or 276-1657] Miscellaneous: hookup wire, solder.

Optional: solderless breadboard [276-175], any type loud-

speaker or amplifier/ speaker [40-246]

Most of our work will involve only the first three items. I strongly recommend that if you plan to do any further experimentation in electronics that you get a solderless breadboard of any type (listed as optional above). They are great time savers for experimental work.

If you don't have a card-edge connector to fit the cassette port, you can do the following. Get the 44-pin connector (or equivalent) listed above. Use a hacksaw to cut it into two pieces. Cut it so one piece has the six pairs of pins needed for the cassette port. (Cut through the middle of pin 7).

You may cut a few more pins off of the longer piece of the connector so that you also have a twenty-four pin connector (twelve pairs) which fits the user port. Save that connector. We will discuss the user port in a future column.

Label the top and bottom of the cassette port connector. It doesn't matter which is which since opposite pairs of pins are connected inside the computer anyway. Solder a wire roughly a foot long to pin A or pin 1 (ground). Pins A and 1 (referred to as A-1) are on the left end of the connector when you look at its solder-tail side.

Solder another wire the same length to pin C or pin 3 (cassette motor output). You should push a thin piece of

plastic, metal, or cardboard into the slot between pins B-2 and C-3 of the connector. This keying mechanism will match the slot in the circuit card edge of the cassette port. It will prevent you from inserting the connector improperly. The labels "top" and "bottom" on the connector along with the pin numbers are also helpful.

BEDROOM

BATHROOM

KITCHEN

DRCOM

The wire from pin A-1 (ground) should go to the cathode of the LED. The cathode pin of the LED is usually next

ILLUSTRATION BY LINDA R. RICHARDS

GARDEN

LIVING ROOM

ROOMARY

AR

AHOY! 33

a his Reentwork 2000 Bi alm
iccit faltjichnoppedanesge/H23455789
abodefghijklanoporstuvaxyz8123456789
aledelfhijklmetige/stonesz8123456789
HECORFGHIJKLINCOOR/THYBKY28125456789
abcdefghijklwnoperstowwxyz8123456789

FORTS Scale Scale Control Thin Control Standard

Introducing BASIC 8

By Lou Wallace & David Darus



At last, you can unleash the graphics potential of your Commodore 128 to achieve performance which rivals that of 16-bit micros! Imagine your 128 (or 128-D) producing resolution of 640 x 200 in monochrome and 640 x 192 in 16 colors without any additional hardware. Sound impossible? Not with **Basic 8**, the new graphics language extension.

Basic 8 adds over 50 new graphics commands to standard C-128 Basic. Just select one of many graphics modes and draw 3-D lines, boxes, circles and a multitude of solid shapes with a single command. We've even added commands for windows, fonts, patterns and brushes.

To demonstrate the power and versatility of this new graphics language, we have created **Basic Paint**, a flexible icon-based drawing application. Written in **Basic 8**, **Basic Paint** supports an expanded Video RAM (64K), RAM Expanders, Joystick and the New 1351 Proportional Mouse.

Also included is an icon-based desk-top utility which provides quick and convenient access to each of your very own **Basic 8** creations.

All this graphics potential is yours at the special introductory price of \$39.95. The package includes **Basic 8**, **Basic Paint**, the desk-top utility, a 180-page manual and a run time module. (80-Column RGB Monitor Required)

Mail your order to:

Computer Mart, Dept. G • 2700 NE Andresen Road • Vancouver, WA 98661 Phone orders welcome: 206-695-1393

Same day shipping/No C.O.D. orders outside U.S. CHECKS, MONEY ORDERS OR VISA/MASTERCARD.

PLEASE NOTE: Free shipping & handling on all orders • C.O.D. add \$3.00 to total order • All orders must be paid in U.S. funds.





PROGRAMMING

gnc.

tware,

*Details inside package

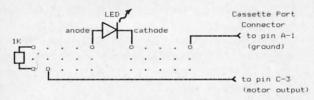
Reader Service No. 295

to a flattened edge on the plastic skirt of the LED. Sometimes the cathode is identified by being a different length than the other lead, called the anode. The cathode is usually the larger piece of metal inside the LED, if you can see through the sides of the LED.

Don't apply too much heat to the leads of the LED if you solder wires to it. Attach one lead of the 1K resistor to the anode of the LED. The other lead of the 1K resistor goes to the wire from pin C-3 of the connector (cassette motor output).

Figure 1 shows a possible arrangement of components using a solderless breadboard. Six groups of five tie-points are shown. The five tie-points in each horizontal group are interconnected but electrically isolated from all other groups. For example, the top lead of the 1K resistor is electrically joined to the anode of the LED. The bottom lead of the resistor is connected to pin C-3 of the connector. The cathode of the LED is connected to pin A-1 of the connector, just as described above.





When the cassette motor output is turned on, pin C-3 of the cassette port is at + 9 volts with respect to ground at pin A-1. There is roughly a 2 volt drop across an LED. The 1000 ohm resistor limits current through the LED to a reasonable amount:

(9 volts - 2 volts) / 1000 ohms = 0.007 amp

This is 7 milliamps (7 mA) which is well within the rated current of most LEDs. Too much current can burn out the LED. (Unlike an incandescent light, the LED doesn't glow because of a heated filament. However there is a thin wire from the cathode to the anode which will burn up if too much current goes through it for too long.)

ON WITH THE SHOW

Just a word of caution before we begin. None of the experiments we will do, if done as described, pose any danger to you or your computer. On the other hand, any time you connect things to the computer, there is a chance that something is misconnected, and certain combinations of misconnections can damage components within the computer. This is not to scare you, but just to urge you to take your time and double-check all connections before plugging anything in.

Since our circuitry is very uncomplicated, I would suggest that if things don't work as described, you should be more suspicious of your mis-typing the programs than of mis-wiring the hardware. With these simple circuits, typing errors are more likely than wiring errors.

The LED Driver program on page 88 provides a means

not only of turning the LED on and off, but of experimenting with the frequency and duty cycle of its operation.

The procedure to turn on the cassette motor output is somewhat complicated. The clues came from the book *Mapping the Commodore 128* by Ottis Cowper (COMPUTE! Books, 1986). The sequence involves clearing bit 4 of memory address 1 so that it appears that a button has been pressed on the cassette recorder (Datasette). A non-zero value must be put into the motor interlock at address 192 so that the normal timer interrupt IRQ routine does not turn the motor output off. To actually turn the motor output on, bit 5 of address 1 must be cleared to 0. To turn the motor output off, bit 5 of address 1 must be set to 1.

The only other difficulty is that bit 4 of address 1 is normally an input bit (coming from the record and play buttons on the Datasette). In order for the program to write to that bit to clear it, the corresponding bit in the Data Direction Register (DDR) at address 0 must be set to 1 so that bit 4 of address 1 will be an output.

Lines 40 through 60 take care of the preliminaries described in the previous two paragraphs. To understand this business of "setting" and "clearing" bits, we must pick up some background information.

The eight bits in the binary (base 2) representation of a byte are numbered left to right as 7 through 0. The most significant bit is the bit on the left. It has a place value of two to the seventh power (2 7) or 128. The least significant bit is the bit on the right. It has a place value of two to the zeroth (2 0) or 1. It is helpful to write the eight bits of a byte with a space between the 5th and 4th bits. Consequently the binary equivalent of the number 128 is %1000 000 where the "%" indicates that the value is in binary notation. Likewise %0000 0001 is the binary notation for the number 1.

When we say that a bit is "set" or "clear", we mean that it has a value of "1" or "0" respectively. In the value 128, bit 7 is set and all others are clear. Most bytes in memory are treated as single quantities. The individual bits within those quantities simply add up to make the resulting value.

On the other hand, each bit in the DDR byte at address 0 stands for something special. If a particular bit is set (to 1), that means the corresponding bit in the port at address 1 is an output bit. Conversely every clear bit in the DDR byte at address 0 corresponds to an input bit in the port at address 1.

What is a port? A port corresponds to physical pins on the microprocessor or its peripheral chips at which other physical devices (such as Datasette switches and motors) may be attached and monitored or controlled. The 8510 processor in the C-128 has seven Input/Output lines (P0 through P6) corresponding to bits 0 through 6 of address 1. The C-64 uses only bits 0 through 5.

On power up, bits 4 and 6 correspond to input lines and the others are output lines. The microprocessor changes the voltage levels of its output pins by writing to the port (POKE), and it determines the signal levels coming into the input pins by reading the port (PEEK). These input and output signal levels are either Set (high or logic 1) or Clear (low or logic 0).

AHOY! 35

BIT MANIPULATIONS

Generally we deal with bytes when using PEEK and POKE. How is it possible to set or clear a particular bit within a byte? We will use the Boolean operations AND, OR, and NOT. The basic rules are

1) To Set a bit, use an OR operation:

a) 0 OR 1 is 1; 1 OR 1 is 1; therefore, ORing any bit with 1 will SET that bit to 1;

b) 0 OR 0 is 0; 1 OR 0 is 1; therefore, ORing any bit with 0 leaves the bit unchanged.

2) To Clear a bit, use an AND operation:

a) 0 AND 0 is 0; 1 AND 0 is 0; therefore ANDing any bit with 0 will CLEAR that bit to 0;

b) 0 AND 1 is 0; 1 AND 1 is 1; therefore, ANDing any bit with 1 leaves the bit unchanged.

A quantity called a "bit-mask" or "mask" is used to specify which bits will be set or cleared. We must choose the mask so that only the bits to be changed are changed. The rules above also show how to choose mask bits so that the other bits in the byte are left unchanged.

Consider the mask needed to set only bit 4 of a byte. From rule 1a, bit 4 of the mask must be 1. So that the other bits of the byte are not affected, rule 1b tells us that the other bits of the mask must be 0. Consequently the mask to set bit 4 is %0001 0000. The decimal value of this mask is 2 44 or 16. To set bit 4 of byte B, we simply perform the operation B OR 16.

In BASIC, type B=130: PRINT B OR 16. The result is 146. Why? One way to see this is to write the binary representation of 130. This program will perform the conversion for any byte value from 0 to 255:

- ·10 INPUT "DECIMAL BYTE";D
- •20 FOR N=1 TO 8
- •30 B\$=STR\$(D AND 1) + B\$
- •40 D=D/2
- •50 NEXT N
- .60 PRINT "%":B\$

The binary value of 130 is %1000 0010 $(2 \ddagger 7 + 2 \ddagger 1)$. If we perform the bit-by-bit OR of this number with the mask %0001 0000, the only effect is that bit 4 of the original number becomes 1, giving a binary value of %1001 0010. This is $2 \ddagger 7 + 2 \ddagger 4 + 2 \ddagger 1$ or 146. Use the following program to convert binary strings (any length of 0's and 1's) into decimal to verify other results:

```
•10 INPUT "BINARY VALUE"; B$
```

```
•20 FOR N=1 TO LEN(B$)
```

```
•30 D=2*D + VAL(MID$(B$,N,1))
```

```
•40 NEXT N
```

```
•50 PRINT D
```

Now let's make a mask to clear bit 4 of a number. According to rule 2a above, bit 4 of the mask must be 0. By rule 2b, all other bits must be 1 so that only bit 4 will be changed. Therefore the mask to use is %1110 1111 which is 239 in decimal. To clear bit 4 of a quantity B, calculate B AND 239. For example, PRINT 146 AND 239 returns

36 AHOY!

the original value 130. Why? Because bit 4 of 146 is cleared when 146 is ANDed with 239. (This is the same as sub-tracting 16 from 146.)

The clear mask is somewhat more obvious if we use the NOT operation. NOT gives the 1's complement of a number. All of the 0's in the binary value become 1's and all 1's become 0's. We can represent the mask %1110 1111 as NOT %0001 0000. Now we can clear bit 4 of byte B with the operation B AND NOT 2 44.

This adds some symmetry to the entire process:

To Set bit B of value M, calculate M OR $2 \clubsuit B$. To Clear bit B of value M, calculate M AND NOT $2 \clubsuit B$.

The functions defined in lines 20 and 30 of *LED Driver* read the current value in memory location M, then set or clear bit B of that value. Lines 40 and 50 show how these functions are used. You must use the variable M to represent the memory address.

DUTY FACTOR AND FREQUENCY

LEDs are often multiplexed. That means they are repeatedly turned on and off. This operation is repeated rapidly enough so that, to the eye, the LED appears continuously lit. *LED Driver* lets you interactively change the frequency at which the LED is turned on and off. At low frequencies, the flickering of the LED is very obvious. At high frequencies, your brain fuses the on/off cycles into a continuous image of brightness. SMPBSSS

Zor Zor Zor File Cal Fro Q Pop Mul Tria

Batt Rob Rac

Ma Ma

Lea

Acr F15

Cor Gui Sile

> Ce Ne

The brightness of the LED is affected by the duty factor with which it is multiplexed. A 50 percent duty factor means that the LED is on for the same amount of time that it is off. A 10 percent duty factor means that the LED is on for only one-tenth of each on/off cycle. Consequently it is off for the other nine-tenths of the cycle.

When a fixed amount of current flows through the LED, the LED's brightness depends upon the duty factor. Higher duty factors give brighter output. Lower duty factors give less brightness.

The same ideas apply to motors. If we apply fixed value voltage pulses to an electric motor, its speed depends on how "wide" the "on" pulses are with respect to the width of the "off" pulses. Thus the speed of the motor depends upon the duty factor of the applied voltage.

Run *LED Driver* to see the effects of frequency and duty factor on the LED. A bar graph generated by the routine at line 2000 shows the relative values of frequency and duty factor. Compare the bar graph with the actual appearance of the LED.

Instructions for changing the parameters are given in the remarks beginning at line 1000. Initially the duty factor is 50 percent. As you change the frequency of the on/off cycle with the + and - keys, the duty factor is unaffected. The LED can be rapidly blinking (high frequency) or slowly blinking (low frequency) while its duty factor remains at 50 percent. It is always on for the same amount of time that it is off.

The 0 key toggles the duty factor back and forth between 0 percent (always off) and 100 percent (always on). The

1-800-233-6345 ORDERS ONLY

226 Lincoln Road Miami Beach, FL 33139

COMMODORE HARDWARE

and the second
C128 Computer
C1571 Disk Drive
MPS 1200 Printer \$249.90
C1902 Monitor\$288.00
C1350 Mouse\$ 37.90
C1660 300 Baud Modem \$ 49.90
C1670 1200 Baud Modem \$148.90
C64 Computer\$139.90
64C Computer\$ CALL

ABACUS

Assembler Monitor\$	24.99
Basic 128\$	39.99
Basic 64\$	24.99
Cadpak 128\$	39.99
Cadpak 64 \$	27.99
Chartpak 128\$	27.99
Chartpak 64\$	24.99
Cobol\$	27.00
Forth\$	26.90
PowerplanS	
Quick Copy 2.0\$	14.90
	39.90
Super Pascal\$	39.90
T.A.S	39.90
Video Basic\$	27.90
XPER\$	39.90

MASTERTRONIC

Last V8	 \$	6.49
5 A Side	 \$	6.49
Slugger	 \$	6.49
Paul Macartney	 \$	6.49
BMX Racer	 \$	6.49
Sky Jet	 \$	6.49
Line Action Biker	 \$	6.49
Skiwriter	 	\$ 11.99
Busicalc 3	 	\$ 11.99
Instant Recall	 	\$ 11.99
• All 3	 	\$ 29.97

ACCOLADE

Ace of Aces\$	18.90
Dam Busters\$	17.90
Fight Night\$	17.90
Hardball\$	17.90
Law of the West\$	17.90

BRODERBUND

Karateka \$	17.00
Printshop \$	25.90
LIB 1/2/3\$	14.90
Companion\$	24.90
Bank St. Writer \$	

PRECISION

C-www.commodore.c

Superbase (64.		 					.\$	47.77
Superscript	64						 ,	.\$	47.77
Superbase 1									52.77
Superscript	128	3			į.			.5	52.77

CUSTOMER SERVICE OR IN FLORIDA (305) 538-1364 FREE FREIGHT ON ALL ORDERS WITHIN CONTINENTAL U.S. OVER \$100.00

Orders under \$100.00 add \$4.00 shipping and handling. C.O.D. orders add \$4.00. Prices reflect a 3% cash discount. A.P.O., F.P.O. orders add 6% shipping & handling. Postal orders shipped surface Add 6% for air shipment. Add 3% for VISA/MC. Florida residents add 5% sales tax. Personal checks allow 2 weeks for processing. Prices Subject to Change Without Notice.

ORDERS RECEIVED BEFORE 12:00 PM WILL BE SHIPPED SAME DAY.

Reader Service No. 277

& SWholesalers, Inc. BUY BELOW DEALER COST DISKETTES

9.97
8.97
7.97
6.97
25.50
19.50
24.00

SOFTWARE CLOSEOUTS

		,				 									\$ 4.77
				•							,				\$ 4.77
										,					\$ 4.77
										ä			,		\$ 7.77
				•	•	 						4	4		\$ 7.77
		4	•			÷	÷	•		÷					\$ 7.77
U	p	÷	•			÷				•				.!	\$ 6.77
		••••	· · · · · · · · · · · · · · · · · · ·	· · · · · · · · · · · · · · · · · · ·											S S UpS

ACCESS

Mach	5									.\$	22.50
Mach	128				4					.\$	29.90
Leade	Boar	d.								.\$	23.90
Tourna	ament	D	s	٢.						.\$	12.90

MICROPROSE

Acrojet \$	20.77
F15 Strike Eagle\$	19.47
Conflict in Vietnam\$	19.47
Gunship \$	
Silent Service \$	24.77

SPRINGBOARD

Certificate	M	a	KE	er	2					,			\$	29.90
Newsroom							•						\$	29.00
Clip Art I.								,	.,				\$	18.90
Clip Art II.														

ORDERS ONLY

1-800-233-6345

Plug-N-Print C64.....\$ 59.77 Plug-N-Print Amiga.....\$ 69.77 Panasonic 1091.....\$224.77

Okimate 10.....\$124.77

Okimate 20.....\$134.77

Panasonic 1080.....\$199.77 Star NX 10.....\$239.77 Star SG10C \$228.77 Okimate 120.... \$224.77 Epson LX 80.... \$239.90 Epson FX 85..... \$369.90 Epson FX 286.....\$479.90

COM

VIC 1525 Graphics Printer\$	99.90
MPS 803 Printer	109.90
C1600 300 Baud Modem\$	37.90
Commodore Plus/4\$	

Sylvia Portor's

Sylvia	a Pone	rs										
Pe	rsonal	Fir	nar	ICE						.5	39.9	0
Data	Manag	ger	12	28.	1.					.5	37.7	7
Swift	calc 12	8 w	/S	ide	Wa	iys				.5	37.7	7
Word	writer	128	W	/Sp	bel	C	he	eck	٢.	.\$	37.7	7
Partn	er 128			e.						.\$	37.7	7
All	Four.									.5	149.90	0
Data	Manag	ger.								.5	27.7	7
Word	writer .									S	27.7	7
Swift	Calc				• •					s	27.77	7
	Three											

E	DIGIT	AL	\$	5(0	1		U	5	1	()	N	IS	
Pocket	Writer	64.						ļ						.5	23.77
Pocket	Writer	128											į,	.5	28.77
Pocket	Planner	r 64									U			.5	23.77
Pocket	Planner	r 12	8								ĺ.			.5	28.77
	Filer 64														
Pocket	Filer 12						•							.\$	28.77

AMIGA

Call for Pricing

SUBLOGIC

	6 Pack.			
100			1.1	

Consultant \$ 35.77 Paperclip \$ 35.97 Paperclip w/Spell \$ 47.77	Superbase 64 Superscript 64 Superbase 128 Superscript 128
---------------------------------------------------------------------------------------------------------------	--------------------------------------------------------------------

5 Graphics Printer \$ 99.	90
3 Printer \$109.	
300 Baud Modem \$ 37.	90
dore Plus/4\$ 79.	90

Porter's	
onal Finance\$ 39.90	
Manager 128\$ 37.77	
alc 128 w/Sideways \$ 37.77	
riter 128 w/Spell Check. \$ 37.77	
r 128\$ 37.77	
Four\$149.90	
Manager\$ 27.77	
riter \$ 27.77	

	Word Games
\$ 39.90	Supper Cycle
\$ 37.77	Summer Games
s\$ 37.77	Summer Games
Check. \$ 37.77	Winter Games.
\$ 37.77	Fast Load
\$149.90	Multiplan
\$ 27.77	World Karate C
\$ 27 77	Worlds Greatest

90 90	Koala Pad By Koala Technologie
90 90	
	EPYX

Kraft.....

C128 Cover...

EPTA	
Championship Wrestling\$	23.90
Word Games\$	
Supper Cycle \$	23.77
Summer GamesS	
Summer Games II\$	23.90
Winter Games\$	
Fast Load\$	
Multiplan \$	
World Karate Champ \$	
Worlds Greatest Baseball \$	
	1000

MONITORS Samsung 14" Color.....\$139.90 Samsung Green 12" \$ 49.90 80 Col. Cable \$ 8.77 Monitor Cable \$ 5.77

NEC 12" Color.....\$134.90

JOYSTICKS & ACCESSORIES

WICO The Boss \$ 10.77

WICO Ball \$ 14.77

WKO 3 Way.....\$ 18.77

5¼" Drive Cleaner.....\$ 6.77 3½" Drive Cleaner.....\$ 7.77

CRT Cleaner \$ 14.77

C64 Cover.....\$ 6.77

Drive Cover ST.....\$ 7.77

Printer Head Cleaner \$ 7.77

CLOSEOUT

.....\$ 6.77


.....\$ 7.77

....\$ 39.77

Koronis Rift.....\$ 22.90 Eidolon \$ 22.90

Jet\$	25.70
Flight Simulator II\$	31.70
Scenery Disks 1-6\$	13.70 EA
Scenery Disk 7-12\$	13.70 EA
Scenery Disks 6 Pack\$	69.70

and the second sec		



other numeric keys provide intermediate values of duty factor from 10 to 90 percent. At a given frequency, the sum of the on and off times is constant. The duty factor determines the relative amounts of the on and off times.

The LED appears dimmer at lower duty factors than at higher duty factors. This is your brain's interpretation, however, since the LED's instantaneous brightness is always the same whenever it is on.

You may delete line 1130 to eliminate the bar graph. This will allow quicker transitions between frequency and duty factor changes made from the keyboard. Otherwise the LED blinks for a moment whenever the bar graph is changed.

LIGHT VIBRATIONS

Another way to see the effect of duty factor is to create what might be called a manual oscilloscope. Add line 99 GOTO 3000 and run the program. The effect will be best if you are in a darkened room. The routine at line 3000 alternates between a 90 percent and a 10 percent duty factor. If you rapidly move the LED back and forth about six inches or so, you will see wide bands of light separated by narrow dark bands for a moment. Then you will see wide dark bands separated by narrow light bands.

As you move the LED, you are creating a "position as a function of time" graph of the light. If the LED is on most of the time in traveling from point A to point B, you will see a wide streak of light. If the LED comes on only briefly in the journey from point A to point B, you will see a narrow streak.

Perhaps you have seen a toy based upon this principle. The toy consists of a wand with a row of LEDs on it. The wand is rapidly moved back and forth. The LEDs are turned on and off at certain times during the movement of the wand. The brain is able to convert these regions of light and dark into an image somewhat analogous to the dot-matrix image of characters on paper. With the single LED you might be able to create a Morse-code sequence of dots and dashes.

FROM LIGHT TO SOUND

Your eye and brain are not capable of seeing on/off frequencies much greater than 20 or 30 cycles per second. Surprisingly enough (or is it?), those frequencies are at the low end of the range where your ear begins to be functional.

To move into the sonic domain, replace the LED with a loudspeaker. But first, another word of caution: the loudspeaker has a magnet on it. Tapes and disks don't appreciate magnets at all. So be careful where you put the loudspeaker.

Alternating high and low voltages don't actually turn a loudspeaker on and off. Instead they cause its cone to vibrate back and forth. If you apply a constant voltage to the speaker, its cone will either leap forward or backward and stay there.

If you remove the voltage, the cone will return to its initial position because of the springiness of the cone's mounting. Actually the cone will go on past its starting position because of its momentum. It will then vibrate around the starting position until finally coming to rest there.

When the cone moves forward, it pushes and compresses the air ahead of it. As it moves backward, it pulls and rarefies the air in front of it. These variations of the air density (if they are frequent enough) are detected by the ear as sound. The faster the cone vibrates, the higher the pitch of sound you hear.

As you run *LED Driver* with a speaker instead of an LED, change the frequency and observe the speaker cone if you can. Unfortunately the small speaker mentioned in the parts list above doesn't move enough to be readily observed. Use an eight inch or larger woofer to really "see" the sound. Changing the duty factor when driving the speaker will affect the quality of the sound.


FASTER SPEEDS

Many "real" microcomputer control applications require the high speed of machine language. The machine language program *LED.MON* on page 89 uses the same hardware we used for the *LED Driver* program. Its main purpose is to show how some of the functions of the BASIC program can be duplicated in machine language. The commented monitor listing should be self-explanatory with some study.

Locations \$1400 (hexadecimal) and \$1401 store values for the "on" time and the "off" time of the LED. These values are used as loop counters in the Pause subroutine beginning at \$143A. The program begins at \$1402. The main loop is repeated until any key is pressed. The GETIN Kernal routine is used at \$1431 to see if any key is pressed. Notice how bits are set and cleared in machine language.

The LED is turned on and off at a fixed frequency (much faster than the eye can see). Its duty factor is repeatedly decreased, causing the LED to become gradually dimmer, until it reaches a minimum. Then the duty factor is returned to its maximum value, and the process is repeated.

A pause value of 0 gives the longest delay, corresponding to 256 times through the Pause loop. A value of 1 gives the shortest delay, just once through the Pause loop.



"Maybe next time you won't buy a closeout laser printer!"

🕻 www.commodore.da

Keep in mind as you watch the LED that we are not decreasing the amount of voltage applied to it, just the proportion of time during which the voltage is turned on.

You may enter this program with a monitor or an assembler. In the C-128 monitor, use the A command to assemble the instructions in the right-hand column of the listing (skip all comments). Start at \$1402 as follows:

A 14	02 LDA	\$ \$00	(RETURN)
ORA	#%0001	0000	(RETURN)
STA	\$00		(RETURN)

and so forth. The monitor supplies all addresses except the first. Don't put the space between the binary digits shown in the listing. The monitor converts the binary digits to hexadecimal, so you can enter them in hex if you prefer. The initial values in \$1400 and \$1401 can be entered with the M command.

When you are done entering the program, save it with S"LED.OBJ",8,1400,143E. From the monitor, start the program with J F1402 to use bank 15 for the Kernal routine. From BASIC, you may reload and execute the program with BLOAD"LED.OBJ" (or LOAD"LED.OBJ",8,1 on the C-64), then SYS 5122.

If you prefer, run the BASIC program LED.BAS on page 90. This program puts the machine language data into memory and executes the program with SYS 5122. Again, pressing any key stops the program. SYS 5122 restarts it.

The machine language speed allows you to hear more easily the effect of duty factor on tone quality. Replace the LED with a speaker as before. The frequency of the tone is constant, but its duty factor is changing.

OPTICAL OSCILLATION

One final activity shows a very simple example of a "closed loop" control system. Connect the CdS photocell to pin 6 (Button A input) and pin 8 (ground) of the ninepin D connector for joystick control port 2. When light shines on the photocell, its resistance decreases, and consequently it appears to the computer that Button A of the joystick has been pressed. (Just as with the joystick button pressed, light on the photocell causes the keyboard to misbehave. Disconnect the photocell whenever you want to use the keyboard.)

Bit 4 of address 56320 indicates the status of joystick 2 Button A. The bit is low when the button is pressed. For our purposes, the bit is low when enough light shines on the photocell. Bit 4 is high when the photocell is dark enough.

Lines 20 through 60 of *Optical Oscillator* (page 90) are the preparatory instructions from *LED Driver* to turn the LED on or off. The main loop of the program is in lines 70 through 90.

Line 70 looks at the status of the photocell. If it is dark, then L1 is written to address 1 to turn on the LED. If the photocell is lit, L0 in line 80 is written to address 0 to turn the LED off.

How do we make an oscillator? Very simply. Place the LED close to the photocell, and point it directly at the pho-

tocell. Adjust the room lighting so that the photocell is dark (PEEK(56320) AND 16 is 16). Then run the program. Line 70 sees a dark photocell, so it turns on the LED. The LED shines on the photocell. Line 80 sees a well-lit photocell, so it turns off the light. Line 90 creates the "ad infinitum."

You can adjust the relative positions of the photocell and the LED to make the system very sensitive to even the slightest change in ambient light. By waving my hand in front of a lamp across the room, I was able to start and stop the oscillations. If the photocell doesn't get dark enough, the LED will never be turned on. If so, you may have to close the curtains or turn out some lights. If there is not enough light on the photocell even with the LED lit, turn on another room light.

Keep in mind that we are controlling one device (the LED) based upon the input we are receiving from another device (the photocell). In essence we are using a one-bit analog-to-digital converter (the joystick button input) and a one-bit dig² al-to-analog converter (the LED output). The photocell is either illuminated or dark. The LED is either on or off.

For further experimentation, you might bring the photocell into the higher resolution (8-bit) analog-to-digital paddle input of the joystick port just as we did in a previous *Rupert Report*. Use that input to control the duty factor of the LED so that a constant amount of light shines on the photocell regardless of the ambient light.

We have hardly scratched the surface of microcomputer control systems. There is a limitless variety of transducers (thermocouples, pressure detectors, tachometers, and so on) for monitoring the environment, and many types of control devices (relays, motors, speakers, among others) for changing the environment. An LED and a photocell are just the beginning. Enjoy your experimentation. We will see other control applications in the months ahead. \Box

SEE PROGRAM LISTINGS ON PAGE 88

PROGRAMS WANTED

We want the best C-64 and 128 game, utility, and productivity programs being written today. And we'll stop at nothing to get them. We even raised our rates to the highest in the Commodore magazine field.

Send your best work on disk to

Ahoy! Program Submissions 45 West 34th Street-Suite 407 New York, NY 10001

Include a printout, documentation, and a stamped, self-addressed envelope.

🕬www.commodore.ca

A C-64 BIT MAP GRAPHICS TUTORIAL By Morton Kevelson

isual gratification plays an important part in the success of the C-64. The VIC II chip, which is responsible for the 64's display, can generate images in 16 colors in a variety of character and bit mapped graphic displays. In addition, the chip hardware supports sprites which can be moved about independently from the background display.

Without question it is the two bit mapped display modes which offer the greatest opportunity for artistic expression on the C-64. This comes as no surprise, as the bit map display provides the greatest detail and the most color flexibility of all the C-64's display modes.

The VIC II chip's two bit map display modes differ in both resolution and color flexibility. The high resolution bit mapped display offers the greatest possible detail, as an image is composed of 64,000 pixels (picture elements or dots) in a 320 by 200 array. The multicolor bit mapped display, which consists of 32,000 pixels in a 160 by 200 array, gives up half of the horizontal detail in exchange for greater color flexibility.

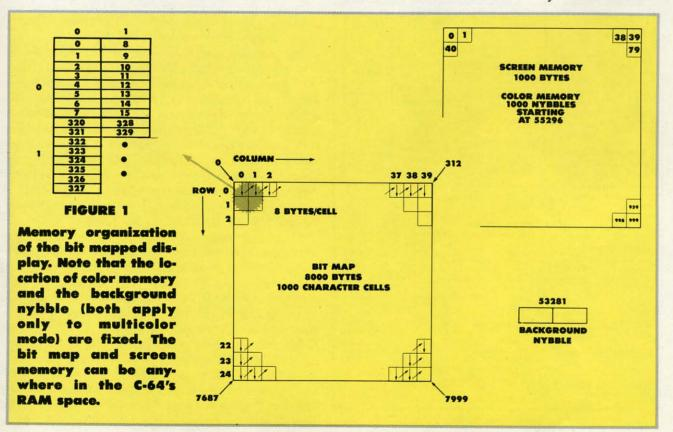
Either format is capable of satisfying results. As the proprietor of the *Ahoy! Art Gallery* I have seen many quality images in both formats. I've also found that considerable confusion exists among C-64 users as to the capabilities and limitations of each format. Additionally, I've received numerous requests for the same images in both formats. Although it is possible to convert an image from one format to the other, there are certain limitations which the user should be aware of.

To clarify the issues I decided that the C-64's display would provide the best means of illustrating the key differences. The program which accompanies this article (see page 95) is designed to let you experiment with both the high-resolution and multicolor displays. In particular it will fill a small portion of the bit map with a selected bit pattern. It then permits you to quickly change between high resolution and multicolor mode. The pattern colors may also be readily varied.

When performing the suggested experiments keep in mind that the display monitor will play an important role in what you see. By necessity, the tutorial requires a display pattern which varies adjacent pixels. Not all monitors have the ability to resolve adjacent pixels in the high resolution display. This is most likely true when a television is used as the display device. I tried out the patterns on the 1702, 1902A, and Amiga 1080 monitors. The visual results were different on each one. However, in spite of these limitations in screen resolution, it is still possible to detect the difference between the display modes.

THE PROGRAM

The program is written for the C-64 or the C-128 in C-64 mode. As such it uses a series of POKEs to set the display values in the bit map. It is possible to write an equivalent program in BASIC 7.0 which would not require any POKE commands. Owners of the C-128 may wish to do this to



AHOY! 41

Cwww.commodore.co

prove that the bit map display modes are truly identical.

The VIC II chip can only "see" 16 kilobytes at one time. That is, only a 16K block of RAM, out of the available 64K, may be addressed by the VIC II at one time. Simple math tells us that there are four 16K video banks available to the VIC II. Video bank selection is controlled by Data Port A of CIA #2 in the C-64. Specifically, bits 0 and 1 select the bank. Line 10 sets the Data Port for output. Line 20 selects the actual bank. The value of variable A in line 15 is taken from the following table:

Value of A	Bank No.	Address Range
3	0	0-16383 (\$0000-\$3FFF)
2	1	16384-32767 (\$4000-\$7FFF)
1	2	32768-49151 (\$8000-\$BFFF)
0	3	49152-65535 (\$C000-\$FFFF)

You will notice that I chose Bank No. 3 for this tutorial. This section of memory is completely isolated from BASIC, so we won't have to change any pointers to "protect" it. The disadvantage is that its top 8K also lies under the Kernal ROM, which prevents BASIC from PEEKing the values there. The 4K block beginning at \$D000 is also shared by the C-64's I/O chips and the color RAM. This will not present any problems for this tutorial.

The bit mapped mode is activated by bit number 5 in



Reader Service No. 285

the VIC II register at 53265 (\$D011). This bit may be set by ORing the contents of 53265 with 32 in line 30. The use of PEEK in conjunction with the logical OR function allows us to set bit 5 without affecting, or even knowing, the status of the other seven bits in the byte.

The next step is to set the location of the bit map data within the 16K block. Since the bit map requires exactly 8000 bytes, there is room for only two bit maps in a 16K block. Once again a single bit is responsible for locating the bit map. In this case it is bit number 3 of location 53272. Setting this bit, in line 50, causes the bit map offset to be 8K.

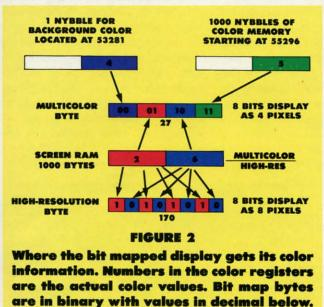
The high-resolution bit map display actually consists of two parts. The second part of the display, which is only 1000 bytes, contains the color data. I will refer to this part of the display as screen RAM. The reason for this nomenclature is that in character display mode this block holds the pointers to the C-64's character patterns in ROM. Each byte of screen RAM actually contains the data for two colors. This leaves four bits per color, which allows for 16 possible colors. Since there are only 1000 bytes of screen RAM, the VIC II chip uses each byte to set the color of eight bytes in the bit map.

As you might expect, there are 16 possible positions for the screen RAM in a 16K block. Since the bit map already occupies eight, our choice is narrowed down. We will also avoid the 4K I/O block starting at 53248 (\$D000). This leaves four possible choices starting at 49152 (\$C000). I chose the first 1000 bytes. You may wish to fill the other three blocks with different color data. This would permit you to change the appearance of the entire display by changing the contents of a single byte—something which can be done very quickly even with BASIC. The screen RAM offset is controlled by the top four bits of 53272. I set them to zero in line 60. Note that the functions of lines 50 and 60 can be readily combined into a single step.

The organization of the bit map merits careful study. The screen position at which a bit map byte is displayed is based on the structure of the character display. The first byte of the bit map is displayed as a horizontal strip in the upper left hand corner of the screen. The second byte is displayed directly beneath the first. The first eight bytes, numbered 0 to 7, fill the first character position on the screen. The next eight bytes start at the top of the screen in the next character position to the right. Thus the order of the bit map zigzags across the screen in jumps of eight bytes. A total of 320 bytes are required for each row of 40 character positions, which are actually 2560 pixels.

The correspondence of screen memory to the display is a bit more organized. Each byte sets the color for the contents of the corresponding character position running from left to right across the screen. The entire arrangement is illustrated in Figure 1. You may also observe the organization of the bit map by carefully watching the display the first time you run the accompanying program. On power up the C-64's memory is filled with a nearly uniform data pattern. This will be visible as soon as the bit map mode is activated. Lines 110 to 140 fill the color memory with the default colors. You will be able to see the screen being scanned one character position at a time. Lines 160 to 180 clear the bit map. If you watch closely you will see each byte being cleared. The process can be slowed up by inserting a delay loop at line 175. The total clearing process for 9000 bytes in BASIC takes about one minute.

The multicolor bit mapped display also uses the 8000 byte bit map and the 1000 byte screen RAM. There are 1000 nybbles of additional color data associated with the display. This data is always located in the 1K block starting at 55296 (\$D800). The lower nybble of 53281 (\$D021) contains a value which may be considered to be the background color for the entire screen.



The assignment of screen colors is mildly complex. Figure 2 illustrates the arrangement. In high-resolution mode each bit acts as a pointer to a nybble in screen memory. A zero bit gets its color from the lower nybble. A one bit looks at the high nybble. Every eight bytes (64 pixels) of bit map is assigned to a single unique byte of screen RAM. Thus only two colors are allowed in a single character cell (8 by 8 pixels). However, each character cell can have any combination of two colors out of the available 16.

In multicolor bit mapped mode each pair of bits acts as a pointer to a color nybble, as per the following table:

Bit Pair	Color Nybble							
00	Background Color in 53281							
01	High Nybble Screen RAM							
10	Low Nybble Screen RAM							
11	Nybble in Color Memory							

As you can see, the multicolor display permits up to four colors in each cell. Three of these colors may be uniquely defined for each cell, while the fourth color is the common background color. Thus multicolor bit map mode offers additional color flexibility at the expense of resolution. Observe that although character cells still occupy the same display area, they are only 4 pixels wide in multicolor mode.

The program illustrates the operation of the bit map modes by filling a small section of the screen with a predefined pattern. If you wish to change the size and location of the

Suggested Additional Experiments

1. Change the bit patterns on line 235 and note the effects.

2. Create four IK screen memory blocks in the \$C000 area. Find a bit pattern which results in a strikingly different image as the screen memory blocks are swapped. Use line 60 to swap screen memory.

3. Set up an alternate bit map in the \$8000 block (VIC Bank 2). Swap between the two. Remember to protect this block from BASIC by changing the appropriate pointers.

test pattern, simply change the variables in lines 190-210. Just make sure that R1 is less than R2 and C1 is less than C2.

The actual fill patterns are stored in line 235. I have provided six patterns as shown in the next table. Feel free to change these values to observe different effects. If you change the number of patterns, be sure also to change variable CN in line 240.

Fill Patterns

Value	Bit Pattern
102	01100110
68	01000100
85	01010101
170	10101010
204	11001100
99	01100011

The patterns I have chosen are far from arbitrary. Value 102 will look the same in high-resolution and multicolor. The pattern will appear to shift one pixel to the left and the lines will double in width when you switch modes. Value 68 will change one of its colors as you switch. Value 85 will disappear entirely when you go to multicolor while value 170 will appear all black. Both 85 and 170 will appear as alternating pixel-wide strips in high-resolution. Patterns 204 and 99 will appear identical in both modes except for color changes.

The program is controlled entirely by the function keys, as per the following chart:

- fl Switch to high-resolution mode
- f3 Switch to multicolor mode
- f5 Change to next pattern
- f7 Quit
- f2 Change color of screen hi-nybble
- f4 Change color of screen lo-nybble
- f6 Change color of color memory
- f8 Change background nybble

The first time you run the program use fl and f3 to switch between high resolution and multicolor modes while changing patterns with f5 and observe the effects. After you have become familiar with the results, try changing the colors. This will also give you an idea of which color combinations give the best resolution on your monitor. Note that all functions will recycle through the available values. \Box

Cwww.commodore.da

ENTER, THE ELECTRONIC DRAGON Make Your 64 an Arena of Martial Arts Death!

By Arnie Katz & Bill Kunkel

Widespread awareness of Oriental martial arts has come to Western Civilization in less than a single generation. It started with a television series called "Kung Fu," achieved mass recognition as a result of the films of Bruce Lee and his numerous imitators, and has now become a popular theme in every medium including computer software.

The first martial arts games for the computer were, of course, based on the Occidental discipline of pugilism. The illegitimate offspring of the Grecian approach to self defense, professional wrestling, has inspired several coin-operated and home computer games.

It took overwhelming acceptance for two venturesome designs, *Bruce Lee* (Datasoft) and *Karate Champ* (Data East), to bring on the golden age of computerized combat. The former introduced the idea of a martial arts adventure. The latter, a coin-op translated for the C-64 last year, created a joystick-activated control system which numerous subsequent home computer entries have imitated.

Fist: The Legend Continues (Mindscape) is the sequel to 1986's well-received Way of the Exploding Fist (Spinnaker). The new title from Melbourne House uses a similar joystick- actuated combat system, but it places the handto-hand fighting within the overall context of an adventure.

Centuries, after the proud tournaments depicted in *Way of the Exploding Fist*, the secrets of the skilled warriors are all but forgotten. Reeling under the tyranny of the Warlord, the land waits for a reincarnation of an exploding fist master to defeat their enemies and restore freedom.

The player becomes a young disciple who must wander across the dangerous landscape in search of scrolls of ancient wisdom. The terrain is as challenging as it is varied. The lone fighter must climb mountains, ford rivers, and navigate labyrinthine underground caves. Fortress cities on the cliffs must be explored, as well as the catacombs beneath.

The disciple becomes more skilled and powerful as a result of adventurous experiences. When the player finds enough scrolls and meditates at shrines to unlock their power, the unspeakable terrors of the Warlord's own stronghold beckon the stouthearted.


The scroll in the lower left hand corner of the screen lengthens and shortens in response to fluctuations in the onscreen adventurer's "Chi" (energy). ENTERTAINMENT SOFTWARE SECTION

Featured This Month: Enter, the Electronic Dragon....44 Drag Race Eliminator......48

many types of foes found in this perilous realm.

Fortunately, a great variety of kung fu moves is possible with the joystick control scheme. The documentation card included with the disk includes a schematic which shows the effect of each move of the stick, with or without the button pressed. The disciple can also block by backing away just as the foe strikes, and launch the mystic "exploding fist" blow by kneeling and punching at the same time. Players can enter moves with the keyboard if de-

Fist: The Legend Continues incorporates a great variety of kung fu moves, plus a sizable array of opponents including ninjas, Shogun warriors, and assorted deadly assassins. READER SERVICE NO. 269



A hero loses Chi through battle, intense physical exertion, and the effects of poison. Normal rest and meditation at one of the secret shrines restores Chi.

The scrolls which the adventurer collects are more than window dressing. Every scroll bears a symbol called a trigram, each of which symbolizes a different power. A trigram appears on the altar of each shrine. If the visitor to the holy place owns the scroll with the identical symbol, meditation endows the fighter with the corresponding power.

It wouldn't be a martial arts game without plenty of fighting, and *Fist: The Legend Continues* delivers a satisfying array of opponents. Sneaky ninjas, powerful Shogun warriors, and stealthy assassins are only three of the sired, but the joystick is the more satisfactory method.

The Training mode, which the computerist can select from a screen which appears after the program has loaded, gives the gamer a chance to practice before venturing into the violent, cruel world of the adventure. It also provides for head-to-head play against a humandirected foe.

Art and music, though more or less typical for martial arts fighting contests, are both pretty good. The diversity and detail of the backgrounds, in particular, is quite laudable. The figures are well-animated and respond quickly to joystick or keyboard command. But the most attractive feature of *Fist: The Legend Continues* is the action-adventure element. Electronic martial arts

www.commodore.ca

Box Ger

Mic

Tea

Cor Kar

Ku

"SOMETHING TO BYTE INTO"

ABACUS

								•	-	~							
Basic	128																\$38.95
Basic	64.																25.75
Cadpa	k 12	8.															38.95
Cadpa	k 64		G.				2						1				25.95
Chartp	ak	12	8				4	4	2		1	4		1		2	25.95
Chartp	ak	64															25.95
CODOI	64.	• •		÷				1									25.95
CODOI	128						÷.		2					2	5	-	37.95
Speed	Terr	n.		į,	1		Ĵ	Ĵ.	1		ĵ,	Ĵ	Ĵ	Ĵ		į	25.95
Super	CC	m	D	il	er	•	6	4	1	1	2	8	0		Ĵ		38.95
Super	Pas	cal												2			48.95
			R														

BRODERBUND

Where in the World

is Carmen Sandiago					\$21.95
P/S Library 1-2-3 ea.					15.95
Print Shop	4	4			26.95
Print Shop Companion					21.95
Toy Shop			J		39.95
P/S Holiday Library					15.95

MICROLEAGUE

Box Score/Stat Compiler \$16.95	5
General Manager Disk 24.95	
Micro League Baseball 24.95	j
Team Disks 16.95	5

RIBBON

(Min. 6 per order)

Axiom Elite 5 LCD\$	5.95
Brother 15, 25, 35,	5.95
Commodore 1525	6.95
Commodore 1526	6.95
Epson 185	6.95
Epson 85	4.95
Epson mx, fx, rx 100	6.95
Epson mx, fx, rx 80	4.95
Gorilla Banana	6.95
Juki 6000	4.95
Juki 6100	3.95
Legend 880, 1080, 808	6.95
MPS 801	6.95
MPS 803	6.95
OKI 182, 192	7.95
OKI 82, 92, 83, 93	2.25
SG 10-15	2.25
Panasonic 1081, 1091	8.95
INFOCOM	

INFOCOM	
Enchanter	21.95
Hitchhiker's Guide	21.95
Hollywood Hijinx	21.95
Invisiclues ea	6.00
Leather Goddesses	
of Phobos	21.95 26.95
Trinity 128	24.95
LOFK 1-2-3 ea	25.95
Sorcerer	24.95
DATAEAST	

Commando	\$21.95
Karate Champ	21.95
Kung Fu Master	21.95
Tag Team Wrestling	21.95

GAMESTAR

Baseball .											
Basketball	2	0	n	2	2.			.,		.,	21.95
Football	•	•	•		•	•					21.95

Pocket Writer II	
MICROPROSE Conflict in Vietnam	
SPRINGBOARD Certificate Maker \$29.95 Clip Art I. 20.95 Clip Art II. 24.95 Clip Art III. 24.95 Certificate Maker. 21.95 Certificate Maker#1. 21.95	
ACCESS Leader Board \$24.95 L.B. Tournament Disk 14.95 Mach 128 30.95 Mach 5 21.95 10th Frame 24.95 Triple Pack 14.95 World Class Leader Board 25.95	
HOT SELLERS Commando \$21.95 Fist 19.95 Gato 19.95 Ghosts-n-Goblins 19.95 Kung Fu II 19.95 Parallax 19.95 Power 12.95 Rush-n-Attack & Yie Ar Kung Fu 19.95 Star Fleet 1 29.95 Strike Force Cobra 13.95 Tag Team Wrestling 21.95 Uchi Mata 19.95 Vici Jum 19.95 X-15 Alpha Mission 19.95	

PRECISION

Superbase 128.....\$56.95

TIMEWORKS

Data Manager 128.....\$42.95

 Data Manager II
 29.95

 Partner 128
 42.95

 Swift Calc 128 w/Sideways
 42.95

 Swift Calc 64 w/Sideways
 29.95

 Word Writer 128 w/Speller
 42.95

 Word Writer 3 w/Speller
 29.95

 Partner 641
 38.95

DIGITAL SOLUTIONS

-----d AVALON HILL

Superbowl Sunday	 .\$19.95
S.B. Sunday Stat Compiler	 . 16.95
Team Disk	 . 12.95

DATASOFT

Altern	ate	9 1	Re	al	it	y			÷									\$	24	.9	5
Black	N	lag	gic															2	16	.9	5
Cross	ch	eci	κ.															1	19	.95	ō
Gooni	es																	2	18	.9	ō
Merce																			18	.95	õ
Mind	Pu	irs	uit															1	18	.9	õ
Never	Er	ndi	no	í	Ś	to	זכ	v	í,	Ĵ	0	l	Ĵ	Ċ,	0	į.	2	P	18	.9	ō
Gunsl	inc	ner			Ī			1	1	ĵ	Ĵ	ŝ	1	Ĵ	Ĵ	Ĵ	î	2	19	9	5
221B	Ba	ke	r S	St														3	19	.9	5
Theat	re	EL	Iro	p	e							;		;				1	21	.9	ō

ACCESSORIES

AICP Disks (12)	\$ 7.95
Commodore 1351 mouse	45.95
Commodore 1670 modem.	135.95
Disk Notcher	5.95
Disk Storage Case (70)	8.95
Drive Cleaner	7.95
Flexidraw Light Pen	74.95
Messenger Modem	35.95
WICO Boss Joystick	11.50
WICO Bat Handle	
Joystick	15.50
WICO Three Way	and the second
Joystick	18.95
Xetek Graphic Interface	54.95
Xetek Graphic Jr	34.95

ELA

America's Cup	\$22.95
Artic Fox	
Auto Duel	34.95
Bard's Tale	24.95
Bard's Tale II	27.95
Chessmaster 2000	26.95
Lords of Conquest	24.95
Marble Madages	24.95
Marble Madness	21.95
Mind Mirror	21.95
Moebius	26.95
Movie Maker	24.95
Murder Party	29.95
Orge	26.95
Quizam	21.95
Scrabble	22.95
Ultima I	28.95
Ultima IV	39.95
Ultimate Wizard	22.95
	22.95
MINDSCAPE	
Rop and Wrestle	\$10 OF

Fairlight	. 18.95
High Roller	. 18.95
Indoor Sports	
Infiltrator	. 18.95
Lords of Midnight	. 17.95
RERKELEY SOFTWAR	F

GEOS	\$36.95
GEOS Fontpak 1	18.95
GEOS Desk Pack	22.95
Geodex	
Writer Work Shop	

SOLID STATE SOFTWARE

0

R

D

E N

R F

1

0

VizaStar 128.....\$69.95 VizaWrite 128..... 59.95

ACCOLADE Dambusters \$18.95 Fight Night 18.95 Fight Night 10.95 Hard Ball 18.95 Law of the West 18.95 PSI 5 Trading Comp. 18.95 Kill Until Dead 18.95 Ace of Aces 18.95 Deceptor 12.95 Comics 18.95 ACTIVISION Aliens \$21.95 Alter Ego. 29.95 Cross Country Road Race. 19.95 Gamemaker 24.95 Gamemaker Sci/Fiction 14.95 Camemaker Scote Gamemaker Sports 14.95 Gamemaker Sports 14.95 Hacker II 21.95 Labyrinth 21.95 Mindshadow 19.95 Murder on the Mississippi 21.95 Nurder on the Mississippi 21.95 Rocky Horrow Show 18.95 Shaonbai 21.95 Titanic 15.95 Transformers 21.95 EPYX Vorpal World Karate 21.95 Championship 18.95 World's Greatest Baseball 23.95 Football 24.95 Movie Monster 24.95 Championship Wrestling 24.95 Destroyer 24.95 Winter Games 23.95 FIREBIRD Elite \$19.95 Colossus Chess-IV 21.95 Music Systems 24.95 Advance Music Systems 49.95 The Pawn 28.95 StarGlider 24.95 Tracker 24.95

Tracker 24.95 SSI Battle of Antietam \$29.95 Carrier Force. 36.95 Phantasie II. 24.95 Rings of Zelphin. 24.95 Wizard's Crown. 24.95 Roadwar 2000. 24.95

SUBLOGIC

Flight Sim II	\$34.95
Football	
Jet	27.95
Pure Stat Baseball	34.95
Scenery Disk 1-6 ea	14.95
Scenery Disk # 7	14.95
Stadium Disk (baseball)	14.95
Up Periscope	18.95

CALL US Orders Only

Customer Service 718-351-1864 # 10AM to 6PM E.S.T.



AMERICAN INTERNATIONAL COMPUTER PRODUCTS

P.O. Box 1758 Staten Island, N.Y. 10314 Reader Service No. 290

In stock items shipped within 24 hours for prepaid orders (cert. Check, visa, mc) C.O.D. Orders accpeted, please add \$4.00, must be cash or cert. check ONLY. NYS residents add 8%% sales tax. Advertised prices reflect a 4% discount for cash, credit card add 4%. All orders add \$3.50 shipping and handling withing the Continental U.S. Personal checks allow 2 wk. for clearance. Availability and pricing subject to change without notice. Free shipping in Con-tinental U.S. on software orders over \$150.00. DEFECTIVE EXCHANGE ONLY FOR SAME PRODUCT. Restocking fee on unopened no-defective items returned. Returns accepted within 15 days of shipping date only. All returns require Return Authorization numbers, WE DO NOT GUARANTEE COMPATIBILITY. fighting is generally exciting fun, but this program's intriguing storyline enhances its entertainment value.

England's Melbourne House is also responsible for *Kung Fu II: Sticks of Death.* Although it was published in the U.K. in late 1985, it has only just reached U.S. shores under the aegis of UXB, one of the Spinnaker family of brands.

This solitaire contest is a mixture of innovation and imitation. Its best feature is that, unlike most other martial arts titles, it focuses on Oriental staff fighting instead of barehanded combat.

On the negative side is the humdrum plot. Surely, there is a princess somewhere who has not been captured by the evil ninja and imprisoned in his castle guarded by a legion of fighters.

Some computerists despair of memorizing the complicated command-entry systems found in other martial arts games. By contrast, this one is easy and straightforward.

With the button in the "up" position, the stick causes the fighter to move forward or back, duck, or jump. When the computerist presses the button, moving the joystick right jabs the staff into the opponent's midsection, pushing it up orders a smash to the head, and pulling it down slashes at the ankles. Battles are mostly offense versus offense, with little chance to block or evade blows.

A foe vanquished by the kung fu master turns into an ornate urn. Striking the urn with the staff either reincarnates the antagonist or opens a hidden passage for the hero.

The artwork is only fair. The figures are large, but they could have been drawn more slickly. The music, on the other hand, is outstanding. The Oriental-sounding basic melody is embellished with numerous changes of pitch and trilling flourishes.

Kung Fu II: Sticks of Death is billed as "the most violent karate game available." That's probably an exaggeration, but there's no denying that it is fast and exciting enough to please almost any action game lover.

Martial Arts Adventures

Moebius (Origin Systems) virtually reverses the format found in the action

adventure titles already discussed. It features martial arts combat as interludes between stretches of more orthodox adventuring.

Moebius blends a play-mechanic reminiscent of Lord British's Ultima series (Origin) with three different action interludes: karate, sword-fighting, and divination.

Fists and blades aren't the only weapons in the struggle to remove the yoke of tyranny which the renegade disciple Kaimen has placed upon Khantun. The player starts the game with three shuriken, a gift from Yan Chun the Zen Master. The throwing blades are an excellent ranged weapon, ideal for smiting enemies from afar. On the journey through the realms of Earth, Water, Air, and Fire in search of the Orb of Celestial Harmony, the player also acquires various sorts of magic. Addition-

Programs Covered in this Article

MOEBIUS (\$50.00)

Origin Systems, 340 Harvey Road, Manchester, NH 03103 (phone: 603-644-3360).

UCHI MATA (\$29.95) FIST: THE LEGEND CONTINUES (\$29.95)

Mindscape, 3444 Dundee Road, Northbrook, IL 60062 (phone: 312-480-7667).

KUNG FU II: STICKS OF DEATH (\$19.95)

Spinnaker, One Kendall Square, Cambridge, MA 02139 (phone: 617-494-1200).

al power and wealth is found in the many chests and vials which the player can pick up during his travels.

Divination is much more subtle, but it's quite useful. It permits the player to discover the nature of artifacts found during the quest.

The plot of *Moebius* is a multistage quest. In each of the four realms, the electronic adventurer must liberate the Monks of Moebius the Windwalker and return them to their holy places. When this considerable feat has been accomplished in all lands, the quester may take the fourfold path and confront Kaimen himself.

The player must undergo training to

master the three action sequences prior to embarking upon the adventure. For swordplay and bare-handed combat, this consists of mastering the streamlined keyboard order-entry system well enough to beat one computer-controlled opponent. Successful divination requires the player to solve an action-oriented puzzle.

The three-dimensional perspective graphics used in non-combat situations are very good, but the combat visuals are much more striking. Two sizable, beautifully intricate figures face each other in an otherwise bare arena. Each keystroke produces well-articulated movement, and the fighters' reactions to blows are lifelike and realistic.

As with so many Origin products, the trimmings in *Moebius* are first-rate. Besides the clever rulebook and accompanying reference card, the buyer gets a poster and a kung fu head band in the package. Atmospheric full-screen drawings make waits during disk access almost pleasant.

Moebius presents a coherent fantasy world as the backdrop for plenty of martial arts mayhem. Designer Greg Malone has brought forth a classic.

A Different Twist

Brian Jacks' Uchi Mata (Mindscape), designed by Andy Walker and Paul Hodgson, is a refreshing respite from the current bombardment of karate simulations. It's the first attempt to translate judo to the computer.

The practitioner of karate uses force against force. The master of this martial art selects the weakest point on his target and strikes with maximum, concentrated force.

Judo, on the other hand, is a defensive discipline based on the idea that the force of one's attacker can be turned against him. Karate is all kicks and punches; judo is trips and throws. The exotic forms of martial artistry seen in Saturday afternoon chop-sockey flicks combine these two forms to various degrees, along with trampoline leaps and high-decibel sound effects.

Uchi Mata pursues authenticity every step of the way, right down to signing the 7th Dan black belt Brian Jacks as a technical advisor and front man. The user can face off against the computer or another human player, or en-

ENTERTAINMENT SOFTWARE SECTION

gage in a practice session in which the opponent just stands there and lets the user try moves against him. The practice mode is altogether necessary since *Uchi Mata* is complex to learn and play.

Color-coded bar graphs in the upper left hand corner of the main display measure each fighter's grip and stamina. Flanking a clock at the top center of the screen are "attack indicators," which light for each combatant when his grip and stamina are sufficient to execute a move. A window in the upper right hand corner alternately displays the foot positions of the fighters (during combat) and a referee (at the beginning and end of each match).

The arena fills the bulk of the screen. Scores, both point totals (for the vanity board) and match totals appear beneath the clock. The name of a successfully executed move appears at the bottom of the screen.

The golden rule is that the player must be sure to get a good grip on his adversary. The computerist must hit the action button promptly once within range of the rival and then check the grip indicator. Next, stamina must reach a prerequisite level so that the attack indicator lights. The fighter can then execute one of the four moves discussed in the documentation or a maneuver of his or her own design.

Unfortunately for a game so dependent on solid instructions, *Uchi Mata* suffers the typical Mindscape curse of weak documentation. Nowhere, for example, is there a reproduction of the play screen with call-outs for the many meters and indicators. The instructions promise that there are, in fact, more than four possible maneuvers, but the selection process is so complicated that it's difficult to memorize even the provided examples.

Here, from the instructions, is a description of how to do the titular "Uchi Mata" throw:

"Start with the joystick in its center position. In one continuous motion, press and hold the fire button, push the joystick to the left or right in the same direction that your player faces, rotate the joystick through the down (if leftfacing) or up (if right-facing) position, and continue to rotate the joystick to the right or left in the opposite direction that your player faces. Then push Moebius' plot is a multistage quest. In each of the four realms, the adventurer must liberate the Monks of Moebius the Windwalker and return the holy men to their holy places. READER SERVICE NO. 271



the joystick across its center position all the way to the left or right in the direction that your player faces."

In other words, not only must these sequences be learned, they must be learned twice, since the combatant's facing is crucial.

There are other moves the player may discover which are illegal and call for immediate disqualification. Al-



Uchi Mata: thoughtful judo contest. READER SERVICE NO. 271

though the instructions mention the existence of such holds, none are listed or described. The user must "stumble" upon them, so to speak, in the search for the mystery holds which the rulebook mentions so tantalizingly.

The graphics are very nice, and the program's 400 frames certainly provide plenty of visual variety. The art and animation compare favorably with even the best karate programs.

The game's major problem other than weak documentation is that it makes the user monitor too many indicators and gauges. Many will find it almost impossible to check the stamina, grip, foot position, and attack indicators while executing a maneuver.

Uchi Mata represents a sincere, wellcrafted attempt to reproduce a form of combat that is much less direct than karate or boxing.

Fists of the Future

By the time this article sees print, at least two more martial arts games will be available for the C-64. It is safe to predict they will be only two of many such titles published over the next year.

The current trend is away from "combat arena" showdowns toward designs which weave the fighting into more varied plot and action. It's also likely that many of the new titles will simulate something other than empty-handed karate or kung fu fighting.

But there's one prediction which doesn't require attaining Zen mastery: Those who enjoy fast-paced action contests with plenty of martial arts should continue to look to the East, and to their Commodore 64/128 computers!


6250 BPI Mag Tapes. Varying Lengths. \$5.00 per tape as is. Cabela's 812 13th Ave. Sidney, NE 69160 ATTN: Terry Rufenacht

> Reader Service No. 272 AHOY!

C-www.commodore.co

47

ENTERTAINMENT SOFTWARE SECTION



DRAG RACE ELIMINATOR Family Software Commodore 64/128 Disk; \$24.95

Representing the first time since Activision's videogame for the Atari 2600 that drag racing has crossed the finish line to the home computer screen, *Drag Race Eliminator* is an exercise in precise reactions and stubborn determination.

There are several choices to be made before the cars get to the starting line. It is best for new dragsters to first practice solo. Then technique can be further honed against a computer opponent. Finally, a human foe can be brought to the line for some competitive quarter-mile challenges.


There are five classes of automobiles available. The first two are top fuel dragster and top fuel funny car, both with two-speed transmissions. Fewer gear shifts translate into an easier car to pilot. The next two classes are top alky dragster and top alky funny car, with three speeds each. The greatest challenge comes from the pro stock category, where five gears are the norm.

Once those choices are made, the first screen presents a view at car level, just behind the Christmas tree starting lights. There are five lights in each row to convey different information. The top light tells the driver he's getting near the starting line. The second light means the car is staged, or ready to race. The race can't begin until both cars are staged. It's a stratetic advantage, in most races, to stage last. The computer will always wait for you to At the end of every contest, Drag Race Eliminator reports on the driver's reaction time, high speed during the run, and elapsed time. Five classes of automobiles are available. READER SERVICE NO. 270

stage, but you can trick a human opponent into staging first by making short, sharp movements toward the line.

When both cars are staged, the third light tells the drivers the race is about to start, and .4 seconds later the fourth light sends the cars on their way. The fifth light is red, and only comes on if one car jumps the line too early.

During staging, the joystick disen-



A prestaged computer opponent waits for the player to complete the process.

gages the clutch and applies the brakes. After staging is completed, the joystick shifts gears. Pushing the stick forward and releasing it selects the next available gear. The button is the accelerator.

There is an RPM bar at the bottom of the screen that is equivalent to a car's tachometer. To get optimum performance out of the vehicle, gear shifts should be done as that bar moves into the red. Stay in the red too long without shifting and the engine will be a black spot on the road.

The race starts when the green goes on, and the perspective shifts to an overhead view of both lanes. Since there's no steering to the game, this works fine. From the overhead view, it's possible to tell where the cars are in relation to each other and to the finish line. Just before the cars cross the line, parachutes come out and stop the racers. The overhead view is certainly utilitarian, but it might have been nice to have an option of seeing what the world looks like from the driver's seat, hurtling down the asphalt at over 200 miles per hour.

After each race, the program provides three important pieces of information. The first is reaction time. That figure represents the time it took from the lighting of the ready light, to the glow of the green. Perfect time is .4 second, and any lower figure indicates a foul. Anything higher than .9 second is extremely slow and won't even be registered.

The second piece of data is elapsed time. This reveals how quickly the car covered the quarter-mile distance. The ET clock doesn't start until the car moves. It's possible to have the best ET and still lose the race if the reaction time was too slow. After all, it's the first car across the finish line that wins.

The third figure is speed attained in the run. Breaking the current national records gets the time and name of the driver saved to disk.

Drag Race Eliminator is well-executed and gives a good feel for the drags, but there is one major complaint. There's no selectable level for the computer opponent. It won't be unusual for the gamer to lose 20-0 while practicing. The computer foe isn't perfect all the time; its performance is random. But it'll never blow an engine or leave the line too early, and a .9 reaction time is out of the question. Instead of using the computer opponent to prepare for human competition, the reverse will probably be true for most players.

Graphically, the game is pleasant to watch, but not an award-winner. Functional would be the most fitting term for the display. However, as an outing into an area totally devoid of competition, *Drag Race Eliminator* should draw a lot of interest among fans of the National Hot Rod Association.

Family Software, 3164 Surrey Lane, Ashton, PA 19814 (phone: 215-497-5561). – *Rick Teverbaugh*

Compiled by Michael R. Davila

IPS AI-ICY

Don't be discouraged if you've yet to place your work in *Tips Ahoy!* We receive hundreds of submissions a week from all over the world and can only print the very best. Keep trying — you may never succeed, but you'll toughen up the old moral fiber. Send your best programming and hardware hints to

Tips Ahoy! Ahoy! Magazine Ion International Inc. 45 West 34th Street—Suite 407 New York, NY 10001

Payment is made immediately upon acceptance at the highest rates in the industry. We guarantee it!

C-128 TAMPERPROOF INPUT

If you C-128 users liked the C-64 input routine ditty that was published in the January '86 Ahoy!, you probably wanted a version for your computer. The BASIC program below only accepts alphanumeric characters, upper and lower case. Incredibly enough, you can also include imbedded quotation marks without the input routine going into quote mode, or even insert commas and characters that otherwise crash the ROM input routine. Just print out your prompt with a ";" to inhibit a carriage routine, then set the number of characters desired in the variable A, and GOSUB 1000. The program clears the remaining part of the line it is on before proceeding. The input is returned in the string IN\$ after hitting RETURN. The DELETE key is the only control character allowed, to backspace over mistakes. I know you'll enjoy using this routine for database systems and utilities. It should really come in handy when used in conjunction with C-128 windows! -Cleve Blakemore Richmond, VA

- •980 PRINTCHR\$(14)CHR\$(11):A=10:GOSUB1000 :PRINTIN\$:END
- •990 REM C128 TAMPERPROOF INPUT SUBROUTIN E
- ·1000 PRINTCHR\$(27);"Q";:IN\$=""
- •1010 POKE208,.:POKE244,1
- •1020 GETZ\$:Z=ASC(Z\$):IFZ=.OR(Z>95ANDZ<19 3)ORZ>218THENPOKE244,.:PRINTCHR\$(18)CHR\$ (32)CHR\$(157)CHR\$(146);:POKE244,1:GOTO10 20
- •1030 ZL=LEN(IN\$):IFZL=ATHEN1050
- •1040 IFZ>31THENIN\$=IN\$+Z\$:PRINTZ\$;CHR\$(2 7)"Q";:GOTO1020
- •1050 IFZ=13ANDZLTHENPOKE204,1:PRINT" ":R
 ETURN
- •1060 IFZ=20ANDZLTHENIN\$=LEFT\$(IN\$,ZL-1): POKE244,.:PRINTCHR\$(32)CHR\$(157)CHR\$(157))CHR\$(32)CHR\$(157);:POKE244,1
- ·1070 GOT01020

C-128 HI-RES SHRINK

Many of you out there just love to experiment with graph-

ics. Especially since the Commodore 128's BASIC 7.0 has its own commands dedicated to making your job simpler. Now, what else can be done that might not have been done yet? SCREEN SHRINKING! The program I have created actually shrinks, or compresses, the pixels on the GRAPH-ICS 1 screen in both the horizontal and vertical directions. To do this, I devised a simple routine that uses the SCALE command. We'll go step by step to see how this is done:

Go to the listing and examine lines 175 through 350.
 As you can see, there are two different values in the two SCALE commands.

3. The one on line 300 sets the normal $X \times Y$ matrix.

4. Moving back a little to line 225, the computer is instructed to store the 32×40 shape into string A\$.

5. The next SCALE command on line 250 tells the computer it's now working with a 328×208 matrix.

6. The GSHAPE command on line 275 redraws the stored shape onto the screen.

7. The program continues to loop until the X and Y axes have been completely scanned.

There are several options offered after the shrinking has been completed. You can save the screen to disk, or you can shrink it again. You may also go back to the BASIC program mode, if you wish.

An important note—if you do not have a ready-made Commodore 128 hi-res screen available, you may use a *DOODLE*! screen. To use any *DOODLE*! screen, simply substitute this line for line number 125:

125 BLOAD"[name of DOODLE! screen]", BO, P 7168

Now the screen should come up. As you can see, after the program starts running, the colors, if there are any, will not match up correctly, so you may wish to take that into consideration before proceeding. If your drawing does not look attractive after it has been compressed, you can adjust the SCALE values in line 250 until the picture satisfies you. —Robert J. Tiess

Middletown, NY

- •75 GRAPHIC1,1 : GRAPHIC 0
- ·100 COLOR 4,1 : COLOR 0,1 : COLOR 5,16
- ·125 BLOAD"FILENAME", BO, P7168
- •150 GRAPHIC 1: SCALEO
- •175 FOR Y = 1 TO 200 STEP 40
- •200 FOR X = 1 TO 320 STEP 32
- •225 SSHAPE A\$,X,Y,X+31,Y+39
- ·250 SCALE 1,328,208
- •275 GSHAPE A\$, X, Y, O
- ·300 SCALE 1,320,200
- •325 NEXT
- •350 NEXT
- •375 GRAPHIC 0,1

·400 PRINT"DO YOU WISH TO:"

AHOY! 49

•425 PRINT •450 PRINT"(1) SAVE THE SCREEN" •475 PRINT"(2) SHRINK SCREEN AGAIN" .500 PRINT"(3) EXIT TO BASIC" •525 PRINT:PRINT .550 PRINT"(PRESS A KEY)" •575 GETKEY A\$.600 IF A\$="1" THEN BEGIN : SCNCLR ·625 INPUT"NAME OF SCREEN";S\$ •650 IF S\$ = "" THEN GOTO 625 .675 BSAVE""+S\$, B0, P7168TOP16192 •700 SCNCLR •725 PRINT DS\$ •750 SLEEP 2 •775 GOT0375 •800 BEND •825 IF A\$="2" THEN GOTO 150 •850 IF A\$="3" THEN GRAPHICO, 1: END •875 PRINT CHR\$(7) : GOTO 375

C-64 SPRDEF

Do you have a C-128 and desire to edit C-64 sprites in SPRite DEFinition mode? In C-64 mode, load your BASIC program that POKEs sprite data into memory. Run it, then press the reset switch and let it power up in C-128 mode. Type MONITOR and press RETURN. Then type T 03000 032BA 00E00 and press RETURN. Exit the monitor and enter SPRDEF. — Kyle R. Lehman

```
Huntertown, IN
```

SIMPLE SCROLL

We all know how easy it is to scroll a message upward, but have you ever tried to scroll a message downward? It's more complicated, that's for sure. The short subroutine below will do the trick for you. You have two choices: to have the message flash while scrolling, or to have a regular scroll. Just change M\$ in line 10 to make it work with any message you want. -Myong Paek Portland, OR

•5 REM ** DOWNWARD FLASHING **

```
•10 M$="FALLING LETTERS"
```

```
•20 T=20-(LEN(M$)/2)
```

```
20 FODA 10000 DDTM
```

```
•30 FORA=1TO23:PRINT"[CLEAR]";:B=0
```

•40 B=B+1:PRINT:IFB=ATHEN60

```
•50 GOT040
```

```
•60 PRINTTAB(T)M$:FORW=1T050:NEXTW
```

•70 NEXTA:PRINT"[HOME]"

```
•5 REM ** DOWNWARD SCROLLING **
```

10 M\$="FALLING LETTERS"

```
•20 T=(40-LEN(M$))/2:PRINT"[CLEAR]"
```

```
•30 FORX=1TO39:B$=B$+" ":NEXT
```

```
.40 FORA=1TO23:PRINT"[HOME]";:B=0
```

•50 B=B+1:PRINT:IFB=ATHEN70

```
•60 GOT050
```

•70 PRINT"[UP]"B\$:PRINTTAB(T)M\$

```
•80 FORW=1T050:NEXT:NEXT
```

```
•90 PRINT"[HOME]";
```

C-128 NEGATED IMAGES

There are many, many techniques for programming graphics on different computers. The BASIC 7.0 on the Commodore 128 has one of the best systems I've seen for handling graphics. There are, however, many things that have not been included within the BASIC vocabulary. For one thing, the high resolution screen has many commands that do it justice, but you cannot do such things as reverse the screen to achieve a photo negative effect. Sure, you can do this through BASIC, but are you actually willing to spend the next 10 minutes watching the screen convert?

The routine below is written in machine language for that reason. To run it, however, you do not need to have any knowledge of machine language. Just make sure when you type in the lines not to be hasty and skip something important, since the computer may crash if you do so.

> -Robert J. Tiess Middletown, NY

·100 REM ** HI-RES SCREEN RESAVER ** •110 REM ** SYS 2048 TO REVERSE IMAGE ** •120 COLOR 0,1:COLOR 4,1:COLOR 5,15 •130 GRAPHICO,1 •140 FOR I = 2048 TO 2096 •150 :READ A\$ •160 :POKE I, DEC(A\$) •170 NEXT •180 REM ** DATA FOR ML ** ·190 DATA AD,00,20 ·200 DATA 49,FF ·210 DATA 8D,00,20 •220 DATA EE,01,08 •230 DATA EE,06,08 ·240 DATA AD,01,08 •250 DATA DO, ED ·260 DATA EE,02,08 •270 DATA EE,07,08 ·280 DATA AD.02.08 ·290 DATA C9,40 •300 DATA DO, EO ·310 DATA A9,00 .320 DATA 8D,01,08 •330 DATA 8D,06,08 ·340 DATA A9,20 •350 DATA 8D,02,08 ·360 DATA 8D,07,08

```
•370 DATA 60
```

CARD SHUFFLE

Have you ever needed to shuffle a deck of cards in a program? Or shuffle anything within a dimensioned string? This short program does just that, in two lines on the C-128 and four lines on the C-64.

The first eight lines set up a pack of 52 cards in A(1-52) and zeros in B\$(1-52). The shuffling part sets up a decreasing range for the computer to pick from randomly. Then it counts that many zeros in B\$ and puts it there.

I've read many times that a card shuffling program is a long process, but this program runs about 14 seconds in the C-128's fast 2Mhz mode and about 28 seconds in the slow 1Mhz mode.

aphlom-

andhave

one

that

the

n do

bend

that

any

you

im-

iess NY

**

oro

ng?

-128

-52)

eas-

hen

is a s in the

B\$(26+T), B\$(39+T):NEXT:END

To run this program on the C-64, change lines 90 and 100 to:

- •90 FORLT=QTOPSTEP-P:CD=INT(RND(P)*LT+P): Y=0:X=P
- •100 IFB\$="0"THENX=X+P:IFX=CD+PTHENB\$(Y)= A\$(LT):GOTO107
- •105 Y=Y+P:GOT0100
- 107 NEXTLT

-George G. Holler Homestead, FL

CURSOR PRINT

Here's how to achieve the look of a telecommunications session with BASIC PRINT statements. A happy little cursor zips along, leaving a trail of characters in its wake.

> -R. Harold Droid Seattle, WA

- •10 PR\$(1)="[3"[DOWN]"]IF YOU WANT THE CU
 RSOR TO PRINT A"+CHR\$(13)
- •20 PR\$(2)="MESSAGE FOR YOU, USE THIS HAN DY ROUTINE."+CHR\$(13)
- •30 PR\$(3)=CHR\$(13)+"LENGTHEN OR SHORTEN THE DELAY LOOP IN"+CHR\$(13)
- 40 PR\$(4)="LINE 80 TO CHANGE THE PRINTIN G SPEED."+CHR\$(13)
- 50 FORK=1TO4:REM FOUR STRINGS TO PRINT

THE GREAT CONNECTION

300/1200 BAUD HAYES® COMPATIBLE MODEM

Get Connected with the NEW TCM-1200H 300/1200 baud Hayes[®] compatible modem for the Commodore[®] C-64 and C-128 computers.

Using the same technology and state-of-the-art circuitry that is used in our IBM® PC Half Card modem, the TCM-1200H was designed from the ground up to work with and enhance the C-64 and C-128 computers.

Compatibility - that describes the TCM-1200H. Just plug the connecting cable into the user port and you're all set. No RS-232 interface and no power supplies to plug in, The TCM-1200H derives its power from the computer.

- Compatibility with terminal software. Most of the popular terminal software already have provisions for Hayes type modems, just change the modem type to Hayes and you're ready.
- Compatibility with the popular Hayes "AT" commands. Unlike other so called Hayes compatible modems, the TCM-1200H is fully Hayes compatible.
- Compatibility with the FCC. The TCM-1200H is fully registered and type accepted with parts 68 and 15.

1.11									
2.4								A	
133								1 M	
				and by				ALC: NO.	h
	-TRANS C	OM.INC	-		T	CM-1	200H		
	1 1 1 1 1 1 1 1 1 1 1 1 1 1 1 1 1 1 1	100				10		300/1200 BAUD MODEN	11

In addition to being a vary compatible modem, the TCM-1200H also offers tone or pulse dialing, speaker with volume control, 8 front panel LED's, two phone jacks, TWO YEAR warranty, a free Quantum-Link starter kit and terminal software with Punter and Xmodem file transfer.

Feature for feature and dollar for dollar, the TCM-1200H is truly the best modem choice for your Commodore C-64 or C-128 computer.

For more information or to order the TCM-1200H, write or call: Trans Com, Inc. 703-13 Annoreno Dr., Addison, IL 60101

Phone (312) 543-9055

BBS (312) 543-0180

Reader Service No. 109

AHOY! 51

- •60 FORI=1TOLEN(PR\$(K)):CH\$=MID\$(PR\$(K),I ,1):REM GET INDIVIDUAL CHARACTER
- •70 PRINT"[RVSON] [RVSOFF]";:REM PRINT RE VERSE SPACE CURSOR
- •80 FORJ=1T050:NEXT:REM DELAY LOOP
- •90 PRINT"[LEFT] [LEFT]"CH\$;:REM PRINT SP ACE IN CASE CHARACTER IS CURSOR MOVE AND PRINT IT
- •100 NEXT:NEXT

NUMERIC KEYPAD WITH A COMMA

Have you ever wished that the keypad on your C-128 had a comma? I have found that using the keypad makes entering data statements much faster. The comma, needed after each piece of data, slows me down considerably. The plus and minus signs or the decimal point are seldom, if ever, used in data statements. Let's change one of them to a comma. Here's how.

The Keyboard Decode Table is located in ROM, at Decimal 64128. First, we copy it in another location. The RS-232 buffer starting at Decimal 3072 will do. Here is a BASIC line to do the copying:

1 FOR X=0 TO 88: POKE 3072+X, PEEK(64128+ X): NEXT

Now, let's change the plus sign to a comma. The 74th loca-



tion in the table holds 43, the CHR\$ code for the plus sign. We will change it to 44, the CHR\$ code for the comma. Finally, we must change the vector located at Decimal 830 and 831 to point to the new table. These locations holds the address in the conventional low byte high byte order. Divide the starting address, 3072, by 256 to find the high byte. Any remainder becomes the low byte. POKE these numbers into 830 and 831. In this case we will poke 12 in location 831. Since there is no remainder, we POKE a zero in location 830. The BASIC line to do this is:

2 POKE 3145,44: POKE 830,0: POKE 831,12

Combine these lines and you have a one line program that will make entering data a lot faster. Oh yes, if you do need the plus sign, simply hold the SHIFT key while striking the plus key or use the key located in the top row of the keyboard. If you would rather use the minus key or the decimal point, change the first POKE in line 2 to 3146 or -Earl Caid 3154.

Jackson, MO

QUICK BOOTMAKER

I could spend hours going over the BOOTing capabilities of the 128. But, let's face it, when most of us think of creating an autoboot sector, we are just looking for a quick, effective way of putting the sector on disk. Period. Unfortunately, many programmers do not see it this way and provide us with programs with as many as 30 lines and a dozen questions. Forget it!

Quick Bootmaker will ask two simple questions: the name of the file to load, and the message you want displayed. Once that is out of the way, the boot sector is written to track 1, sector 0, and the sector is marked as allocated. That's it!

- ·100 REM* QUICK BOOTMAKER -SHAWN K. SMITH
- •110 INPUT"FILENAME";F\$:INPUT"MESSAGE";M\$
- •120 OPEN1,8,15:OPEN8,8,8,"#0":Z\$=CHR\$(0)
- •130 PRINT#1,"B-P"8;0 •140 PRINT#8,"CBM"Z\$Z\$Z\$Z\$M\$Z\$Z\$;
- •150 PRINT#1, "M-R"CHR\$(153);:GET#1,A\$
- •160 PRINT#8, CHR\$(162)CHR\$(ASC(A\$)+6);
- •170 PRINT#8, CHR\$(160)CHR\$(11);
- •180 PRINT#8,"L"CHR\$(165)CHR\$(175);
- •190 PRINT#8,":RUN"CHR\$(34)F\$CHR\$(34)Z\$;
- •200 PRINT#1,"U2:"8;0;1;0 •210 PRINT#1,"B-F:";0;1;0
- •220 PRINT#1,"B-A:";0;1;0:CLOSE8:CLOSE1

Pay special attention to punctuation when entering the program. As is, the boot sector will RUN the selected file. However, the RUN in line 190 can be changed to DLOAD, BLOAD, or BOOT. For even more control, add a line such as the following to have your own screen colors activated:

185 PRINT#8, "COLORO, 5: COLOR6, 5:";

-Shawn K. Smith Bronx, NY

MORTON KEVELSON

ZING! Meridian Software Inc. Amiga with AmigaDOS 1.2 Price: \$79.95

a. 30 ds er. gh se

12

a

at

ed

ng

he

he

or

id

0

ık

d.

ay

es

ne

d.

to

ťs

TH

M\$

 (\mathbf{j})

D,

ch

d:

Last month we presented our first installment on Amiga file maintenance and floppy flinging. At that time we did not realize that it was our first installment on this esoteric topic, but as you can see it has turned out this way. This month we present ZING!, a full-featured AmigaDOS file and disk maintenance utility.

ZING! is provided on a nearly full (98%) AmigaDOS 1.2 Workbench disk with only 24 blocks free. As such it is meant to replace your own copy of Workbench. If you examine the ZING! disk you will find 17 files which start with the letter Z. These files, which total over 230,000 bytes, are the ZING! system. In addition, ZING! makes use of the AmigaDOS Diskcopy and Format commands.

Very little of the ZING! system actually resides on a permanent basis in the Amiga's RAM (a bit less than 25 kilobytes). After the automated installation sequence has completed its tasks, which include a request for the time and date, this minute portion of ZING! lurks in the background of the computer's mind patiently waiting for a recognizable Hot Key sequence. A Hot Key sequence is when the left-Amiga key is held down while pressing one of the function keys.

The default environment for ZING! is on the Workbench disk. ZING! may be reconfigured to run from RAM: or from a hard disk. The manual explains the reconfiguration procedure.

The Hot Key sequences are for use when the urge to perform AmigaDOS tasks can no longer be denied. By invoking one of ZING's myriad functions, the user may satisfy the AmigaDOS urge without the need to submit to the agonies of the CLI. A noticeable side effect of an indulgence in ZING! will be an improvement of your disk file organization. ZING! provides a total of 10 Hot Keys whose functions are listed in the following table:

ZING! Hot Keys

F1-File System Window F2-Open a new CLI F3-Save screen to IFF file F4-Print screen F5-Screen dimmer timer F6-Diskcopy

MIGA SIECTION

- F7-Task Monitor
- F8-Format disk
- F9-ZING! defaults
- F10-Hot Key list

Options Selec	tics Files bis	Sigsten	
- Speare parectu	7 P500 X-88	zuby, font	-310g
E Revent Darecto	p tteris	sapphire.feet	12
D Change Directo			15
B Next Page	magenera ter 11	Bidianond (dip)	4
President Page	kidata 292	aing	Elsaphire (dip)
5 4 9 10 10 10 10 10	kidata 92	12	.Ting
Butters di France	kinate_20	21	14
IL MILLER HIER	une Letterfre.	28 Gienerale (dip)	
III Helt	inpty (dip)	aing	fitupar (dip)
2.33.13.14.15.15.15.15.15.15.15.15.15.15.15.15.15.15.15.15.15.15.15.15.15.15.15.15.15.15.15.15.15.15.15.15.15.15.15.15.15.15.15.15.15.15.15.15.15.15.15.15.15.15.15.15.15.15.15.15.15.15.15.15.15.15.15.15.15.15.15.15.15.15.15.15.15.15.15.15.15.15.15.15.15.15.15.15.15.15.15.15.15.15.15.15.15.15.15.15.15.15.15.15.15.15.15.15.15.15.15.15.15.15.15.15.15.15.15.15.15.15.15.15.15.15.15.15.15.15.15.15.15.15.15.15.15.15.15.15.15.15.15.15.15.15.15.15.15.15.15.15.15.15.15.15.15.15.15.15.15.15.15.15.15.15.15.15.15.15.1<	infe	17	.7198
15a	ling	21	11
1542	Sing anside ((in))	digaret (dip)	##i (dip)
Uppinters (dip)	12850	ling	Ting
Ting	ling	16	Disk-Validator
Alphacen Alphage	(dir)		Pept-Hadlen
CBILIPSING	Zing	ilegal (dip)	Ran-Randler
Diable_638	diamed.fust	ling	Ulibs (dip)
Diable Advantage	entrald.feat	.12	Ting
biable C-158	garant.foot		diskfort liteory
	apal.fest	Biruby (dip)	ices, ithrapy many
READ THREES THREE	SIS INCAL MESSI		

System (dir) B (dir) Trashcan (di	
Trashcan (di	9)
lev .	
.Singiree	
STEE: 299 bytes	PROTECTION: PRICE
DII	TYPE CONCEL
ويستعدان أكف	
	singtree STE: 299 bytes

ZING!'s File System Window (top) displaying one page of a directory tree, and File Information Window (bottom). READER SERVICE NO. 293

If you have difficulty remembering Hot Key assignments, concentrate on F10. It will bring up a table of all the Hot Keys. Functions associated with F2, F6, and F8 correspond to AmigaDOS' NEWCLI, DISK-COPY, and FOR-MAT commands.

Featured This Month:
ZING!53
Chessmaster 200056

In addition to the above Hot Keys, the combination of the right Amiga key and the Delete key will disconnect ZING! entirely. This will result in the simultaneous removal of the small CLI window associated with ZING! The constant presence of this small CLI window serves as a reminder that ZING! is available.

If you have difficulty remembering trivia such as Hot Key assignments, you need only concentrate on one, the Fl0 key. This will bring up a table of all the Hot Keys. The functions associated with keys F2, F6, and F8 correspond to the AmigaDOS NEWCLI, DISKCOPY, and FORMAT commands with some improvements. For example, F8 invokes the *ZING!* format window which prompts you for all the proper parameters.

The F3 key saves the foremost screen to the disk in IFF format. A SAVE TO IFF window is automatically displayed when this function is activated. The current version of *ZING*! does not save HAM files properly. The F4 dumps the foremost screen to the printer. Three sizes of printouts are provided. The SCREENDUMP Output Window reappears after each dump to permit multiple copies.



AHOY! 53

🕻 www.commodore.ca



A SPECIAL OFFER TO AHOY! READERS

With your FREE QuantumLink Starter Kit you can connect to a useful and fun online network at a very affordable price. QuantumLink will help you get the most out of your Commodore 64[®] or 128[™]. Here's how.

The ONLY official Commodore supported online service.

You'll have access to Commodore services including a hotline for getting fast answers to your questions from experts, online information, user group support, and "live" conferences and forums with Commodore engineers and experts. Because QuantumLink is specially designed for Commodore users, all the services are carefully selected to be of interest to you.

Hundreds of exciting services.

Get over 4,000 Commodore software programs. Play games with people from all over the country, including soon-to-be-released Lucasfilm's Habitat[™]. Preview "hit" software before you but it. Book travel reservations, and much, much more!

Easy to use AND affordable.

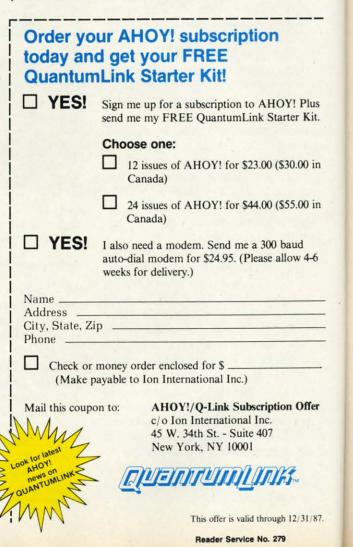
With QuantumLink, you don't have to memorize any complicated commands. Colorful menus and help screens make it very easy to connect to and use QuantumLink.

And QuantumLink is the lowest priced full-service network. For only \$9.95 a month you can access a wide range of services including up-to-the-minute news, the Grolier's Academic American EncyclopediaTM, entertainment news and features as often as you like



— for no extra charge! Special "Plus" services cost only 6 cents per minute. But your first hour of "Plus" time every month is FREE. No surcharges for communications or 1200 baud access either!

Habitat: " and c 1986 Lucasfilm Ltd. All Rights Reserved. Used Under Authorization. **Get a 300 baud auto-dial modem for only \$24.95!** To use QuantumLink you'll need a modem. You can now get a 300 baud auto-dial modem from QuantumLink at a special low price of \$24.95! Just use the order form below.



www.commodore.ca

If the Amiga is left unattended for more than five minutes, ZING! will automatically dim the screen. A touch of any key or the mouse will restore the display. Each invocation of the F5 Hot Key will increment the timer by two minutes. There is no way decrement the timer.

For those of you who may doubt that the Amiga is a multitasking machine, ZING! provides the definitive truth. Just invoke Hot Key F7 and you will be provided with the ZING! Task Monitor Window. This dynamic display shows the constantly changing status of all the tasks currently running as

CLIMate versus ZING!

Some comparisons are fairly obvious. For example, ZING! is twice the price of CLIMate. Other comparisons are far more subtle. For example, does ZING! offer at least twice the power or utility of CLI-Mate? The answer to this question is a qualified yes, as it depends on the value you place on the additional features provided with ZING!

As can be seen from the accompanying screen photographs, CLI-Mate is the prettier of the two programs. Then again, beauty is in the eye of the beholder. We also feel that for the functions common to both programs, learning to use CLIMate will be easier than learning to use ZING! CLIMate's graphic display was so simple to comprehend that the manual was nearly superfluous.

For file display ZING! is the clear winner, as it automatically pauses after each screenful of data. In addition, ZING!'s print spooler will contribute to your productivity. The print spooler runs in the background, letting you carry on with other tasks. On the other hand CLI-Mate offers the ability to display IFF graphics files, a feature which ZING! lacks. However, ZING! does have the ability to snatch the foremost screen and save it to disk as an IFF file. ZING! also provides a built-in screen dump with a choice of three printout sizes.

The ZING! File System Window is far more versatile than what CLI-Mate has to offer. Entire directory trees may be displayed on multiple pages. On the other hand, CLIMate offers two windows for the source and destination disks. This makes it very easy to specify source and destination files and directories by simply pointing and clicking with the mouse. In general ZING! will require more keyboard activity than CLIMate.

The basic disk management, the ZING! File Info and Show Devices functions provide more information than CLIMate's file size and remaining disk space windows. Of course, most of the time all you are really interested in is whether or not there is room for another file on the destination disk. This information is automatically provided by CLI-Mate right where you want it. ZING! makes you work a bit to obtain disk and file statistics.

We were able to avoid the need to decide between the two programs by simply booting both up at the same time. As competing products, CLIMate and ZING! multitask with each other just fine. The only disadvantage to this approach is the near maddening proliferation of 'fastdir' files (from CLIMate) and 'Zing' files from ZING! all over the destination disk. Well, at least ZING! lets you turn off the darn things. ZING! will also let you erase both the 'Zing' files and the 'fastdir' files. while CLIMate will not display its own '.fastdir'.

In general, for most basic disk maintenance, we preferred CLIMate in spite of some of its limitations. In particular, CLIMate is very handy for organizing graphic data disks. Also, CLIMate tends to run faster, as all of its functions are normally in RAM:. To get the same speed with ZING! you will have to transfer all its files to RAM:. On the other hand ZING!, being diskbased, normally requires less system RAM: for its operation.

For the really big file maintenance jobs, ZING! is the clear winner. The directory file tree structure option is hard to beat for this application.

well as the stack pointer. Of course you will have to memorize the ROM Kernal Manual and be blessed with lightning fast reflexes to properly utilize this data. Nevertheless, multitasking doubts will be dispelled.

MIGA

The File System Window, which is invoked by the F1 key, is what ZING! is really all about. The File System Window bears a passing resemblance to a spreadsheet. When activated it will display the root directory of the current disk. If this directory contains fewer than 20 files and directories, they will appear in a single listing the full width of the screen. The listing may be broken up into a grid with up to four columns which can display up to 100 names. With four columns on the screen, there is not enough space for the longer file names to appear. ZING! flags these names by highlighting their first character. If more than 100 files exist, additional pages are filled as required. A gadget at the top of the window lets you flip through the pages.



🕻 www.commodore.ca

Virtually every AmigaDOS command that has anything to do with disk and file maintenance is available in the File System Window. All commands which require the user to input data bring up custom windows to simplify the task. Whenever possible, default data is provided in the window. Most common values, such as device names, may be changed by pointing and clicking the mouse. Ten of the more popular commands are listed along the bottom of the File System Window along with a corresponding function key. These may all be accessed by pointing and clicking or by pressing the appropriate function key. The default values

quate to display the contents of an 880K floppy disk, but may pose a problem for multimegabyte hard drives. The ability to display the entire directory tree structure, combined with mouse selection of files, results in a very powerful file maintenance tool. Each directory and file name in the tree display is preceded by a two digit number indicating its hierarchical position. For example, all directories and files in the root directory are preceded by 00. Files at the first directory level are labeled 01 and so on.

File System Window operations are greatly speeded up with the .Zing file feature. .Zing files are simply a sorted

DISK

Instal

SYSTEM

ign Symb

itor Tasks

ZING! FILE SYSTEM WINDOW MENU BAR

OPTIONS **Jpdate Di** rent Dir Change Dir Next Page us Page to Dun/Batch **Zing Files**

- 914	
ECTION	FILES
ect All	Delete
solect	Copy/Move/Merg
Pattern	Displa
	Print Spo
	File In
	Display File

for these ten commands may be changed by using the F9 Hot Key. Note that the Hot Key functions are still available in the File System Window.

SEL

U.

All of the File System Window commands are available in the top bar menu. A complete tabulation of the File System Window menu bar is shown above.

Embedded in the File System Window's drag bar are three handy gadgets. The leftmost gadget displays the date and time. The center gadget normally displays the name of the current disk or directory. When this gadget is activated, it briefly displays the number of files and their total number of bytes followed by the free system RAM. The rightmost gadget is the display page flipper and page counter. The File System Window is always the full width of the display. The height of the window may be changed. If the window is shortened, the right side becomes a scroll gadget as required. Note that ZING! requires the 80 column display mode.

The File System Window is not limited to the display of a single directory. An entire file tree, containing up to 100 directories and 500 files, can be displayed. This should be more than adelisting of all the directories and files in a directory. Whenever ZING! enters a new directory it will automatically create a .Zing file for it. This feature may be disabled when the .Zing files are not wanted or if the disk is getting full. ZING! is not fooled by .Zing files which are not up to date, as the disk is always checked when first logged in.

Overall we found ZING! to be a fast and powerful utility for disk file maintenance on the Amiga.

Meridian Software Inc., P.O. Box 890408, Houston, TX 77289-0408 (phone: 713-488-2144).

CHESSMASTER 2000 Software Toolworks Amiga (512K) Disk; \$49.95

A dramatic, lovely drawing of a wizard fills the screen after the program autoboots. His fingertips hover over the ornate chess pieces as his gaze transfixes the computerist.

"I am the Chessmaster," the venerable sage intones in the Amiga's best voice synthesis. This magnificent curtain-raiser is entirely appropriate for the most colorful, visually appealing, and feature-laden computer chess program yet published.

Chess and computers go back a long way, to a time before the dawn of the home computer era. When scientists first began to open the world of microprocessing after World War II, they often picked chess as a perfect way to demonstrate the logic processing capabilities of the "electronic brains."

Many have nurtured the dream of an artificial intelligence device which plays chess. Centuries of scholarly analysis have endowed chess with more intellectual clout than any other game. Computer enthusiasts and chess lovers assert that the development of a chess machine capable of holding its own against a human Grandmaster would constitute a significant milestone in computer history.

In 1987, that goal is still a dream. The most powerful computer chess programs give a typical Expert tournament player a tussle, but the superstars of the 64-square arena can still beat any automated pawn-pusher.

A sticker on the package of Chessmaster 2000 proclaims it the winner of the 1986 U.S. Open Personal Computer Chess Championship sponsored by the United States Chess Federation. This supremacy, though it surely warms the hearts of the folks at Software Toolkits (and its distributor, Electronic Arts), doesn't really define the primary value of this outstanding oneor two-player chess program. Very few players ever rise to the rarified level of Master or Grand Master. Grand Master tournament chess is as much intuitive art as logical exercise, a discipline far removed from a quick match at the high school chess club. A program which is fun to play has more practical relevance to most computerists than one which competes at an awesome skill level. In other words, features are worth more than sheer playing power to most computer chess players.

Computer chess possesses several big advantages over the non-electronic version of the game. The most compelling is that the computer relieves the chronic shortage of human opponents which besets most chessists. It doesn't even gloat when it wins.

Another plus is that programs like Chessmaster 2000 can provide opposition geared to the computerist's own ability. Chessmaster 2000 boasts 12





skill levels. The program thinks for 10 seconds at the lowest setting, 10 hours at the highest. So, *Chessmaster 2000* can guarantee almost anyone a competitive game.

The user can further modify the difficulty setting, by selecting the "easy" mode on the "Play" menu. This removes the program's ability to think ahead, which makes the machine easier to defeat at any given skill level.

Even the lowest setting might overwhelm a total novice, so the pull-down "Playing" menu also includes "newcomer style" for those who barely know a gambit from a checkmate.

Typical of this marvelous disk's features is that it lets the computerist set the robot player's overall style. "Normal" mixes the best moves with random ones, "Best" causes the computer invariably to choose its strongest move, and "Coffeehouse" forces the robot foe to move with unpredictable abandon.

Art Huff's graphics are praiseworthy. The chessboard and pieces are certainly the most beautiful found in any chess program, and the "Board" menu permits some eye-pleasing variations.

Toggling between two dimensions and three enables the user to study the position from overhead or see a perspective drawing of the checkered battlefield. It's possible to look at the board from any edge with the "rotate" option.

Clicking choices on the "Board" menu with the mouse can change the color of the pieces or the board, give the onscreen equipment a wood or metal sheen, or add helpful grid coordinates. The program can save customized Toggling between two and three dimensions in Chessmaster 2000 enables the user to study his position from overhead or see a perspective drawing of the battlefield. READER SERVICE NO. II2

color settings for later reuse.

Naturally, *Chessmaster 2000* has all the move-related options which have become standard on programs of this type. Selections on the "Playing" menu let the user force the computer to make a specific move, take back the last previous move, replay a previously retracted move, save a game, load a previously saved game, or shut off the program's extensive "book" of time-tested opening strategies.

These features, combined with the "Display" menu choices and the "Analyze a game" function, make *Chess*- *master 2000* a powerful tool for learning how to play better. Beginners will find the "show computer thinking" and "show best variation" options particularly helpful in this regard.

Another source of instruction is the library of 100 classic chess matches. Most of the great masters are represented in the collection, which also includes a faceoff between *Chessmaster* 2000 and *Sargon III*.

Documentation thoroughly covers the subject with a six-page folder and a 20-page booklet. The former covers operation of the program; the latter focuses on the library of games, rules of chess, and historical background.

When computer pioneers imagined playing chess against the machine, *Chessmaster 2000* is what they had in mind. It is, literally, a dream come true for chess-loving Amiga owners.

Software Toolworks, 9713 Santa Monica Blvd., Suite 214, Beverly Hills, CA 90210 (phone: 213-278-8450).

-Arnie Katz

Next month's Amiga reviews:

- Marauder II
- GFL Football
- Championship Baseball



BACKUP PROTECTED SOFTWARE FAST.

From the team who brought you Copy II Plus (Apple), Copy II PC (IBM) and Copy II Mac (Macintosh) comes a revolutionary new copy program for the Commodore 64/128 computers.

- Copies many protected programs – automatically. (We update Copy II 64/128 regularly to handle new protections; you as a registered owner may update at any time for \$15 plus \$3 s/h.)
- Copies even protected disks in under 2 minutes (single drive).
- Copies even protected disks in under 1 minute (dual drive).
- Maximum of four disk swaps on a single drive.

Includes fast loader, 12-second format.

Requires a Commodore 64 or 128 computer with one or two 1541 or 1571 drives.

Call 503/244-5782, M-F, 8-5 (West Coast time) with your we fin hand. Or send a check for \$39.95 U.S. plus \$3 s/h, \$8 overseas.

\$39.95

Central Point Software, Inc. 9700 S.W. Capitol Hwy. #100 Portland, OR 97219

Central Point Software

Backup utilities also available for the IBM, Apple II, Macintosh and Atari ST. This product is provided for the purpose of enabling you to make archival copies only.

Reader Service No. 110

DATA CREATOR For the C-64 and C-128 By Shawn K. Smith

f you have ever gone through the process of creating data statements for your sprites, custom characters, or machine language programs, then you know how time consuming and involved this gets. *You* must PEEK the memory locations and enter the numbers into lines of data, while at the same time remembering to include those commas (not periods) and hoping that you are fortunate enough, at least this time, to enter the current values, as the stiffness in your neck refuses to cease. Involved? You bet! I remember telling myself many times that there must be a better way. And *Data Creator* is that way! Versions for the 64 and 128 are described separately below.

DATA CREATOR 64

Data Creator 64 is a 192 byte machine language utility for the Commodore 64 that will eliminate all of the abovementioned headaches associated with creating data statements for your work. Type in the program and save a copy before running it. When the program is run, the ML code will be POKEd into the cassette buffer starting at memory location 828. If an alternative location is desired, change the value of S (at the beginning of line 110) to a suitable starting address. Once the utility has been POKEd into memory, you can load and run other programs, provided that they do not overwrite the area of memory used by *Data Creator 64*.

The data to be converted must be in the computer's memory and the following statement issued:

SYS utility starting address, starting line number, beginning memory address, ending memory address, number of values per line.

Utility starting address is the value of S when *Data Creator 64* was run. Starting line number is the first line which should contain data. (Increments of 10 are added as necessary.) Beginning and ending memory addresses are self-explanatory. Number of values per line means how many memory location values are supposed to occupy each line of data.

As an example, consider the following:

SYS 828,500,51000,51025,8

In this case, the utility starts at 828. The data should start at line 500 (the next will be 510). And the 26 memory lo-

cations between 51000-51025 are to be used with 8 values per line. As your data statements are being created, the lines that are produced will appear on the screen. *Data Creator* merges the lines. In other words, if your program contains the same line number that *Data Creator* is producing, the old line will be replaced. *Data Creator* leaves it up to you to insert the necessary FOR/NEXT loop to POKE the data back into memory.

Data Creator incorporates a machine language version of the dynamic keyboard technique. While the data is being created, the utility changes the IMAIN vector at (\$302-\$303) to point to itself. This vector is not affected by the RUN STOP/RESTORE combination. Therefore, don't press RUN STOP/RESTORE during the creation of the data statements. Should you wish to stop the process, just press the RUN STOP key.

DATA CREATOR 128

Data Creator 128 is similar to Data Creator 64. But several features have been added. For example, you can have the data converted into hexadecimal or decimal numbers, you can choose the desired BASIC bank number, and the ability for zero suppression has also been added. While entering the program, pay close attention to the data statements which contain the ML code for the program. (By the way, the data statements in the loader were created with Data Creator 128.) After entering the program, save at least one copy before running it.

When you are ready to use the program, load and run it. The loader will store the ML code into RAM beginning at the address indicated by the variable S in line 120. This may be changed to reflect an alternative starting address, e.g.: S=DEC("B00"). Once the data has been POKEd into memory, you will be reminded of the SYS to engage it. Now, make sure the information to be converted into data statements is resident, loading files if necessary. Activating *Data Creator 128*, using the SYS command, presents you with the following message:

SYNTAX: LINE#, BEGIN, END, BYTES, BNK, FORMAT

As you can see, you are given six parameters to consider, all of which are separated by commas. The first three are mandatory, while the last three are optional. Below is an explanation of each parameter followed by examples.

Line#: The first line to be used to store the data statements on. The next line (if needed) will be 10 more than the previous, etc.

Begin: The first location to have its value converted into data statements.

End: The last location to have its value converted into data statements.

Bytes: Number of values to place on each line. Default is 15.

Bnk: BASIC BANK number which contains the data (0-15). Default is 15.

Format: Use zero (0) for hexadecimal numbers or one (1) for decimal numbers. Default is 1 for decimal.

Let's assume, by way of example, that we've created eight sprites using the built-in sprite editor and are ready to convert them into data statements to be included with a BASIC program in memory. Engaging the utility and entering

400,3584,4095

issues

issues

8909.

creates the data statements starting at line 400, from addresses 3584-4095 with 15 decimal values on each line using BANK 15. Entering

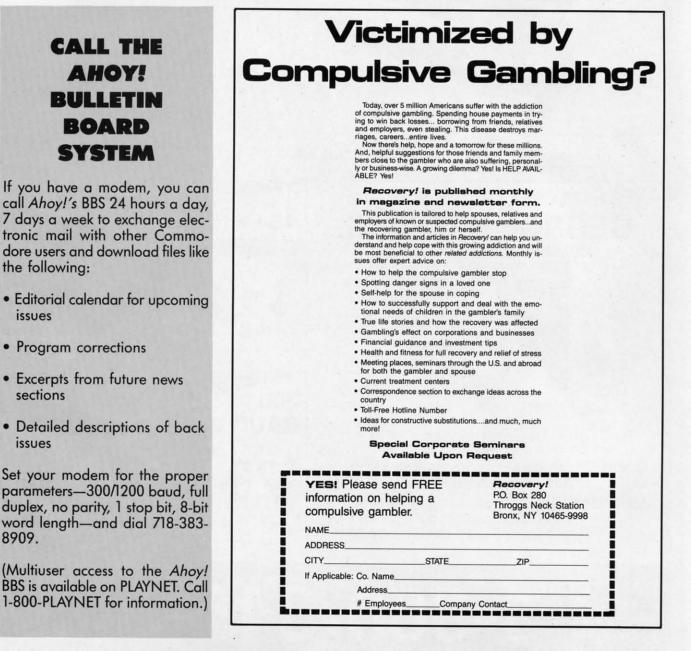
400,3584,4095,10,0,0

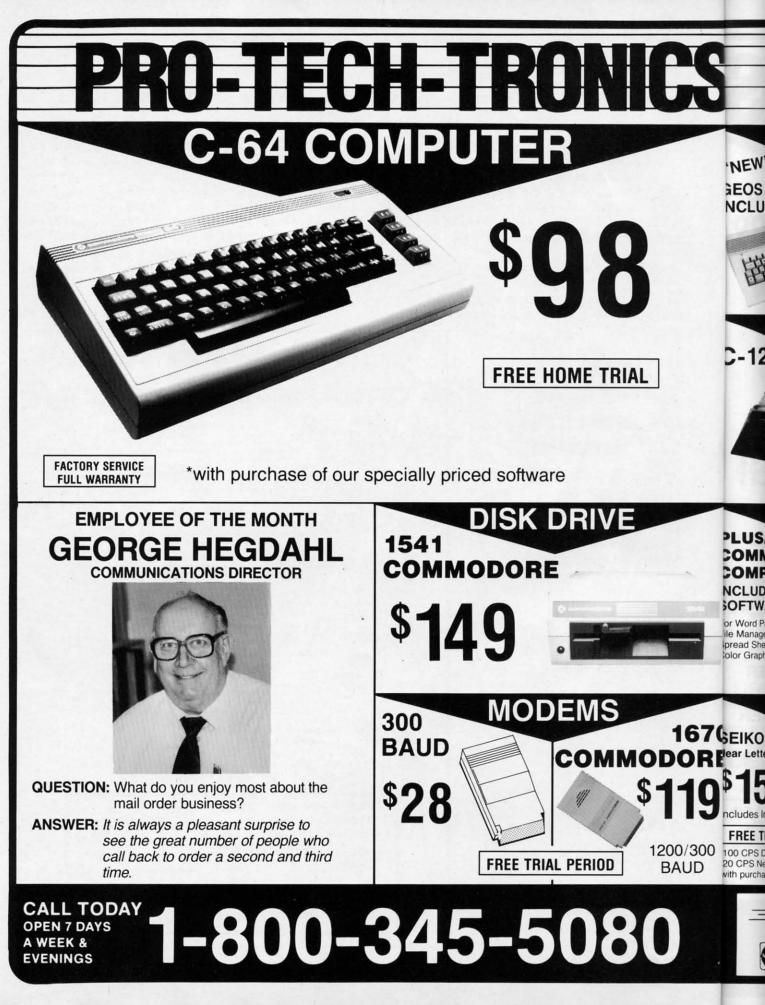
puts 10 values per line, using BANK 0 and hexadecimal numbers.

There are two other features which can be controlled by the BASIC loader. These are the line increment and zero suppression. The variable INC in line 120 is set for an increment of 10. Use another value for a different increment. The variable ZS (same line) determines if zero suppression is allowed. Any non-zero value indicates zero suppression. For instance, the numbers zero and nine will be displayed as 000 and 009, respectively, when converted; with zero suppression, the same numbers become 0 and 9.

I'm not pretending to be a dentist, but I'm confident that after one use you'll agree that Data Creator does fill a gaping cavity in your Commodore.

SEE PROGRAM LISTINGS ON PAGE 97





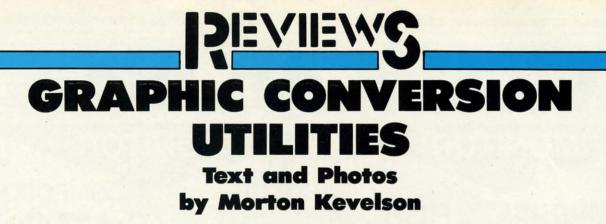
C-www.commodore.ca





C-www.commodore.ca





xperienced C-64 graphics artists have long realized that there is no "ideal" graphics package or display format for the C-64. Instead, all the display formats have merits for particular applications. In addition, the competing graphics packages very often complement each other with their various functions. Most C-64 graphics artists find themselves using several graphics programs for their work.

In the ideal world, all graphics programs would use the same data file format. This would allow an image created on one package to be loaded into and modified by another package. The artist would then be able to utilize the best features of each package in the creation of his images. For the Amiga, such a uniform file format exists as the IFF standard developed by Electronic Arts. Unfortunately for C-64 users, no such standard exists.

For C-64 hackers, the absence of a uniform graphic file format has never presented an obstacle. For the rest of us, we look for a graphics conversion utility to do the work. Non-artists will also benefit from effective conversion utilities. The most popular C-64 programs such as *Print Shop* and *GEOS* make the application of quality graphics available to those who have little artistic talent. Since vast graphics libraries for the C-64 exist, there are many applications for graphics conversion utilities.

To better understand the capabilities and the limitations of the 64's graphic display modes, as well as just what is possible with the graphics conversion process, we have provided a bit map graphics tutorial starting on page 41 of this issue. We suggest that you review this tutorial along with its accompanying program in conjunction with this collection of reviews.


Icon Factory's menu screen is a graphic representation of a multistory factory. Most functions are selected from a set of six windows that open one at a time. A central window indicates the functions of all the others. READER SERVICE NO. 274

There are several modes of graphic conversion that will concern us on the C-64. These can be broken down into the broad categories of Bit Map Manipulation and Icon Manipulation.

Bit Map Manipulation

This category deals with the conversion of files which contain the data for a complete bit map display. With the advent of *GEOS*, this category is also concerned with images composed of more than a single 8K bit map. Within this category we can establish the following graphic conversion functions:

1. File conversion for identical display modes – This is the basic graphic conversion function. The files generated by a graphics package using a particular display mode are converted to the file format of another package using the same display mode. For example, multicolor bit mapped images are created by Koala Painter, Paint Magic, Blazing Paddles, and Picasso's Revenge (formerly Peripheral Vision). Highresolution bit mapped images are created by DOODLE!, Flexidraw, Cyber Video, and the Screen Magic portion



of Print Shop.

Image conversion within a selected display mode can be complete with the source and destination files containing the same data. However, limitations do exist. For example, in multicolor mode Picasso's Revenge always uses white as the screen background nybble while Koala Painter permits the use of any of the 16 colors. In high-resolution mode Screen Magic files contain no color information whatsoever (black and white are always assumed), Flexidraw files contain limited color data in a separate file, and DOODLE! files contain complete color data. Conversion between these file formats requires additional intelligence on the part of the conversion program to achieve satisfactory results. In general, conversion from a file format with partial bit map data to one with complete bit map data will result in identical images. Going in the other direction may require some compromises.

2. File conversion across display modes—This involves the conversion of a file format which is in multicolor mode to a file format which is in high-

hoy!DISK

Why type in the listings in this month's Ahoy! when we've done it for you? All the programs in this issue are available on the current Ahoy! Disk for \$8.95. Isn't your time worth more than that?

Use the coupon at the bottom of this page to order disks for individual months, a disk subscription, or the special anthology disks described below.

(You can also subscribe to the Ahoy! Disk Magazine-BEST UTILITIES II disk and magazine packaged together at a spe-

cial reduced rate. See the card bound between pages 66 and 67.)

BEST OF '84 Address Book (3/84) Air Assault (5/84) Alpiner (6/84) Checklist (7/84) Construction Co. (12/84) Emerald Elephant (10/84) DOS (9/84) Lawn Job (10/84) Lunar Lander (4/84) Math Master (5/84) Micro Minder (8/84) Multi Draw 64 (1/84) Name That Star (4/84) Post Time (6/84) Salvage Diver (9/84) Space Lanes (VIC) (3/84) Space Lanes (64) (3/84) Space Patrol (12/84) VIC 40 (10/84)

BEST OF '85 Ahoy! Dock (9/85) Auto Line Numbers (3/85) Directory Manipulator (12/85) File Lock (9/85) Fontasia (2/85) Futurewar! (2/85) Gameloader (12/85) Home Budget (3/85) Jewel Quest (12/85) Jewel Quest (12/85) Lightning Loader (11/85) Midprint (1/85) Music Tutor (1/85) Selmon Pun (sleet Salmon Run (3/85) Screen Dump (8/85) Telelink (2/85) Tile Time (5/85)

BEST OF '86 Disk Cataloger (8/86) Dogcatcher (9/86) Fidgits' Music School (7/86) Flap! (8/86) Guardian (11/86) Head to Head (2/86) Highlight (8/86) JCALC (4/86) Meteor Run (8/86) Meteor Hun (0/00) Mine Canyon (9/86) Mountaineer Mack (10/86) Star Strike (6/86) Step On It (8/86) Syntax Patrol (9/86) Teleporter (11/86) 1541 Alignment Check (2/86) Tenpins (11/86)

BEST UTILITIES

Auto Append (7/85) BASIC Trace (4/85) Base Conversions (9/84) Commodore Font Editor (5/85) Booter (4/85) DOS (9/84) Fastnew (9/85) Formatter (8/85) Lucky Lottery (7/85) Maestro (10/85) Micro Minder (8/84) Printat (7/85) Screen Bit Dump (6/85) Screen Magic (6/85) Start & End File Address (9/85) Two Column Directory (5/85) Windows (8/85) 1541 Cleaning Utility (10/85)

Alarm Clock (1/86) BASIC Relocator (1/86) Bigprint (5/86) Chrono-Wedge (4/86) Disk Checkup (10/86) Failsafe (5/86) Long Lines (11/86) Programmer's Aid (3/86) Quick Change (10/86) Reversed Remarks (7/86) Screen Sleuth (7/86) Screen Window (4/86) Speech64 (9/86) The Editor (12/86) Trackdown (6/86) Very-Able (3/86) 128 to 64 Autoboot (10/86)

BEST GAMES

Construction Co. (12/84) Alpiner (6/84) Disintegrator (8/85) Dragon Type (9/85) Duck Shoot (6/85) Emerald Elephant (10/84) Gators N Snakes (8/85) Gravinauts (10/85) Lawn Job (10/84) Mystery at Mycroft Mews (10/85) Name That Star (4/84) Peet Time (6/84) Gators N Snakes (8/85) Post Time (6/84) Salvage Diver (9/84) Script Analysis (7/85) Space Patrol (12/84) Tile Time (5/85) Wizard of Im (7/85)

BEST GAMES II Actionauts (4/86) Air Rescue (4/86) Brickbusters (3/86) Crabfight (2/86) English Darts (5/86) Got a Match? (6/86) Haunted Castle (1/86) Head On (7/86) Knockout (1/86) Micro City (12/86) Minotaur Maze (12/86) Penguins (10/86) Ski Folly (5/86) Star Search (5/86)

Swoop (4/86) The Last Ninja (9/86)

BEST C-128

Ahoy!Term (3/86) Dark Fortress (1/87) Extended Background Mode (4/87) Dual Dump (9/86) Infoflow (4/87) List Formatter (4/87) More BASIC 128 (2/87) Nebergall Run (7/86) Planet Duel (4187) Queen's and Bishop's Tours (6186) Rescue 128 (3187) The Milet (40186) Planet Duel (4/87) The Artist (12/86) Variable Manager (9/86) 128 to 64 Autoboot (10/86) Wordcount (7/86)

We've collected Ahoy! 's best programs onto the Anthology Disks described here. Please note that many of these programs will be unusable without the documentation printed in the issues of Ahoy! listed in parentheses.

CANADA ELSEWHERE In Canada add \$2.00 per iss	and the second se		IGLE ISSUE AND SUB age and Handling Included)
\$ 12.95 \$ 13.95 and Canada add \$4.00 per \$8.95	12.95 \$ 13.95	\$ 8.95 \$ 12.95	uly '87 Ahoy! Disk
\$ 99.95 \$124.95 . \$8.95 .	99.95 \$124.95	\$ 79.95 \$ 99.95	-Month Disk Subscription
\$179.95 <u> </u>	6179.95 -	\$149.95 \$179.95	-Month Disk Subscription
Ion International 45 West 34th St New York, NY 10			est of '85 Best Utilities II est of '86 Best Games est of C-128 Best Games II
		ADDRESS	VISA Z
STATE ZIP	STA	CITY	Accepted

resolution mode, or vice versa: for example, the conversion of a *Koala Painter* file which uses the multicolor display mode to a *DOODLE!* file which uses the high-resolution display mode. This type of conversion can be accomplished with varying degrees of success depending primarily on the color content of the original multicolor file and the degree of detail in the original highresolution file. See A C-64 Bit Map Graphics Tutorial on page 41 for a detailed discussion of this subject.

Programs which convert across display modes must have substantial intelligence to achieve a satisfactory result. This intelligence would involve the manipulation of the bit map and color data to preserve the appearance of the image. Programs which convert multicolor to high-resolution by simply stripping away the excess color data or the reverse by just tacking on 1001 bytes of default color data will at best achieve a converted image which resembles the original in form but not in content. At worst the results may be useless.

3. Printerizing conversions-This

type of conversion strips away all color data from the original file, leaving only an 8K bit map. In the process the original colors are examined and the final bit map contains patterns which correspond to the intensity of the original colors. The purpose of this conversion is to allow a simple bit map dump to a black and white dot matrix printer which generates a gray scale image corresponding to the tones of the original colors.

4. Command file conversions – Command file images contain the drawing steps used to create an image rather than the actual bit map and color data. Examples of these files are those created by *Designer's Pencil* and *Graphics Magician*. To properly handle command files the conversion program must recreate the algorithms used by the original package in order to restructure the bit map from the information contained in the command file. To date we have not seen any utilities which perform this function.

5. GEOS file conversions – GEOS image files are actually extended high-

THE LOWEST THE BI PRICES SERVI	ELECTRO	NIC ANE + U	HONE INES 10-6 E.S.T. IPEN M-F
	-9994 • P.O. Box		
Cacommod	ore software	SOFTWARE	SOFTWARE
HARDWARE	ACE OF ACES	GEOS	CHAMP WRESTLING 18.95
SAC 64k COMPUTER 159.99	HEART OF AFRICA	PRINT SHOP	MARBLE MADNESS
28C 128k COMPUTER 229.99	ONE ON ONE	BUSINESS FORM	LORDS OF CONQUEST 24.9
1541C DISK DRIVE 179.99	FLIGHT NIGHT	SHOP	SKY FOX
1571C DISK DRIVE	TOUCH FOOTBALL	NEWSROOM	BARD'S TAIL 24.9
802C MONITOR	KARATE CHAMP	MACH 5	ONE ON ONE 11.9
902A RGB MONITOR 279.99	SILENT SERVICE 18.99	MACH 128	MAIL ORDER
702 MONITOR	TAG TEAM	FAST LOAD	MONSTER
And and a second s	WRESTLING	TURBO LOAD & SAVE 17.99	ACE OF ACES 18.9
COMPUTER ACCESSORIES	LEADER BOARD	WORD PRO	ARCTIC FOX 24.9
1351 MOUSE	GUN SHIP	W/TURB0	KILLED UNTIL DEAD 18.9
128k UPGRADE	SUBLOGIC FOOTBALL 29.99	WORD PRO	HIGH ROLLER 18.9
MESSENGER MODEM 34.99	SUBLOGIC BASEBALL 26.99	128 W/FILE	AMERICA'S CUP
VATEX 1200 MODEM 79.99	UP PERISCOPE 18.99	SPREADSHEET	TOUCHDOWN
AVATEX 1200HC	SUB BATTLE	FILE PRO 64	FOOTBALL
MODEM	GAME STAR	POWER C	VCHI MATA JUDO 18.9
(ETEC JR	BASKETBALL	PAPERCLIP W/SPELL 28.99	FIST
ETEC SR	TENTH FRAME	SUPERBASE 64 49.99	PARALLAY
PRINTERS	SPY VS SPY	SUPERBASE 128 59.99	FLIGHT SIM. II
TAR NX10	KARATEKA	POWER ASSEMBLER 29.99	SILENT SERVICE
TAR NX10C	COMMANDO	POCKETWRITER 64 27.99	LEADER BOARD
ORTIS DM 1310	AUTODUAL	CERTIFICATE MAKER 28.99	DEADLINE
(130CFS)	BARDS TALE II	DATA MANAGER 128	SATINS' HOLLOW 4.9
TAR POWER TYPE 179.99	CHESTMASTER	WORD MANAGER 128 39.99	RALLY SPEEDWAY 4.9
ANASONIC 1081i 189.99	2000	SWIFT CALC 128 39.99	HARDBALL
PANASONIC 1091i 259.99	FLIGHT SIM II	SWIFT TAX	MICRO LEAGUE
SEIKOSHA 1000 VC 179.99	JET	PAPERCLIP II	BASEBALL
(ETEC JR	SKY FOX	COPY II	SUPERBOWL SUNDAY 18.99
XETEC SR	ARTIC FOX	TOY SHOP	SUPERBOWL STATS 14.99

HOW TO ORDER: CASHIER CHECK, MONEY ORDER, MASTERCARD* OR VISA* (ADD 4% FOR CHARGE CARDS) ... NO PERSONAL CHECKS .. . NO C.O.D.'S ... SHIPPED U.P.S. .. ALL PRICES SUBJECT TO CHANGE WITHOUT NOTICE. SHIPPING: ADD \$3.00 ON ALL ORDERS UNDER \$100.00 ... ADD \$5.00 ON ALL ORDERS OVER \$100.00. ACTUAL FREIGHT CHARGED ON

MULTIPLE ORDERS. INTERNATIONAL: ACTUAL FREIGHT CHARGED ON ALL ORDERS OUTSIDE THE CONTINENTAL UNITED STATES INCLUDING A.P.O.

POLICIES: NO RETURNS WITHOUT A RETURN AUTHORIZATION ... NO RETURNS UNLESS DEFECTIVE. ALL DEFECTIVES WILL BE EXCHANGED ... NO EXCEPTIONS. PLEASE SPECIFY ... CALL OR WRITE FOR FREE CATALOG

CALL ELECTRONIC ONE (614) 864-9994 OR WRITE

Reader Service No. 289

resolution bit maps. A full size geo-Paint document is 640 dots wide by 800 dots long. The purpose of this large bit map is to create detailed images which may be used to fill an 8 by 10" printed page on a dot matrix printer. Thus a geoPaint document is actually equivalent to eight full C-64 high-resolution bit maps. Of course, it is impossible to display an entire geoPaint document on the screen at one time. In fact the actual image display area in geoPaint is substantially less than a 320 by 200 pixel bit map.

There are two ways to import and export C-64 bit map images into and out of GEOS. These are based on the two types of files in which GEOS stores its graphics. The Photo Scrap files are used in GEOS cut and paste operations. Their image content can be no larger than the visible display area of the geo-Paint work screen. Converting a Photo Scrap file to a high-resolution bit map such as DOODLE! format will result in an image which is less than the full size of the DOODLE! screen. Conversely only a part of a DOODLE! image may be converted to a Photo Scrap file.

The geoPaint document files, in GEOS tech talk, are known as Variable Length Indexed Record files (VLIR). The VLIR files are actually structured as a series of files linked by a table which is also stored on the disk. As such they resemble the Commodore's relative files. This type of file structure allows for rapid access to any part of a file without having to read through the entire file in order to find the segment of data you want. This permits geoPaint to rapidly scroll around the drawing page by fetching image segments from the disk without having to keep the entire picture in memory. VLIR files may contain the data for an entire geoPaint document, all 72,000 bytes' worth. Note that GEOS also employs three different types of data compression in order to minimize the size of the disk files and further speed up disk transfers.

Conversion from a standard C-64 high-resolution bit map to a *geoPaint* document is thus possible. The reverse process will require that a *geoPaint* document be broken up into bit map size segments (up to eight of them).

Icon Manipulation

Some applications utilize small portions of a bit map or icons. Probably the most well known package of this sort is Print Shop. Since icons are intended for printing on a dot matrix printer, they do not require any color data. Icon to bit map conversions involve only a small part of the entire C-64 bit map. In fact, up to nine Print Shop icons can be comfortably placed on a single high-resolution bit map screen. Conversion programs for icons should have the ability to select the portion of the bit map to be converted.

The Reviews

The following reviews include both recent packages as well as some older, but still useful, programs. Although we have presented the packages in the order of estimated overall utility for the majority of users, you should not count out the packages toward the end of the reviews. In fact, serious users may find that the capabilities of the more specialized packages are essential to their work. 🗆

ICON FACTORY Solutions Unlimited, Inc. **Commodore 64** Price: \$39.95

Fle

Pri

Bi

Com

Icon Factory is a multifunction graphics conversion utility for use on files created by some of the more popular graphics packages for the C-64. As a bit map manipulator the package will handle file conversion for identical display modes as well as across display modes. For GEOS users a separate Grafix-Link utility is included on the distribution disk. Icon Factory also manipulates the icons from Print Shop and PrintMaster, as well as photo files from Newsroom. A list of file formats supported by Icon Factory follows:

REVIEWS

the following in mind. The Print Shop format listed under the high-resolution bit map mode is the 8K bit map created by the Screen Magic portion of that package. This file structure is identical to those created by Flexidraw and Computereyes, with the possible exception of the file load address. These files consist of pure bit map data without any color. Flexidraw files may have an optional color file which accompanies the bit map file. The main Icon Factory program will not recognize the separate Flexidraw color file. A standalone FLEXI-TO-DOODLE utility is provided on the distribution disk to convert Flexidraw bit map with color files to the DOODLE! file format which may then be manipulated by the Icon Factory.

GEOS files are initially handled by the Grafix-Link utility which is also included on the distribution disk. Grafix-Link will actually read in the bit map files from all the high-resolution and icon/graphics formats in the above list. It will then save in any of the high-resolution formats. GEOS files may occupy up to four 8K bit maps. A special view mode lets you scroll around Grafix-Link's 32K working bit map to select the 8K segment to be saved. Of course, only a single 8K bit map may be viewed at any given time.

Of the files listed under the multicolor format, Animation Station and Blazing Paddles are identical. Koala and Supersketch files are also similar, differing primarily in the structure of the file name. The Billboard format refers to the Billboard Maker utility published by the same company. Billboard Maker is actually a graphics conversion utility in its own right and deserves consideration along with the other programs in this roundup. See our review of Billboard Maker in the April 1986

ICON	FACTORY FILE FORM	ATS
HI-RES OODLE! exidraw putereyes int Shop GEOS Uboard	MULTICOLOR Koala Super Sketch Animation Station Blazing Paddles Billboard	GRAPHICS Print Shop PrintMaster Newsroom

While perusing the above list, keep Ahoy! Note that, contrary to what we

READER SERVICE INDEX

Page	Company	Svc. No.
23	Abacus Software, Inc.	280
C-4	Access Software, Inc.	292
70	Acorn of Indiana, Inc.	286
10	ActionSoft	114
45	American Int'l Computer	290
47	Cabela's	272
57	Central Point Software Inc	
9	COMAL Users Group USA	
13	COMAL Users Group USA	
7	Commodore/Amiga	103
C-2	CompuServe	105
30	Computer Mart	283
31	Computer Mart	205
34	Computer Mart	290
C-3	Data East USA, Inc.	
13	Disk Publications	291
8		115
8 66	Dune Systems	107
	Electronic One	289
4	Emerald Component Int'l	104
5	Emerald Component Int'l	117
14	Emerald Component Int'l	278
48	Family Software	270
71	Free Spirit Software	287
70	Inkwell Systems	275
15	KFS Software, Inc.	284
26,27	Lyco Computer	298
53	Meridian Software Inc.	293
44	Mindscape	269
11	Montgomery Grant	282
47	Origin Systems	271
9	PC Fuel Co.	113
6	Precision Peripherals	297
60-63	Pro-Tech-Tronics	101
16-21	Protecto Enterprizes	300
54	QuantumLink	279
59	Recovery!	-
10	Rent-A-Disc	108
28	Roger Wagner Publishing	288
77	R.J. Brachman Associates	276
55	Soft-Byte	294
25	Software Discounters	294
57	Software Toolworks	
64	Solutions Unlimited	112
37	S & S Wholesalers, Inc.	274
42	TC Electronics	277
13		285
	Timeworks	116
51	Trans Com, Inc.	109
69	Utilities Unlimited	299
24	Wedgwood Rental	102
52	World of Commodore	111
68	Xetec, Inc.	273
8	Ahoy! Disk Magazine	_
10	Ahoy! Binders	_
12	Ahoy! Back Issues	
29	Ahoy! Access Club	
		270
54	Ahoy!/QuantumLink Offer	279
54 65		279 -

The publisher cannot assume responsibility for errors in the above listing.

said back then, the program does perform a shaded gray scale dump of a color image on a dot matrix printer.

While waiting for Icon Factory's lengthy boot up process, you will be treated to the image of an empty field upon which the factory will stand. The menu screen finally appears along with a jaunty tune. Solutions Unlimited goes all the way with the factory motif, as the menu screen is a graphic representation of an old multistory factory. The factory has three floors and an attic. Most Icon Factory functions are selected from a set of six factory windows which open only one at a time. The centrally positioned seventh window indicates the function of the other six windows.

At the very top of the screen, up in the clouds it seems, are the disk commands and Preference drop down menus. The former has two functions, display of the disk directory and the issuing of standard DOS commands. The latter lets you set some of the *Icon Fac*- *tory's* operating parameters. The choice of currently active factory window or menu is via the function keys. This graphic user interface seems somewhat cumbersome at first. A little practice is all it takes to become comfortable with it. However, the windowing interface is not as fast as command key driven operation could be.

The first option on the Preference menu is the Optimizer toggle. The Optimizer performs a smoothing operation on images which are blown up with the Enlarge function. This works by filling in adjacent pixels to reduce the staircasing or blocking effect which would otherwise appear on diagonal lines as they are enlarged.

The next function selects the type of overlay which will be performed when copying images or parts of images from one screen to another. These options are listed in the manual as Toggle, Permanent, and Cut-out. Logically speaking, Toggle performs an exclusive or, which sets a pixel only if the source

		xetec	\$59.9
	140		
Copyright (c) 1966 Xet	ec, Inc. All rights reserved		
	10 C		a land was
A pow	erful word processing	system for the Commod	lore 128
Include	s: • On screen status/he	elp display · 45 Fonts rea	dy to use
•	Font editor/creator inclu	ded • Foreign Language [Disk
		ONTMASTER 128, an e	
		its many different print style	
		newsletters and foreign lange	uages are just a few of
	re some of its capabilities:		
NOV		ION - USES HARDWARE KE	Y
		sing Features	
 45 + Fonts (inlcudes F 	nands make text editing a breeze Russian, Greek, Hebrew, Arabic)	Page number in decimal or Roman On screen underlining/highlightin	g of text blocks
Room for 9 SUPERFOR Text inemory approxim	nately 64k Bytes	 On screen status display, includin New font preview displays printer 	g pictures of fonts output on screen
Supports more than 10 B0 columns	0 printers	On screen bi-lingual editing Form letter/data merging	
PRG file merge File names can be pict	ad from disk directories	Multi-color help screens Right to left editing features for for	reign languages
4 keyboard macros Headers/footers		Loads in approximately 15 second New formatters for inserting graph	is with 1571 drive
	Printing Features	Setup Module	
• 50 + two-letter format controls		and the state of t	e in each user can select h
Fractional character spacing centering and right alignment	used on word wrap, justification,	Two system setups can be made preference of colors (screen, 1) (20 choices), and printer lover 100 c	text, cursor), printer interfac
Proportional spacing (user adjut Columnar printing (up to 4 colur		Font & Characte	
 Overlaying of 2 or more characters 	(for phonetic markings, diacritics, etc.)	Disk commands for maintenance of	0.0000000000000000000000000000000000000
 30 single keystroke text modifie Combine any or all of the follow 	ing effects: underlining (adjustable)	 Grid for character creation/editing (oystick, or light pen) 	(manipulated with cursor key
text - boldfacing - inversion (w)	in 50 line spacing sizes - condensed hite letters on black) - superscripts	. Editing commands include: Invert.	
(adjustable) - 3 text heights (mic	ro hormal-tall)	Character can be printed while edi	ting tiont creator only
Bauhaus	Futura	Monogram	Stencil
Broadway	Goodtype	News	Stop
Burgondy	Hairpin	Olde English	Tech
BUSORAMA	Italic	Pterrot	¥لبٽي يون
Celtic	Manhattan	Print	ΑΒΞΔΕΦΓΗ
GROSSFIRE	Mirror	SCALPE	11 P.
Freehand	actau".t	Bhadou	аБчДефгх
		and the second second	

Reader Service No. 273

or the destination image has a set pixel but not if both are set. Permanent is a logical or, which sets a pixel if either the source or destination pixels are set. Cut-out clears the area and performs a paste operation with a one pixel clear border around the overlayed image.

The following parameter sets the number and direction of the pixel addition for the stretch function. The stretch function is used when editing graphics to add from one to three pixels either horizontally or vertically. It has the effect of thickening the lines of an image.

The last parameter selects the type of *Print Shop* icon which the *Icon Factory* will recognize. *Print Shop* icons come in two formats, which can be readily distinguished by the size of their data files. The three-block icons are used for non-Commodore printers. The two-block icons are intended for the Commodore 1515/1525/MPS-801/MPS-803 line of printers, which have less resolution than most non-Commodore printers.

Icon Factory maintains as many as three simultaneous bit maps in RAM. The first of these is a temporary bit map or scratch pad upon which the various Icon Factory image operations are initially performed. The other two bit maps are considered "originals" by the program. After the completion of a bit map operation, which could be nothing more than a load from disk, you are asked if you wish to SET PICTURE ORIGINAL or SET GRAPHIC OR-IGINAL. The screen border turns yellow at this point, as the prompt is not always legible on the bit map display. You can always return to the menu screen by hitting N, or return to the image prior to the operation by hitting f5. This lets you experiment on the image while keeping the original intact until you achieve the effect you are looking for.

The Picture Original is a complete multicolor or high-resolution bit map image. The Graphic Original is an 8K bit map, without any color, which is used for the three icon file formats supported by *Icon Factory*.

The initial operating mode is either high-resolution or multicolor. This sets the type of file format the program looks for when loading a picture. You can toggle between modes by hitting the H or M keys. The simplest Icon Factory operation is to load in an image in one of the supported formats and save it back out in one of the other formats of the same mode. The Edit Picture menu lets you do much more.

The options in the opened Edit Picture window perform several types of operations on the entire image. These include a horizontal or vertical flip of the entire image, the logical inversion of every bit in the 8K bit map, and removal of all color data. The entire bit map, less color, can also be copied to the graphic bit map. The Crop function shifts the entire image, horizontally or vertically, in either single pixel or in eight pixel increments. The single pixel movements only shift the 8K bit map, leaving color behind. The image which is shifted off the screen cannot be recovered by shifting back. Of course none of the changes are made on the Picture Original until you approve them.

The Convert function lets you change a multicolor image to a high-resolution image or vice versa. Icon Factory optimizes these conversions by maintaining full color when going from highresolution to multicolor. The reverse procedure may require some compromises in the color transfer. In this case the two most "popular" colors of the four possible in an eight by eight pixel cell are used. Once an image is converted, it may be reconverted any number of times without any further image losses. Solutions Unlimited refers to their conversion algorithm as MRL for Minimum Resolution Loss.

The options in the opened Edit Graphic window add additional flexibility to Icon Factory's bit map manipulations. The Crop function includes a Capture Box which sets up two areas of the bit map for independent clearing. The Capture Box can be moved about the screen using the shifted I, J, K, and M keys. The size of the box can

also be changed using the unshifted keys. The Capture Box size and movement are based on increments of eight pixels.

The Enlarge function blows up the top left quarter of the graphic screen to full size. This function utilizes the Optimizer if it has been turned on in the Preference menu. The Optimizer performs intelligent smoothing as the image is enlarged by checking for and ignoring crosshatch patterns and perpendicular line intersections with two or more pixels on each leg.

The Overlay function pastes the entire graphic screen onto the picture screen. The logic used by the Overlay function is set on the Preference menu as described above. The Stretch function operates on the image inside the Capture Box. Pixels are multiplied by a factor of one to three in the horizontal or vertical direction according to the Preference setting.

Two types of reduction algorithms which do not appear on the menu are

UTILITIES UNLIMITED P.O. ROX 70 BRUSH PRAIRIE, WA 98606



VISA

PARAMETER **KRUNCHER**

Takes the protection out of Keymaster keys and Fast Hackem parameters and allows you to compile 600 keys and/or parameters on a disk.

Orders Shipped in 2 to 7 working days (206) 254-6530

C.O.D



LOCK PIK C64/128 (The Book)

Lock Pk 64/128 was put together by Utilities Unltd. as a tool for those who have a desire to find out how the heavy Hackers do it. This package includes:

1. Lock Pik book that gives you step by step instructions on BREAKING or backing up over 100 popular programs using Hesmon and Superedit. The instructions are so clear and precise that anyone can use it.

2. Lock Pick disk has Hesmon 64, Superedit, Disk Compare, Kernal Save, I/O Save, and Disk File log with detailed instructions on how to use these programs all on 1 disk.

3. We also have a limited supply of Hesmon cartridges that will be given out free while supply lasts.

think you will agree this is the best buy to come along in a long time, you get it all for \$29.99.

Reader Service No. 299

AHOY!

Cwww.commodore.ca

The Newest and Most Effective Parameter Copier to date, is now ready for shipping. Parameters R' Us, will ELIMINATE all the protection of the most popular and most protected software available for the C-64/128. Parameters R' Us is completely menu driven and easy to use by anyone.

9.99

FEATURES INCLUDE: works in seconds, eliminates protection, menu driven, works on 1541 and the 1571, copies made are fully compatible with 3rd party drives, and updated every 2 months. Now available for the Atari ST \$24.95



PARAMETERS R' US (10 pack)

PARAMETERS R' US

(100 pack)

The 10 pack is for those that can't wait 2 months for the next release of the next (100 pack). This package will be released every 1 to 2 weeks and will include those titles that were just released.



PARAMETERS R' US (GEOS pack)

This Parameter disk was designed just for GEOS and all its Utility packages. Not only will it eliminate the protection, but will also allow use of GEOS UTILITIES (desk pack, writers workshop, geo dex) with any GEOS that has been FIXED with this set of parameters.

69

provided in the Edit Graphic mode. These are accessed via the shifted and unshifted 1, 2, and 3 keys. Both reductions shrink the entire screen to the top left quarter. The first reduction function performs an overlay of the reduced screen onto the entire screen. The other is a pure reduction which clears the rest of the screen. The relative darkness of the reduction is controlled by the number key which is pressed.

The Save Graphic window lets a part of the bit map be saved as a file in one of the three icon formats. The Capture Box is used to select the portion of the bit map to be saved. The size of the Capture Box may be adjusted for *Newsroom* photos. *Print Shop* and *PrintMaster* icons will lose the bottom four pixels in the Capture Box, as these icons are not an integral multiple of eight bits high.

Icon Factory comes with a reasonably well organized 24-page manual and a couple of slips of paper which describe the latest additions to the pro-



gram. Additional documentation on the most recent changes is found on a disk file. A careful reading of the manual was required to discover all the program's features. Many options are mentioned only once in unexpected places. For example, the CTRL-P sequence, which generates a dump of the graphic screen to a 1525 compatible printer while in the Crop mode, and the use of the space bar to remove the set image prompt are only mentioned in the Hints section. Much of our initial confusion was dispelled when we realized that the manual consistently used Modify Graphic and Modify Picture to describe the Edit Graphic and Edit Picture window selections.

Overall Icon Factory does an excellent job of combining bit map mode conversions with icon conversions for the Print Shop, PrintMaster, and Newsroom programs into a single package. It provides the means to conveniently create icons for these programs by extracting portions of bit map images. The reverse process may also be performed, whereby icons can be overlayed onto full screen images. The program disk even includes several "background" scenes onto which you can place your favorite icons. The program is supplied on a copy protected disk. A single backup copy is \$10.

Solutions Unlimited, P.O. Box 177, Dobbs Ferry, NY 10522-0177 (phone: 914-693-7455).

GRAPHICS INTEGRATOR 2 Inkwell Systems Commodore 64 Price: \$29.95

Graphics Integrator 2 combines graphic file format conversion with a screen dump utility for black and white as well as color printers. The program is modular, with major functions loaded in as required. Graphics Integrator 2 leads the user via a series of menus through all of its operations.

Inasmuch as *Flexidraw*, Inkwell Systems' flagship product, is light pen driven, it comes as no surprise that *Graphics Integrator 2* accepts input from the Inkwell Systems light pen in addition to the keyboard. Light pen operation worked well enough; however, we encountered some problems with the keyboard. We found it nearly im-

	RIGHT 1986 (C) INKWELL SY *** IMAGE CONVERSION ***	STEMS
1:	LOAD HIRES	-
2:	LOAD MULTICOLOR	12
3:	LOAD GRAPHIC	0
4:	COLOR PRINTER DRIVER	M
5:	EXIT TO MAIN MENU	10
	PLEASE MAKE SELECTION	

The image conversion menu from GI 2. READER SERVICE NO. 275

possible to position the cursor on the selected filename unless we used the light pen. We also found that the program would occasionally refuse to acknowledge the existence of a file when selected from the onscreen display of the disk directory. In general, the setup and display of the various menus was slow and the response to user input was sluggish.

The major program elements are selected from the opening menu. Each of these elements requires a separate load from the disk. It is always possible to return to the main menu to change operating modes. The first selection is the Image Conversion module. This manages the file conversion operations for a variety of C-64 graphics package file formats, as summarized in the table at the top of the following page.

GEOS

GEOS is handled by a separate module selection on the main menu. The GEOS module will accept input only from high-resolution bit maps which were saved in the DOODLE! file format or from a GEOS Photo Scrap file. In fact, the DOODLE! file must be named DDPHOTO SCRAP. Since GEOS only permits the existence of a single Photo Scrap file on any GEOS disk, we found that Graphics Integrator 2 could only be used to handle one GEOS file conversion at a time. In addition, the largest image contained in a GEOS Photo Scrap file is the size of the geoPaint working window, which is only 264 pixels wide by 144 pixels high. This is less than 60% of a complete 8000 byte map. To accommodate the full size DOODLE! bit map, the GEOS module provides a Crop Box to

REVIEWS

GRAPHICS INTEGRATOR 2 FILE FORMATS RES MULTICOLOR GRAPH

Koala

Animation

Station

Blazing Paddles

Super Sketch

Billboard Maker

HI-RES Flexidraw DOODLE! Print Shop Computereyes Cad Pak 64 Billboard Maker GRAPHICS Print Shop PrintMaster Newsroom

let you select the portion of the image to save in the GEOS Photo Scrap file.

The image conversion module lets you select either high-resolution or multicolor mode to work with. You then select the original file format. The file is loaded into a work area and you are given the option of using the displayed image. At this time you may also generate a color printer dump if you had previously loaded in a color printer driver. *Graphics Integrator 2* provides drivers for the Diablo C 150, Epson JX80, and the Canon PJ-1080 color printers. Black and white printer dumps are done via a separate module on the main menu.

Once an image has been accepted it may be saved out to a different file format in the same mode or it may be converted to the alternate bit map mode or to a graphic. Graphics are of course stripped of all color. Bit map mode conversions are limited by the capabilities of the C-64, with high-resolution to multicolor losing resolution and the reverse process losing color. Once an image has been converted, subsequent conversions display no visible changes. After each conversion you are shown the results and given the option of accepting it.

When saving a graphic file you select a part of the bit map with a properly sized Crop Box. The Crop Box for *Newsroom* files is the maximum permissable size and cannot be made any smaller. The Crop Box may be shifted in eight pixel increments, or the underlying bit map may be shifted in one pixel increments. Parts of the image which are shifted off the edge of the display are cleared.

The Picture Printer module is similar to the screen dump option included with *Flexidraw*. A wide range of printers and interfaces are supported. All images to be printed must first be saved as *Flexidraw* files without color. If your printer's resolution is great enough, you will have the option of loading in two images and printing them side by side. This goes along with *Flexidraw's* ability to create double width images by linking two images on the display.

The *PaperClip* File Creator Module is designed to convert *Flexidraw* or *DOODLE!* files into a sequential file that can be loaded and printed by the *PaperClip* word processor revision C or later. Depending on your printer, you can create a file with two pictures side by side. The resulting file may be integrated into a *PaperClip* document and printed out with *PaperClip*.

The remaining main menu selection is a built-in slide show. This routine works only with high-resolution bit map files saved in the DOODLE! format. Images are brought to the screen in three ways, using a Sparkle or glitter effect, using a Shutter or vertical venetian blind effect, or using a Door effect where the image spreads from a vertical line in the center of the screen. You may select any one display mode, cycle through all three in sequence, or let the computer choose a random mix of the three modes. It is possible to change display modes during the show. The order in which the images are displayed always follows the order in which they were saved to the disk. There is no way to change the timing of the display interval.

Somehow the original Graphics Integrator passed us by. Perhaps it is just as well, as Graphics Integrator 2 did not live up to our expectations. The problem is actually in the superior quality of the software packages we have previously seen from Inkwell Systems, in particular Flexidraw and Flexifont. If we did not have these packages to look back on we might have accepted Graphics Integrator 2 for what it is – a general purpose C-64 graphics conversion and printer dump utility.

Pres Spirit Software, Inc.

538 S. Edgewood La Grange, IL 60525 (312) 352-7323

Super Disk Utilities

The ultimate utilities disk for the C128 & 1571. Included among its many features are

- · Two drive copy program for the 1571
- Single drive copy program for the 1571
- File unscratch utility
- Create auto-boot utility
- Lock & unlock files utility
- File copier for one or two 1571's
- Utility to format in 1541. 1571 or IBM system 34 format
- CP/M Plus disk copier
- Direct DOS commands
- Analyze disk format utility (including Commodore & alien disk formats)
- · Write protect utility
- Disk Editor Individually trace files, edit in hex or ASCII simultaneously, print in hex and ASCII to any sector on disk
- CP/M Plus disk editor
- RAM Writer Read & write to drive RAM
- ROM Reader Read drive ROM
- Assemble/Disassemble drive RAM & ROM
- Erase a track or bulk erase a disk
- Most utilities also work on 1541
- And much. much more!
- A complete utilities disk for only \$39.95!

1541/1571 Drive Alignment

1541/1571 Drive Alignment reports the alignment condition of the disk drive as you perform adjustments. On screen help is available while the program is running. Works on the 1541, 1571 in either 1541 or 1571 mode. C64. SX64. C128 in either 64 or 128 mode! Autoboots to all modes! Manual includes instructions on how to load alignment program even when the drive is so misaligned that it will not load anything else. Eliminate downtime & costly repairs! Only **S34.95**!

Super Disk Librarian

Full featured disk cataloging & library system for the C128 in 128 mode. Catalogs up to 1000 disks and 15,200 program names! Operates in fast mode with 80 column display. Reads & catalogs 1541. 1571 & CP/M Plus disk directories. Reads heavily protected disks. Catalog up to 25 programs on a disk with a single keypress or selectively catalog programs. Stores in seven categories: Games. Education, CP/M. Archival. Telecommunications. Utilitities or Productivity. Recall by category, program name, disk name or locater number. Printer output includes library index, full library report, master program list, category program list & disk labels. A second drive can be addressed as a data disk. Only **\$29.95**!

Super 64 Librarian

Complete disk cataloging and library system for the C64. Reads & files disk directories in 15 user-defined categories. Individual selection of program names to be filed. Includes space for user comments about programs. Recall by category, program name, etc. Printer output includes disk labels. Catalogs approximately 200 disks dependant upon number of programs and length of user comments. Organize your C64 disk library for only \$29.95!

FREE SHIPPING & HANDLING! Illinois residents add 8% sales tax. Send check or money order to:

Free Spirit Software, Inc. 538 S. Edgewood La Grange, IL 60525

Reader Service No. 254 AHOY!

71

Graphics Integrator 2 is supplied on a copy protected disk with copies of the program on both sides of the disk. Replacement disks are available for \$8.

Inkwell Systems, P.O. Box 85152 MB290, San Diego, CA 92138 (phone: 619-268-8792).

GRAPHIC CONVERSION FOR THE COMMODORE 64 Hi-Tech Graphics Commodore 64 Price: \$20.00

Graphic Conversion (the full title is as written above) has been around for some time. As such it supports some of the earlier graphic packages for the C-64 which are not recognized by the more recent crop of graphics utilities. The following is a table of graphics file formats which *Graphic Conversion* will accept: manual.

After the load is complete the image is displayed, at which time several options are available. Pressing the fl key will start a color flashing on the screen. Repeated presses of the fl key flashes the next color in the C-64's 16 color sequence. Pressing the f3 key stops the flashing and cycles the selected color to the next one. When you have changed the color to what you want, just press f5 to blink the next color. A second press of the f5 key exits the color change cycle. The f7 key is used to restore the image's original colors.

The I key will invert the status of every pixel in the bit map. This may or may not result in a negative effect, depending on the colors which form the image. A second press of the I key reinverts the bit map and restores the

FILE FORMATS RECOGNIZED BY GRAPHIC CONVERSION MULTICOLOR **HI-RES** GRAPHICS DOODLE! Koala **Print Shop Flying Colors** Cadpak-64 **ULTRABASIC-64 ULTRABASIC-64 HES Graphics HES Graphics** BASIC BASIC **Any 32 Block File**

Note that these formats can be used as input data for *Graphic Conversion*. The file output formats are limited to *DOODLE!* for high-resolution bit map mode, *Koala* for multicolor bit map mode, a 32 block file of the 8000 byte bit map, and *Print Shop's* three block icon files. The entry for 32 block files refers to just the bit map data without color. Examples of this file format are *Flexidraw, Computereyes,* and *Print Shop* (Screen Magic).

Graphic Conversion lacks many of the bells and whistles provided by some of the other commercial offerings. Instead it is a fast, easy to use utility which does a good job of converting between the C-64's bit map display modes. The program will automatically read the disk directory and present a numbered list of files which it recognizes. Simply pick a file by number and let it load in. During the image load the available commands are displayed on the screen. You may want to frantically scribble these down, or better yet just refer to the list in the six sheet original image.

Pressing the C key executes the multicolor/high-resolution conversion. Conversion always results in the opposite mode. Some additional intelligence has been added to the conversion routine. Converting from high-resolution to multicolor may result in intermediate shades between areas of high color contrast. This tends to preserve the original image contours in spite of the resulting loss of resolution. If the original image was a pure 8000 byte bit map (32 block file), it will convert to a multicolor image. Some of the original black and white areas may come up in shades of gray. The grays can be darkened or lightened to taste by using the color controls as described above.

The B key will take any color image (high-resolution or multicolor) and convert it to black and white. The original colors will be turned into a gray scale by varying density bit patterns. This preserves the tonal values of the original colors. The resulting image is ideal for printing on a dot matrix printer. The B key has no effect on the 32 block image files.

REVIEWS

Color images may be saved with the D key to *DOODLE!* or *Koala* format according to their display mode. The S key will save the image as an 8000 byte bit map without any color data. If the image is in color, it will be converted to black and white before saving. The P key will compress the image into a three block icon file for use with *Print Shop.* This should be used only with simple images, as a tremendous loss of resolution is an inevitable part of the process.

The Graphic Conversion disk has two additional utilities. The BGRAF TO DOOD program converts an image file created by Commodore's B/ GRAPH package into DOODLE! format. B/GRAPH is a program which displays tabular data in various graphic formats such as bar graphs, line graphs, and pie charts.

The D TO P CONVERT program is a more sophisticated routine for converting *DOODLE!* files to *Print Shop* three block icon files. It is written in compiled BASIC and requires about 12 minutes to convert a single image. When converting you are given a choice of the left, middle, or right parts of the *DOODLE!* image which will be used for the conversion. You also choose between light, medium, and dark conversions. The images are never displayed on the screen, making trial and error experimentation a time consuming process.

Graphic Conversion for the Commodore 64 is a low-cost package with some useful features not available anywhere else. It is worth looking into.

Hi-Tech Graphics, P.O. Box 446, Tallmadge, OH 44278-0446 (phone: 216-633-7966).

CHAMELEON Loadstar Commodore 64 Price: \$19.95

Chameleon was originally published in the July/August 1985 issue of Commodore Microcomputers magazine. This makes it potentially the least expensive graphics conversion utility in our roundup. It was written by David Darus and Louis Wallace, who has Continued on page 98

AGAIN AND AGA **By Richard Herring**

CMAL COLUN

he seasons they go round and round. Circle the wagons. What goes around comes around. Round and round she goes and where she stops nobody knows.

This month we will become nobodys-we'll know "where she stops." Much of our personal lives involve repetitious activity, whether it's adding ingredients to the recipe, going to work, or programming. Looping or repetition (iteration if you prefer the more exact term) is at the heart of virtually every non-trivial programming effort.

In many BASICs, repetition is limited to the FOR/NEXT structure, which is essentially a counting mechanism to allow a series of program statements to be executed a predetermined number of times.

COMAL, conversely, has all of the repetition structures you will ever need. COMAL offers a smorgasbord comprised of FOR/NEXT, REPEAT/UNTIL, WHILE/DO, and LOOP/EXIT structures. Why so many ways to send our programs running in circles? There's only one possible path for a circle, right?

True, a circle is a circle. But these various structures give us, as programmers, the control we need over deciding when to exit the circular repetition of a set of commands and why to exit.

Rather than try to remember the variations among these structures as we continue in this narrative, take a moment to look at the table. In it you will find the essential differences. If you understand everything in the chart, then I'll see you next month. Otherwise let's look at why the differences are significant.

Structure	FOR	REPEAT	WHILE	LOOP
Where the exit test falls in re- lation to statements:	before	after	before	middle
# of statements that will be ex- ecuted at least once:	none	all	none	some
Exit when the logical test eval- uates to:	False	True	False	True
Condition logically tested is what kind of expression?	numeric	numeric*	numeric*	numeric*
Is there a one line version of this structure?	yes	no**	yes	по

*String comparison is okay for all but the FOR. **yes in COMAL 2.0.

Each of these structures presents us with a convenient way to execute a block of statements (commands) over and over. Repeating structures like this have two essential elements: a body composed of a series of program statements and a terminating condition that, when met, signals the end of the repetition.

Hang tight for a couple of dry paragraphs as we look

at the lay of this programming land. We need to have a basic understanding of the structures before we continue. (Note that [] brackets are used to indicate optional parts of the structure while <> brackets show required parts where you must insert the proper items. The brackets themselves are not part of the structure.)

The FOR structure looks like this:

FOR <control variable>:=<starting value> TO <ending value> [STEP <step value>] DO <statements> ENDFOR [control variable]

The control variable is the counter, initially set to equal the starting value, and is incremented by one (or by the value of STEP) every time the loop is completed. Repetition ends when the control variable exceeds the ending value.

The REPEAT structure looks like this:

REPEAT

<statements> UNTIL <condition>

The statements in REPEAT are executed again and again, and as long as the final UNTIL condition is not met will evaluate False.

The WHILE structure looks like this:

WHILE <condition> DO (statements) ENDWHILE

If the initial WHILE condition is True, the statements are executed. Once it evaluates False, the statements are skipped and program execution continues with the line following ENDWHILE.

The LOOP structure, available only in version 2.0, looks like this:

LOOP

<statements> EXIT [WHEN <condition>] <statement> ENDLOOP

When LOOP's exit condition is met (True), LOOP ends with only some of the statements having been executed in the last repetition.

Dry enough for you? Me too. So what's the significance? Power. Power for the programmer. FOR gives us an easy way to cycle through a loop a fixed number of times. None of the statements are necessarily executed because FOR tests the control variable against the ending value first.

AHOY! 73

C www.commodore.ca

REPEAT guarantees us that every statement will be executed at least once. REPEAT's test is at the end. REPEAT acts first and asks questions later.

In WHILE loops, the condition that kicks you out of the loop is evaluated first-before the statements in the loop are run even once. WHILE is cautious; it looks before it leaps.

WHILE differs from FOR in two ways. WHILE does not loop a set number of times, it repeats until a condition is met. And WHILE can test not only numeric expressions, like FOR compares values, but also can compare string expressions; essential if you are handling text.

WHILE is probably the most general looping control structure because it includes the possibility that the loop will not cycle at all and it gives the programmer the broadest range of control in specifying the exit condition.

TECH NOTES

FOR

1) The chart shows that FOR exits when the logical test evaluates to False. A more correct way of putting this would be to say that repetition ends when the control variable is outside the specified counting range.

2) Both COMAL versions 0.14 and 2.0 substitute the command ENDFOR whenever you type NEXT. FOR/ ENDFOR is more consistent with other commands like PROC/ENDPROC, CASE/ENDCASE, LOOP/END-LOOP, and at least four other pairs of COMAL commands. Some of us still find NEXT to be more familiar and easier to read while we are programming. You can instruct version 2.0 to leave your NEXTs alone by entering:

POKE \$C7D8, PEEK(\$C7D8) BITOR %00000100

3) Version 2.0 treats the control variable as a local variable in order to prevent variable name conflicts. A local variable is recognized only within the structure, in this case FOR. The rest of the program won't know and doesn't care about the local variable and how you manipulate it.

 After ENDFOR, the COMAL interpreter will automatically insert the control variable name to save you some typing.

5) The value specified in STEP can be either positive or negative. If it is negative, the control value will be decreased (decremented) by that amount after each repetition of the statements until it is less than the starting value; at which point the loop will terminate.

6) A one line version of the FOR structure is available. Proper format requires that the ENDFOR command be omitted.

REPEAT

 REPEAT is a dandy structure for reading data from files or from DATA statements.

WHILE

1) If you have only one statement to be executed in your WHILE loop, you can use the one line version of

LOOP gives you the chance to exit in the middle of the series of commands. As a matter of fact, proper use of LOOP demands this. LOOP with no statements after the EXIT should be REPEAT. LOOP with no statements before the EXIT should be WHILE.

Begin to get the flavor? COMAL doesn't make things possible, it makes them easy-four ways of doing essentially the same thing, for your convenience. The most convenient feature of all is COMAL's strong procedural orientation. Next time we will look at procedures and probably bust GOTO in the chops to boot.

Fve been answering as many of your letters as I can keep up with. A few I'm saving for a future column so we can all share in the results. Feel free to send me your concerns, helpful hints, questions and (if I've missed something) corrections at P.O. Box 1544, Tallahassee, FL 32302. □

the WHILE structure. Proper format, however, requires that the ENDWHILE command be omitted.

LOOP

1) LOOP should only have one exit. If you give it several, you have crossed the boundary out of structured programming. (But it *is* allowed.)

2) The EXIT command does not have to be in the form EXIT WHEN < some condition is met > . You can also make EXIT a conditional part of an IF statement, as in: IF < some condition is True > THEN EXIT.

GENERAL

1) Each of these iterative structures exits to the line of program code immediately following the structure (the line after ENDFOR, UNTIL, ENDWHILE or END-LOOP) when the logical test of the condition is met.

2) Any of these looping structures can be nested within any other. Statements in the deepest (innermost) structure will be iterated a number of times equal to the product of that structure's iteration count and those of each of the loops it is nested within. Nesting is good in that it allows literally millions of executions in a single pass through the program code. It is bad if there is any redundancy because you waste an incredible amount of time.

3) Iteration, in computer programming, means the repeated execution of program statements or lines of code until some condition is met. Distinguish iteration from recursion, however. Recursion is when an executable statement refers to, or calls, the function, procedure, or program it is in. Recursion results in repeated execution of portions of your program code but is not called iteration. Straightforward iteration is generally considered both faster and more sparing of memory than recursion. But recursive algorithms are still preferred when they turn out to be more natural programming structures.

Corrections-April and May COMAL Columns

In the April issue, change "repeat" in lines 190 and 370 to "repeating"; change "question" in line 40 to "questions".

In the May issue, add the following line in the blank space at the bottom of page 50:

80 joystick(2,d,b)

PROGRAMMING CI-IALLENGES By Dale Rupert

MMCDARE



ach month, we'll present several challenges designed to stimulate your synapses and toggle the bits in your cerebral random access memory. We invite you to send your solutions to:

> Commodares, c/o Ahoy! P.O. Box 723 Bethel, CT 06801

We will print and discuss the cleverest, simplest, shortest, most interesting and/or most unusual solutions. Be sure to identify the *name* and *number* of the problems you are solving. Also show sample runs if possible. Be sure to tell what makes your solutions unique or interesting, if they are.

Programs on diskette (1541 format only) are welcome, but they must be accompanied by listings. You must enclose a stamped, self-addressed envelope if you want any of your materials returned. Solutions received by the middle of the month shown on the magazine cover are most likely to be discussed, but you may send solutions and comments any time. Your original programming problems, suggestions, and ideas are equally welcome. The best ones will become *Commodares*!

PROBLEM #43-1: EULER'S PRIMES

This problem was submitted by Ariel Kroszynski (Lyngby, Denmark). Ariel credits the problem to the great Swiss mathematician Leonhard Euler (pronounced "oiler"). Consider the expression $M = 1 + 2 \ddagger (2 \ddagger N)$. For N=0, $2 \ddagger N=1$ and M=3. For N=1, $2 \ddagger N=2$ and M=5. For N equal to 2, 3, and 4, the value of M is prime (divisible only by itself and 1). For N=5, M is not prime, but it is the product of two prime numbers. Your challenge is to find those two primes. It sounds easy enough. I wonder how Euler did it.

PROBLEM #43-2: PERM PARITY

Here is a real challenge from Bret Ekstrand (Signal Hill, CA). The user inputs any permutation of the five digits 1, 2,3,4, and 5. The computer tells whether it is an even or an odd permutation.

Definitions and examples are definitely in order. Every permutation or arrangement of the five digits can be obtained by exchanging pairs of digits. For example, 14325 is obtained by exchanging the 2 and the 4 in the original 12345. Since 14325 is obtained with only one exchange (and one is an odd number), it is a permutation of odd parity.

An example of even permutation is as follows: the permutation 13425 can be obtained from 12345 by transposing the 2 and 4, giving 14325 as before, and then swapping the 3 and 4. Therefore 13425 is an even permutation since two exchanges were needed.

PROBLEM #43-3: RANDOM ORDER

Try this one from Paul Sobolik (Pittsburgh, PA). The user enters two integer values as limits. The computer displays all integers within (and including) the limits, once and only once, in random order. For example, if the inputs are 3 and 8, the output might be 7 8 3 6 4 5.

PROBLEM #43-4: FRACTION FUN

Given this fraction where each digit is represented by a letter, and all nine digits are different:

ABC / DEFGHI

When this fraction is inverted, it has the same value as its new denominator. Write a program to find the values of the digits. This problem is suggested by *Diversions and Pastimes* by R.M. Abraham (Dover, 1964). How many solutions can you find?

This month we will look at the best solutions to *Commodares* from the March 1987 *Ahoy!* Although they were a powerful set of challenges, our readers were equally powerful in creating interesting and well-designed solutions.

Problem #39-1: Exponential Power as submitted by Nolan Whitaker (Jeffersonville, KY) required the user to enter values for N and X. These values were used in this expression to approximate the exponential function EXP(X):

where X † N means X raised to the Nth power, and N! (N factorial) is 1 * 2 * 3 * ... * N.

The exponential function of a number EXP(X) is simply the transcendental number e (roughly 2.71828) raised to the Xth power. It is the inverse function of the natural logarithm (LOG in BASIC) of the number: EXP(LOG(X))

LOG(EXP(X)) = X. (By the way, for what range of X values are these expressions actually equivalent in BASIC?)

Lon Olson (Mesa, AZ) and Scott Duncan (Superior, NE) sent equivalent solutions using only two assignment statements within a FOR/NEXT loop. Ellis Hormats (Maitland, FL) added one useful feature, an accuracy determination. The solution below is a composite of these programs:

•1	REM	
•2	REM	COMMODARES PROBLEM #39-1 :
•3	REM	EXPONENTIAL POWER
•4	REM	SOLUTION BY
•5	REM	SCOTT DUNCAN, LON OLSON, AND

AHOY! 75

🕻 www.commodore.

- •6 REM ELLIS HORMATS
- •10 PRINT"EVALUATE N TERMS OF SERIES APPR OXIMATION FOR EXP(X)"
- ·20 INPUT "INPUT X,N";X,N
- ·30 T=1 : E=1
- •40 FOR Z=1 TO N
- •50 T=T/Z*X : E=E+T
- .60 NEXT Z
- •70 PRINT "E [UPARROW]";X;"IS APPROXIMATE LY "E
- •80 PRINT " WITH AN ACCURACY OF" 100*(1-T *X/Z);"%"

You can watch E approach its final value if you add this line:

55 PRINT Z, E, 100*(1-T*X/(Z+1))

The percentage accuracy approaches 100% as the number of terms increases. If you use series approximations in your programs, you may test the accuracy each time through the loop to decide when the result is accurate enough.

This method of series approximation is used in calculators and even in BASIC to evaluate logarithmic and trigonometric functions. Dr. Hormats mentioned that this is a MacLaurin series (related to the Taylor series). You can find out more about series approximation in books on numerical analysis.

Some readers used the power function (up arrow) in their calculations. The power function is best avoided, when possible, for at least two reasons: it is much slower than multiplication, and it is less accurate. In particular, there is no reason to use the power function to square a number. It is always better to use X * X than X 1 2. The power function is more appropriate for higher powers and non-integer powers.

Many readers enjoyed solving Problem #39-2: Electric Power submitted by Steven Steckler (Columbia, MD). Some people were confused by the rate table. A few surmised (properly) that the rates given in "cents per kWH" should have been "dollars per kWH" as in the following table:

12 kilowatt-hours (kWH) or less	= \$2.79
next 78 kWH or less	= \$0.1259 per kWH
next 510 kWH or less	= \$0.1052 per kWH
balance over 600 kWH	= \$0.0928 per kWH

A table of this type is cumulative. For example, if you use 100 kWH, you pay \$2.79 for the first 12 kWH, and 78 times \$0.1259 or \$9.8202 for the next 78 kWH. This accounts for the first 90 kWH (12 + 78). For the remaining 10 kWH (100 - 12 - 78 = 10), you pay 10 times \$0.1052 or \$1.052, giving a total bill of \$13.6622 which becomes \$13.66 (or perhaps \$13.67?). You reach the upper rate bracket only if you use more than 600 kWH, and only the amount of energy over 600 kWH is paid at \$0.0928 per kWH.

The chart which follows may clarify the rate breakdown. Notice that there are 12 units in the basic group, 78 units in Group 3, and 510 units in Group 2:

Basic	Group 3	Group 2	Group 1
112	1390	91600	601
\$2.79	\$0.1259	\$0.1052	\$0.0928
total	each kWH	each kWH	each kWH

The next program is from Scott Duncan (Superior, NE).

- COMMODARES PROBLEM #39-2 : •2 REM
- ELECTRIC POWER • 3 REM
- •4 REM SOLUTION BY
- •5 REM SCOTT DUNCAN
- ·10 R=2.79
- •20 FOR I=1 TO 3:READ U(I), R(I): NEXT I
- •30 DATA 600, .0928, 90, .1052, 12, .1259 •40 INPUT "INITIAL, FINAL METER READINGS" ;U1,U2 : U=U2-U1
- •50 FOR I=1 TO 3
- ·60 J=U-U(I)
- •70 IF J>0 THEN R=R+J*R(I) : U=U-J
- •80 NEXT
- •90 PRINT R "IS DUE"

The U() array stores the maximum number of units in each group. R() stores the rates for each group. The total units of energy used are calculated and stored in U. The total bill R is initialized to \$2.79 in line 10.

An intermediate variable J is used to determine the number of energy units (kWH) for each of the three upper price groups. The total bill is incremented and the number of units is decremented in line 70 only if J is a positive number. J is positive only if enough units were used to qualify for the selected group.

Perhaps the best way to understand this is to "play computer." Choose some number for U then follow through each step of the program. Use paper and pencil to calculate the values just as the computer would.

This two-liner from David Hoffner (Brooklyn, NY) uses a different approach.

- •2 REM COMMODARES PROBLEM #39-2 :
- 3 REM ELECTRIC POWER
- SOLUTION BY •4 REM
- DAVID HOFFNER •5 REM
- •10 INPUTA: B=2.79-.1259*(A-12)*(A>12)+.02 07*(A>90)*(A-90)+.0124*(A>600)*(A-600)
- •20 PRINT INT(100*B+.5)/100

David's program starts with \$2.79. If the number of kilowatt-hours is greater than 12, the total amount greater than 12 is multiplied by \$0.1259. For amounts in the two upper rate groups, the program subtracts the rate difference between the upper group and the next lower group.

For example, energy in Group 2 costs \$0.0207 less (\$0.1259 - \$0.1052) than energy in Group 3. Energy in Group 1 costs \$0.0124 less (\$0.1052 - \$0.0928) than in Group 2. The subtraction is obscured by the use of logical

expressions (A>90) and (A>600). These expressions have the value -1 if they are true and the value 0 if they are not true. Consequently if A is greater than 90, \$0.0207 times the amount by which A exceeds 90 is subtracted from the total amount.

Line 20 of David's program rounds the result to the nearest cent. Amounts less than one-half cent are rounded down, and amounts greater than or equal to one-half cent are rounded up.

Problem #39-3: Binary Power was a challenge from Dr. Petrie Curryfavor sent by his alter ego Eddie Johnson (Albuquerque, NM). The user inputs an integer between 0 and 255. The program displays the binary equivalent of the number, the mirror image (reversed bit order) of the binary number, and the decimal value of the mirror image. A challenge for advanced programmers was to use this binary mirror routine to create a mirror-image character set.

There were many interesting solutions to the basic problem and the advanced challenge as well. Among the shortest solutions is this one from David Alan Wright (New Britain, CT).

- •10 INPUT"NUMBER TO CONVERT";N:FORI=7T00S TEP-1:J=2[UPARROW]I:K=INT(N/J):A\$=RIGHT\$ (STR\$(K),1):B\$=B\$+A\$:C\$=A\$+C\$:X=X+K*2[UP ARROW]ABS(7-I):N=N-J*K:NEXT:PRINTB\$,C\$,X

C-64 users will need to break this program into two lines. B\$ and C\$ store the original binary value and the mirror image binary value. X stores the decimal value of C\$.

This short one from F. John Enos (Weston, CT) uses the COMAL 2.0 cartridge with Super Chip.

```
•2 REM
         COMMODARES PROBLEM #39-3 :
• 3 REM
         BINARY POWER
•4 REM
         SOLUTION BY
•5 REM
         F. JOHN ENOS
•6 REM ==COMAL 2.0 CART W/SUPER CHIP=====
•10 DIM B$ OF 9, OP$ OF 9
•20 USE MATH
•30 INPUT "A NUMBER 0-255
                         ":N
•40 B$:=BIN$(N)
•50 FOR X:=0 TO 8 DO
•60 OP$(X+1):=B$(9-X)
•70 ENDFOR X
·80 PRINT B$;
•90 PRINT VAL(B$);
•100 OP$:="%"+OP$
•110 PRINT OP$;
•120 PRINT VAL(OP$)
```

The binary conversion is trivial with the BIN\$ function.

The statement in line 60 replaces the bit in position (X+1) of OP\$ with the (9-X)th bit from B\$. Convince yourself that this creates the mirror image of B\$ in OP\$.

This program from Paul Sobolik (Pittsburgh, PA) is a nice blend of BASIC and machine language (ML).

- •2 REM COMMODARES PROBLEM #39-3 :
- 3 REM BINARY POWER
- •4 REM SOLUTION BY
- •5 REM PAUL SOBOLIK
- ·10 DIM PW(7):FOR I=0T07:READ PW(I):NEXT
- •20 ML=5152:FOR X=0 TO 10:READ BY:POKE ML +X,BY:NEXT
- •30 N\$="":INPUT"ENTER NO.";N\$:N1=VAL(N\$): IF N\$="END" THEN END
- •40 POKE 251,N1:SYS ML:N2=PEEK(252):P=N1: GOSUB 60:B1\$=P\$:P=N2:GOSUB 60:B2\$=P\$
- 50 PRINT :PRINT N1, B1\$, B2\$, N2:PRINT:GOTO 30
- •60 P\$="":FOR I=7 TO 0 STEP -1:I\$="0":IF(P AND PW(I)) THEN I\$="1"
- •70 P\$=P\$+I\$:NEXT:RETURN
- •80 DATA 1,2,4,8,16,32,64,128
- •82 REM \$FB HOLDS THE NUMBER TO BE



Reader Service No. 276

AHOY! 77

Gwww.commodore.lea

•83	REM	REVERSED.	ASL LEFT-S	SHIFT	S BIT 7
•84	REM	INTO CARRY.	ROR RIGH	IT-RC	TATES
•85	REM	CARRY INTO	BIT 7. Y	STOR	RES LOOP
•86	REM	COUNT.			
·90	DATA	160,8	:REM ML	LDY	#\$08
•91	DATA	165,251	:REM	LDA	\$FB
•92	DATA	42	:REM LOOP	ASL	A
•93	DATA	102,252	:REM	ROR	\$FC
•94	DATA	136	:REM	DEY	
•95	DATA	208,250	:REM	BNE	LOOP
•96	DATA	96	:REM	RTS	

DATA statements for the ML portion begin at line 90. The ML portion performs the bit-reversal of the given number N1. N1 is put into location 251 (\$FB in hex) in line 40, then the ML routine is called. It leaves the reversed result in 252 (\$FC). The subroutine at line 60 converts decimal values to their binary string equivalent.

In the ML routine, the Y register starts with a count of 8. The number to be reversed is loaded into A. At LOOP, A is shifted left with its most significant bit (msb) going into the carry flag. The ROR instruction rotates the value in \$FC one bit to the right, and it brings the carry bit into the msb of the value in \$FC. The process looks like this:

A:	+	b7	b6	b5	b4	b3	b2	bl	b0
carry:									
\$FC:		b7	b6	b5	b4	b3	b2	bl	b0

After decrementing Y eight times, the program falls through the BNE (branch if not equal to zero) and returns to BASIC. The eight bits which were in A are now in \$FC but in reverse order.

Several readers sent solutions to the advanced problem. This solution from Russell Prater (Parker, FL) is for the C-64.

```
•2 REM
       COMMODARES PROBLEM #39-3 :

    3 REM

          BINARY POWER
•4 REM
       SOLUTION BY

    5 REM

          RUSSELL K PRATER
•6 REM
       SCREEN CHARACTER REVERSAL
•8 REM ===== C-64 ONLY ===============
•9 REM
       SELECT ADDRESS FOR CHARACTER RAM
•10 ADDR=12288 : POKE 252, ADDR/256
•19 REM
         PROTECT IT FROM BASIC
•20 POKE 56, ADDR/256 : CLR
         CODE IS RELOCATABLE; CHANGE ML
•29 REM
·30 ML=820 : IF PEEK(ML)<>169 THEN GOSUB
110
•39 REM
         DOWNLOAD AND REVERSE ROM
•40 SYS ML : P=PEEK(53272)
•49 REM
         REDIRECT VIC CHIP
•50 POKE 53272, (P AND 240)+12
         PRESS ANY KEY TO RESTORE
•59 REM
•60 GET A$ : IF A$="" THEN 60
```

```
110 FOR I=ML TO ML+55:READ A:CK=CK+A:POK
E I,A:NEXT:IF CK=7701 THEN RETURN
120 PRINT"ERROR IN DATA":END
130 DATA 169,015,133,255,169,000,133,251
140 DATA 133,253,169,208,133,254,120,165
150 DATA 001,041,251,133,001,160,000,177
160 DATA 253,162,007,010,102,002,202,016
170 DATA 250,165,002,145,251,200,208,239
180 DATA 230,252,230,254,198,255,016,231
190 DATA 165,001,009,004,133,001,088,096
It copies the character ROM into RAM, then performs the
bit-reversal on each character byte. After the program is
run, the screen shows bit-reversed characters. Key presses
toggle between normal and mirror-image characters. RUN
STOP/RESTORE returns the normal character definition.
```

•80 GET A\$: IF A\$="" THEN 80

•70 POKE 53272,P

•79 REM

•90 GOTO 50 •100 END

Hold the space bar to rapidly toggle between the two character sets. It is easy to see which characters are identical to their mirror images. How?

PRESS ANY KEY TO REVERSE

According to the program listing from Dr. Curryfavor, his purely-BASIC program takes 74 seconds to perform the bit-reversal. You could put timer statements around the SYS ML statement in Russell's program to see how long it takes, but the whole BASIC and ML program runs in the blink of an eye.

Special congratulations also to Michael Jacknis (Dix Hills, NY), Paul Vaughan (San Jose, CA), and Charles Girard (Jonquiere, PQ) for their solutions to the advanced part of this *Commodare*.

Problem #39-4: Root Power was an investigation into the calculating accuracy of BASIC. The problem is to display the values of X for which SQR (X * X) and SQR $(X \ddagger 2)$ are equal to X. Theoretically they should be equivalent for all values of X. Because numbers are stored and calculated with limited accuracy, the two sets of functions in general do not equal X.

Lon Olson (Mesa, AZ) mentioned that after reading the problem he entered the statements PRINT SQR(3 \dagger 2), SQR(3*3). The computer printed 3's for the answers. This seemed to contradict the statement in the problem which said that the results were not equivalent to 3. Then he entered PRINT SQR(3 \dagger 2)=3,SQR(3*3)=3. The computer responded with two 0's, indicating that the logical expressions in the PRINT statement were in fact not true. Even though the computer thinks that SQR(3*3) does not equal 3, when asked to give the value of SQR(3*3), it displays 3. How about that for some confusion!

The secret is that the internal representations of the results are different from the internal representation of 3. In fact PRINT (3 \ddagger 2=9), (3*3=9) gives the results 0,-1 showing that 3 \ddagger 2 is not stored internally the same as 9 although 3*3 is internally equivalent to 9.

Use the program at the top of page 80 from Jim Speers (Niles, MI) as a starting point for exploring the inner storage of data.

Г	COMMODORE USERS	
	Aboys S2.50/CAN-S2.75 AUGUST 1984	
	DESSING ISSUE	
	4995 ANSWERS TO 135 QUESTIONS ABOUT 37 WORD PROCESSORS SELECTING A WORD PROCESSOR DROCESSOR DROCESSOR	
	UNRAVELING THE MYSTERIES CARCOLOGIZED E	
	PROVIDE DIRECTORY ASSISTANCE FOR YOUR VIC OR 64	
HA	SEVERYTHING	ł?
	 SUBSCRIBE TO AHOY! Twelve Issues for \$23.00 (\$30.00 Canada and Elsewhere) Twenty-four Issues for \$44.00 (\$55.00 Canada and Elsewhere) 	
8	Name &	
ž	CityStateZip \$	
	Send coupon or facsimile to: ION INTERNATIONAL INC. 45 West 34th Street, Room 407, New York, NY 10001	

- •2 REM COMMODARES PROBLEM #39-4 :
- 3 REM ROOT POWER
- •4 REM SOLUTION BY
- •5 REM JIM SPEERS
- 110 TE COD(TAT) T THEN V I
- •110 IF SQR(I*I)=I THEN K=K+1
- •120 ON K GOTO 160,130,140,150
- •130 PRINT I;"(I*I) ONLY" : GOTO 160
- •140 PRINT I;"(I[UPARROW]2) ONLY" : GOTO 160
- 150 PRINT I; "BOTH EQUAL"
- •160 NEXT I

The value of K is adjusted according to the results of the two IF statements. The ON/GOTO statement in line 120 directs the program to the proper conclusion about the equivalence of the expressions.

If your curiosity leads you below the surface of BASIC, you can explore the internal storage of variables with this little program for the C-128.

```
1 BANK 1
2 X=SQR(3*3)
```

- 3 P=POINTER(X)
- 4 FOR B=0 TO 4
- 5 PRINT HEX\$(PEEK(P+B))
- 6 NEXT

For the C-64 delete line 1. Change line 3 to this:

3 P = PEEK(45) + 256*PEEK(46) + 2

Also omit the HEX\$ in line 5.

Numeric variables are stored in five bytes in the computer. This program shows the five bytes stored for the variable X. Change the expression for X in line 2 to X=3 or X=SQR(3 \ddagger 2) and see that all three results are stored differently in memory.

Wallace Leeker (Lemay, MO) sent an interesting set of programs he used to analyze the problem. You will see completely different results when you run this program for the C-128.

- •2 REM COMMODARES PROBLEM #39-4 :
- 3 REM ROOT POWER
- 4 REM SOLUTION BY
- •5 REM WALLACE LEEKER
- •10 DO UNTIL X%=100
- •20 X%=X%+1:X\$=STR\$(X%):Z\$=MID\$(X\$,2)
- •30 A%=SQR(X%*X%)
- •40 IF A%=X% THEN PRINT A%"=SQR("Z\$"*"Z\$")";:GOTO50
- •45 PRINT A%; :REM IF NOT EQUAL
- •50 B%=SQR(X%[UPARROW]2)

- •60 IF B%=X% THEN PRINT TAB(19)B%"=SQR("Z \$"[UPARROW]2)":GOTO70
- •65 PRINT B% :REM IF NOT EQUAL
- •70 LOOP: END

The program shows that all three expressions are equivalent. The reason that all results are equivalent is that the program uses integer variables (denoted by the "%"). For the C-64, delete line 10. Replace line 70 with

70 IF X% < 100 THEN 20

Even though programs run more slowly with integer variables (on Commodore computers, anyway) than with floating point numbers, they clearly provide an advantage if more accurate results are needed and if the smaller range of values is acceptable. Remember that integers must be in the range -32768 through +32767. Replace the integer variables with their floating point counterparts; that is, A%, B%, and X% become A, B, and X. Now the results are just as we saw before.

Ariel Kroszynski (Lyngby, Denmark) sent a well-structured COMAL solution to *Problem #36-1: Fancy Factorials* which gives exact results for any factorial. The program is too long to list here. If you would like a listing of the program, send a legal size SASE to me at the address above with your request clearly stated.

Congratulations to these readers not already mentioned this month. It looks as though you should have enough to keep yourself busy until next month. Keep those challenges and solutions coming. \Box

Sean Bates (N. Stonington, CT) Saul Betesh (Kingston, ONT) Jim Bickers (Shepherdsville, KY) Alan Bowen (Franklin, TN) Kathleen Boyle (Caldwell, NJ) Thomas Braun (Omaha, NE) Leo Brenneman (Erie, PA) Tom Bryant (Barksdale AFB, LA) Gilles Cloutier (Montreal, PQ) Don Cope Tom Dorris (Barlow, KY) Bret Ekstrand (Signal Hill, CA) John B. Fisher (Mira Loma, CA) Thomson Fung (San Diego, CA) Tom Griffin Herbert Hall (FPO NY, NY) Ariel Kroszynski (Lyngby, Denmark) Arthur Krupen (Rockford, IL)

Keith Kushner (Brooklyn, NY) R.A. Lathioor (W. Vancouver, BC) John Locke (Central Point, OR) Vincent Lui (Honolulu, HI) Ben Margolin (Detroit, MI) **Bob** Miller Mike Patterson (Bay City, TX) Howard Reiser (Joliet, IL) Douglas Sattelberg (North Tonawanda, NY) Mario Segal (Mexico City, Mexico) Henry F. Smith (APO Miami, FL) Thomas B. Smith (Gallipolis, OH) Thomas Spafford (San Juan, PR) G. Neil Spokes (Briarcliff Manor, NY) Jeff Zimmer (Erie, PA)

Jerry Krupka (Lee, MA)

PROGRAMS NEEDED

...and paid for – at the highest rates offered by any Commodore-specific publication. We need the best utility, game, and productivity programs being written today. If you have a program that falls into that category, send it on disk with a printout, documentation, and SASE to *Ahoy!* Program Submissions, Ion International Inc., 45 West 34th Street–Suite 407, New York, NY 10001. Attention new Ahoy! readers! You must read the following information very carefully prior to typing in programs listed in Ahoy! Certain Commodore characters, commands, and strings of characters and commands will appear in a special format. Follow the instructions and listings guide on this page.

<u> ROGRAM LISTING</u>

n the following pages you'll find several programs that you can enter on your Commodore computer. But before doing so, read this entire page carefully.

To insure clear reproductions, *Ahoy!'s* program listings are generated on a daisy wheel printer, incapable of printing the commands and graphic characters used in Commodore programs. These are therefore represented by various codes enclosed in brackets []. For example: the SHIFT CLR/HOME command is represented onscreen by a heart

. The code we use in our listings is [CLEAR]. The chart below lists all such codes which you'll encounter in our listings, except for one other special case.

The other special case is the COMMODORE and SHIFT characters. On the front of most keys are two symbols. The symbol on the left is obtained by pressing that key while holding down the COMMODORE key; the symbol on the right, by pressing that key while holding down the SHIFT key. COMMODORE and SHIFT characters are represented in our listings by a lower-case "s" or "c" followed by the symbol of the key you must hit. COMMODORE J, for example, is represented by [c J], and SHIFT J by [s J]. Additionally, any character that occurs more than two times in a row will be displayed by a coded listing. For example, [3 "[LEFT]"] would be 3 CuRSoR left commands in a row, [5 "[s EP]"] would be 5 SHIFTed English Pounds, and so on. Multiple blank spaces will be noted in similar fashion: e.g., 22 spaces as [22 ""].

Sometimes you'll find a program line that's too long for the computer to accept (C-64 lines are a maximum of 80 characters, or 2 screen lines long; C-128 lines, a maximum of 160 characters, 2 or 4 screen lines in 40 or 80 columns respectively). To enter these lines, refer to the *BASIC Command Abbreviations Appendix* in your User Manual.

On the next page you'll find our *Bug Repellent* programs for the C-128 and C-64. The version for your machine will help you proofread programs after typing them. (Please note: the *Bug Repellent* line codes that follow each program line, in the whited-out area, should *not* be typed in. See instructions preceding each program.)

On the second page following you will find *Flankspeed*, our ML entry program, and instructions on its use.

Call Ahoy! at 212-239-6089 with any problems (if busy or no answer after three rings, call 212-239-0855).

-		the second s	-	of the local division in the local divisione		NAME AND ADDRESS OF TAXABLE PARTY.		the second s	
	WHEN YOU SEE	IT MEANS	YOU TY	YOU PE WILL		WHEN YOU SEE	IT MEANS	YOU TYPE	YOU WILL SEE
	[CLEAR]	Screen Clear	SHIFT	CLR/HOME		[BLACK]	Black	CNTRL 1	
	[HOME]	Home		CLR/HOME	S	[WHITE]	White	CNTRL 2	
	[UP]	Cursor Up	SHIFT	† CRSR ↓		[RED]	Red	CNTRL 3	£
	[DOWN]	Cursor Down		† CRSR ¥	Q	[CYAN]	Cyan	CNTRL 4	
	[LEFT]	Cursor Left	SHIFT	← CRSR →	П	[PURPLE]	Purple	CNTRL 5	
	[RIGHT]	Cursor Right		← CRSR →		[GREEN]	Green	CNTRL 6	Î
	[SS]	Shifted Space	SHIFT	Space		[BLUE]	Blue	CNTRL 7	-
	[INSERT]	Insert	SHIFT	INST/DEL		[YELLOW]	Yellow	CNTRL 8	π
	[DEL]	Delete		INST/DEL	Π	[F1]	Function 1	Fl	
	[RVSON]	Reverse On	CNTRL	9	R	[F2]	Function 2	SHIFT FI	
	[RVSOFF]	Reverse Off	CNTRL	0		[F3]	Function 3	F3	
	[UPARROW]	Up Arrow		+	Ť	[F4]	Function 4	SHIFT F3	Ч
	[BACKARROW]	Back Arrow		+	+	[F5]	Function 5	F5	
	[PI]	Ы		π	π	[F6]	Function 6	SHIFT F5	2
	[EP]	English Pound		£	£	[F7]	Function 7	F7	
						[F8]	Function 8	SHIFT F7	

BUG REPELLENT FOR THE 64 & 128 By BUCK CHILDRESS

Please note: the Bug Repellent programs listed here are for Ahoy! programs published from the May 1987 issue onward! For older programs, use the older version.

Type in, save, and run Bug Repellent. You'll be asked if you want automatic saves to take place. If so, you're prompted for the device, DISK (D) or TAPE (T). You then pick a starting file number, 0 through 99. Next, you enter a name, up to 14 characters long. At this point, Bug Repellent verifies your entries and gives you a chance to change them if you want. If no changes are needed, Bug Repellent activates itself. (Pressing RETURN without answering the prompts defaults to disk drive and begins your files with "00BACKUP".)

As you enter program lines and press RETURN, a Bug Repellent code appears at the top of your screen. If it doesn't match the code in the program listing, an error exists. Correct the line and the codes will match.

If used, automatic saves take place every 15 minutes. When the RETURN key is pressed on a program line, the screen changes color to let you know that a save will begin in about three seconds. You may cancel the save by pressing the RUN STOP key. The file number increments after each save. It resets to 00 if 99 is surpassed. After saving, or cancelling, the screen returns to its original color and the timer resets for 15 minutes.

When you've finished using Bug Repellent, deactivate it by typing SYS 49152 [RETURN] for the Commodore 64 or SYS 4864 [RE-TURN] for the Commodore 128.

C-64 BUG REPELLENT

·10 PRINTCHR\$(147)"LOADING AND CHECKING THE DATA[3"."]":J =49152

- ·20 FORB=0T011:READA:IFA<00RA>255THEN40
- · 30 POKEJ+B, A:X=X+A:NEXTB:READA:IFA=XTHEN50
- •40 PRINT: PRINT"ERROR IN DATA LINE: "PEEK(64)*256+PEEK(63) :END
- .50 X=0:J=J+12:IFJ<49456THEN20
- •60 POKE198,0:POKE49456,0:A\$="Y":B\$=A\$:C\$="D":D\$="DISK":D =8:PRINTCHR\$(147)
- •70 INPUT"DO YOU WANT AUTOMATIC SAVES (Y/N)";A\$:PRINT:IFA \$="Y"THEN90
- ·80 PRINT"NO AUTOMATIC SAVES[3"."]":GOTO150
- •90 POKE49456,1:INPUT"DISK OR TAPÉ (D/T)";C\$:IFC\$<>"D"THE ND=1:D\$="TAPE"
- •100 POKE49457, D:D\$=D\$+" DRIVE": PRINT: INPUT"FILE NUMBER (0-99)";N
- .110 N\$=RIGHT\$(STR\$(N),2):IFN<10THENN\$=CHR\$(48)+CHR\$(N+48
- ·120 F\$="BACKUP":PRINT:INPUT"FILENAME";F\$:F\$=N\$+LEFT\$(F\$, 14):L=LEN(F\$)
- •130 POKE49458, L: FORJ=1TOL: POKE49458+J, ASC(MID\$(F\$, J, 1)): NEXTJ:PRINT
- •140 PRINT"SAVING DEVICE ** "D\$:PRINT"STARTING WITH ** "F
- ·150 PRINT: INPUT" IS THIS CORRECT (Y/N)"; B\$: IFB\$<>"Y"THEN6 0
- ·160 POKE770,131:POKE771,164:SYS49152:END
- ·170 DATA169,79,32,210,255,162,38,160,192,204,3,3,1507
- ·180 DATA208, 10, 162, 131, 160, 164, 169, 70, 32, 210, 255, 44, 1615
- •190 DATA169,78,32,210,255,142,2,3,140,3,3,76,1113 •200 DATA36,193,32,96,165,134,122,132,123,32,115,0,1180
- ·210 DATA170,240,243,162,255,134,58,144,3,76,150,164,1799
- ·220 DATA32,107,169,32,121,165,173,0,2,240,5,169,1215
- ·230 DATA79,141,2,3,76,162,164,169,0,133,2,133,1064
- ·240 DATA251,133,252,133,254,24,101,20,69,254,230,254,197
- ·250 DATA24, 101, 21, 69, 254, 170, 230, 254, 164, 252, 185, 0, 1724
- ·260 DATA2, 133, 253, 201, 34, 208, 6, 165, 2, 73, 255, 133, 1465
- ·270 DATA2, 201, 32, 208, 4, 165, 2, 240, 8, 138, 24, 101, 1125
- ·280 DATA253,69,254,170,44,198,254,230,252,164,253,208,23 49
- •290 DATA213,138,41,240,74,74,74,74,24,105,129,141,1327 •300 DATA44,193,138,41,15,24,105,129,141,45,193,162,1230 ·310 DATA0, 189, 43, 193, 240, 12, 157, 0, 4, 173, 134, 2, 1147 ·320 DATA157,0,216,232,208,239,169,38,141,2,3,173,1578 ·330 DATA48,193,240,23,165,161,201,212,176,4,165,160,1748 ·340 DATA240, 13, 238, 32, 208, 160, 0, 32, 225, 255, 208, 6, 1617 ·350 DATA32, 33, 193, 76, 38, 192, 232, 208, 242, 200, 208, 239, 1893
- ·360 DATA32,68,229,169,0,168,174,49,193,32,186,255,1555 •370 DATA173,50,193,162,51,160,193,32,189,255,169,43,1670 •380 DATA166,45,164,46,32,216,255,162,1,189,51,193,1520 ·390 DATA168, 200, 152, 201, 58, 144, 2, 169, 48, 157, 51, 193, 1543 +400 DATA201,48,208,3,202,16,234,32,33,193,76,116,1362 ·410 DATA164, 206, 32, 208, 169, 0, 170, 168, 76, 219, 255, 160, 1827
- ·420 DATA1,1,160,0,0,65,72,79,89,33,0,0,500
 - 82 AHOY!

·10 PRINTCHR\$(147)"LOADING AND CHECKING THE DATA[3"."]":J =4864

C-128 BUG REPELLENT

- ·20 FORB=0T011:READA:IFA<00RA>255THEN40
- · 30 POKEJ+B, A: X=X+A: NEXTB: READA: IFA=XTHEN50
- •40 PRINT: PRINT"ERROR IN DATA LINE: "PEEK(66)*256+PEEK(65) :END
- .50 X=0:J=J+12:IFJ<5213THEN20
- .60 POKE208, 0: POKE5213, 0: A\$="Y": B\$=A\$: C\$="D": D\$="DISK": D= 8:PRINTCHR\$(147)
- .70 INPUT"DO YOU WANT AUTOMATIC SAVES (Y/N)";A\$:PRINT:IFA \$="Y"THEN90
- ·80 PRINT"NO AUTOMATIC SAVES[3"."]":GOTO150
- •90 POKE5213,1:INPUT"DISK OR TAPE (D/T)";C\$:IFC\$<>"D"THEN D=1:D\$="TAPE"
- ·100 POKE5214, D:D\$=D\$+" DRIVE": PRINT: INPUT"FILE NUMBER (0 -99)";N
- •110 N\$=RIGHT\$(STR\$(N),2):IFN<10THENN\$=CHR\$(48)+CHR\$(N+48
- •120 F\$="BACKUP":PRINT:INPUT"FILENAME";F\$:F\$=N\$+LEFT\$(F\$, 14):L=LEN(F\$)
- •130 POKE5215,L:FORJ=1TOL:POKE5215+J,ASC(MID\$(F\$,J,1)):NE XTJ:PRINT
- ·140 PRINT"SAVING DEVICE ** "D\$: PRINT"STARTING WITH ** "F
- ·150 PRINT: INPUT"IS THIS CORRECT (Y/N)": B\$: IFB\$<>"Y"THEN6 0
- ·160 POKE770,198:POKE771,77:SYS4864:END
- ·170 DATA32,58,20,169,41,162,19,236,3,3,208,4,955
- ·180 DATA169,198,162,77,141,2,3,142,3,3,224,19,1143
- ·190 DATA208,7,32,125,255,79,78,0,96,32,125,255,1292
- ·200 DATA79,70,70,0,96,162,0,134,251,189,0,2,1053
- •210 DATA240,19,201,48,144,9,201,58,176,5,133,251,1485 •220 DATA232,208,238,134,252,165,251,208,3,76,198,77,2042
- ·230 DATA169,0,166,235,164,236,133,253,133,254,142,47,193
- ·240 DATA20, 140, 48, 20, 24, 101, 22, 69, 254, 230, 254, 24, 1206 •250 DATA101,23,69,254,170,230,254,164,252,185,0,2,1704
 •260 DATA133,251,201,34,208,6,165,253,73,255,133,253,1965 ·270 DATA201, 32, 208, 4, 165, 253, 240, 8, 138, 24, 101, 251, 1625 ·280 DATA69, 254, 170, 44, 198, 254, 230, 252, 164, 251, 208, 213, 23
- 07 ·290 DATA138, 41, 240, 74, 74, 74, 74, 24, 105, 65, 141, 88, 1138

```
·300 DATA20,138,41,15,24,105,65,141,89,20,32,79,769

•310 DATA20,189,85,20,240,6,32,210,255,232,208,245,1742
•320 DATA174,47,20,172,48,20,24,32,240,255,173,93,1298

·330 DATA20,240,27,165,161,201,212,176,4,165,160,240,1771

•340 DATA17,32,65,20,238,32,208,238,1,214,32,225,1322
•350 DATA255,208,6,32,49,20,76,198,77,232,208,242,1603
•360 DATA200,208,239,32,66,193,173,95,20,162,96,160,1644

·370 DATA20, 32, 189, 255, 169, 0, 170, 32, 104, 255, 169, 0, 1395
•380 DATA174,94,20,168,32,186,255,169,45,174,16,18,1351
•390 DATA172,17,18,32,216,255,162,1,189,96,20,168,1346
.400 DATA200,152,201,58,144,2,169,48,157,96,20,201,1448
·410 DATA48,208,3,202,16,234,32,49,20,141,0,2,955
·420 DATA76,183,77,58,59,32,65,20,206,32,208,206,1222
·430 DATA1,214,169,0,170,168,76,219,255,32,79,20,1403
·440 DATA169, 26, 141, 0, 214, 173, 0, 214, 16, 251, 96, 162, 1462
.450 DATA0, 142, 0, 255, 96, 19, 18, 32, 32, 32, 32, 146, 804
```

.460 DATA0, 1, 0, 0, 65, 72, 79, 89, 33, 0, 0, 0, 339

•

••••

• • •

•

•

• • 3

......

-

• ?

• 3

.3

.3

•3

. 3

• 3

FLANKSPEED FOR THE C-64 By GORDON F. WHEAT

Flankspeed will allow you to enter machine language *Ahoy!* programs without any mistakes. Once you have typed the program in, save it for future use. While entering an ML program with *Flankspeed* there is no need to enter spaces or hit the carriage return. This is all done automatically. If you make an error in a line a bell will ring and you will be asked to enter it again. To LOAD in a program Saved with *Flankspeed* use LOAD "name",1,1 for tape, or LOAD "name",8,1 for disk. The function keys may be used after the starting and ending addresses have been entered.

f1-SAVEs what you have entered so far.

-100 DOVE52200 12. DOVE52201

f3-LOADs in a program worked on previously.

f5-To continue on a line you stopped on after LOADing in the previous saved work.

f7-Scans through the program to locate a particular line, or to find out where you stopped the last time you entered the program. It temporarily freezes the output as well.

100	7 FORE 32201, 12: FURE 33281, 11	OP		IK
• 105	<pre>PRINT"[CLEAR][c 8][RVSON][15" "]FLANKSPEED[15" "]";</pre>	FP	ANOL: .DET.	
• 110	PRINT"[RVSON][5" "]MISTAKEPROOF ML ENTRY PROGRAM[6" '		G010415	HK
.115	DETATING DUCON HOL HIGDRATED DV C. D. INDUSTON HAN	JP		DM
.120	PRINT"[RVSON][9" "]CREATED BY G. F. WHEAT[9" "]"	FA	•400 PRINT"?ERROR IN SAVE":GOTO415	JK
121	PRINT"[RVSON][3" "]COPR. 1987, ION INTERNATIONAL INC.	141.00	•405 PRINT"?ERROR IN LOAD":GOTO415	10
		AJ	·410 PRINT: PRINT: PRINT"END OF ML AREA": PRINT	JO
.120	FORA=54272T054296:POKEA, 0:NEXT	ND		BF
·13)	POKE54272,4:POKE54273,48:POKE54277,0:POKE54278,249:PC		•420 OPEN15,8,15:INPUT#15,A,A\$:CLOSE15:PRINTA\$:RETURN	DH
	4296,15	NP	•425 REM GET FOUR DIGIT HEX	IM
-155	FORA=680T0699: READB: POKEA, B: NEXT	FL		OL
-149	DATA169,251,166,253,164,254,32,216,255,96	FF		JD
-145	DATA169,0,166,251,164,252,32,213,255,96	EK	•440 FORA=1T04:A\$=MID\$(T\$,A,1):GOSUB450:IFT(A)=16THENGOSUB	
-155	B\$="STARTING ADDRESS IN HEX":GOSUB430:AD=B:SR=B	KP	380:GOT0430	AK
	GOSUB480: IFB=0THEN150	OE		KB
-165	POKE251,T(4)+T(3)*16:POKE252,T(2)+T(1)*16	AM	•459 1FA\$>"@"ANDA\$<"G"THENT(A)=ASC(A\$)-55:RETURN	GM
.170	B\$="ENDING ADDRESS IN HEX":GOSUB430:EN=B	PE	•455 IFA\$>"/"ANDA\$<":"THENT(A)=ASC(A\$)-48:RETURN	NJ
	GOSUB470:IFB=0THEN150	PG	•460 T(A)=16:RETURN	IC
-190	POKE254,T(2)+T(1)*16:B=T(4)+1+T(3)*16	GM	•465 REM ADDRESS CHECK	OL
.185	IFB>255THENB=B-255:POKE254,PEEK(254)+1	HG		HO
	POKE253,B:PRINT REM GET HEX LINE	EC		LE
	GOSUB495:PRINT": [c P][LEFT]";:FORA=0T08	ED		OB
	FORB=0T01:GOT0250	KD	•485 RETURN H	HE
	NEXTB	IH	•490 REM ADDRESS TO HEX F	PM
		IJ	•495 AC=AD:A=4096:GOSUB520	AP
.215	A%(A)=T(1)+T(0)*16:IFAD+A-1=ENTHEN340 PRINT" [c P][LEFT]";	FA	•500 A=256:GOSUB520	NF
.220	NEVTAT AD (INT(AD/DEC)*056) DDINTH H	EG	•505 A=16:GOSUB520	LG
.225	NEXTA:T=AD-(INT(AD/256)*256):PRINT" "	II	•510 A=1:GOSUB520	HE
	FORA=0T07:T=T+A%(A):IFT>255THENT=T-255 NEXT	GL	•515 RETURN J	JD
		GI		00
.246	IFA%(8)<>TTHENGOSUB375:GOT0195	FL	•525 A\$=CHR\$(T+48)	JI
- 241	FORA=0TO7:POKEAD+A, A%(A):NEXT:AD=AD+8:GOTO195	IM	•530 PRINTA\$;:AC=AC-A*T:RETURN A	AA
- 245	REM GET HEX INPUT GETA\$:IFA\$=""THEN250	PA	•535 A\$="**SAVE**":GOSUB585	IC
.255	IFA\$=CHR\$(20)THEN305	GA		AB
	IFA\$=CHR\$(23)THEN535	GO	•545 IFST=0THENEND F	FB
	IFA\$=CHR\$(134)THEN560	LM	• 550 GOSUB400: IFT=8THENGOSUB420 P	PM
	IFA\$=CHR\$(135)THENPRINT" ":GOT0620	IG	•555 GOT0535 F	FI
.275	IFA\$=CHR\$(136)THENPRINT" ":GOTO635	HO	•560 A\$="**LOAD**":GOSUB585 P	PE
.280	IFA\$>"@"ANDA\$<"G"THENT(B)=ASC(A\$)-55:GOTO295	HE	•565 OPEN1,T,O,A\$:SYS690:CLOSE1 P	PO
.285	IFA\$>"/"ANDA\$<":"THENT(B)=ASC(A\$)-48:GOT0295	MI	•570 IFST=64THEN195 0	IC
.290	GOSUB415:GOT0250	DJ	•575 GOSUB405:IFT=8THENGOSUB420	CO
	PRINTA\$"[c P][LEFT]";	JA	•580 GOTO560 G	GN
.300	GOTO205	PK FA		KA
	IFA>0THEN320	BI	FOE TIME UURIUMPOR	01
	A=-1:IFB=1THEN330	BB		HK
	GOT0220		•600 PRINT: PRINT"TAPE OR DISK?": PRINT	HL
	IFB=0THENPRINTCHR\$(20);CHR\$(20);:A=A-1	FA BF		NP
• 325	A=A-1		(1 P DOMINI	(0)
	PRINTCHR\$(20);:GOTO220	FK PH	•615 RETURN PROVE PROPERTY PROVE PROVIDENCE	PH
	REM LAST LINE	CP		DD
.340	PRINT" ":T=AD-(INT(AD/256)*256)	KH		NK.
.345	FORD (TOL 1 TO THE ATTACK AND A THE ATTA			IN
• 350		OD OB		FK
	TELO(A) A DEUDUCACIDATE COMPLET		•640 GOSUB475:IFB=0THEN635	N
.360	FORD (TOL 1, DOUDLD, D (T(D)) MINUT	LH	•645 PRINT: GOTO67() H	II
.365	DDTNT, DDTNTNIVOU ADD DTNTOUDDAN COMOSOS	BO MB	•650 FORB=0T07:AC=PEEK(AD+B):GOSUB505:IFAD+B=ENTHENAD=SR:G OSUB41(:.corrolog	
.370	DEM DELL LUD EDDOD MEGOLODO	LM	OSUB410:GOTO195	M
• 375	DDTNT, DDTNMHI TND DNMDDDD TNGODDDOM WIL	JK	CCC DDTIME ID ID C	LE
.380	DDTN'T, DDTNMITNING I / DTOTM HOW HIS PROCH	PG	COMPANY THE OWNER CONTRACT	CD
• 385	PRINT: PRINT"ENDING IS LESS THAN STARTING!": B=0:GOTO41	10		ID
	······································		010 00000495:PRIMI : ;:0010050	Έ

WIZARD TAG II FROM PAGE 22

Starting address in hex: C000 Ending address in hex: CF55 SYS to start: 49152

Flankspeed	requi	red fo	or ent	ry! Se	e pag	e 83.				C168: C1C0:	18	69	80 80	85	FB DO	A5 F0	FC A9	69 D1	50 53
0000:	20	E5	CA	20	31	C8	20	BO	BB	C1C8: C1D0:	00 85	85 02	FC A9	CA 04	85	03	A9 A2	0C	3D
C008:	CB	20	05	C5	A9	00	8D	08	FD	C1D9:	AO	15	B1	FB	91	02	88	10	68
C010:	DC	20	03	C2	20	DO	C3	20	A7	C1E0:	F9	18	A5	02	69	28	85	02	B3
C018:	25	C4	20	8E	C5	20	E6	C5	43	C1E8:	A5	03	69	00	85	03	18	A5	41
C020:	20	2 A	C6	20	3C	co	20	AB	14	C1F0:	FB	69	80	85	FB	A5	FC	69	64
C028:	C1	20	F6	C7	AD	56	CO	DO	5E	C1F8:	00	85	FC	CA	10	DA	60	6 A	FB
C030:	27	AD	57	CO	FO	DB	4C	69	9F	C200:	42	00	60	AD	00	DC	C9	7 F	76
C038:	C1	00	00	()()	EE	3 A	CO	AD	91	C208:	FO	F8	8D	01	C2	C9	77	DU	55
C040:	3 A	CO	DO	F8	EE	3B	CO	AD	9D	C210:	31	AD	FF	C1	C9	6B	DO	01	B7
C048:	3 B	CU	C9	OC	DO	EE	A 9	00	83	C218:	60	A 2	00	AD	00	C2	DD	C2	2C
C050:	8D	3B	CO	60	00	00	00	00	3A	C220:	C3	FO	06	E8	EO	00	DO	F3	75
C058:	AD	61	07	C9	B9	DO	03	4C	12	C228:	60	EE	FF	C1	20	9D	C3	AD	68
C060:	13	C1	38	AD	7E	CO	E9	0A	4E	C230:	F8	07	C9	EO	FO	06 E1	A9	EO	5C
C068:	8D	7E	C0 07	A 2 A 9	00	BD 9D	1F 06	CF DB	84 46	C238: C240:	8D 07	F8 60	07 C9	60 7B	A9 D0	E1 31	8D AD	F8 FF	38 9C
C070:	9D	06 E0	00	DO	52 F0	A9	6E	8D	40 B5	C240:	C1	C9	01	DO	01	60	AD A2	гг ()()	A9
C078: C080:	E8 3A	C1	20	3B	C1	CE	3A	C1	64	C240:	AD	00	C2	DD	C2	C3	FO	06	10
C088:	AD	3A	C1	DO	F5	A2	00	BD	59	C258:	E8	EO	00	DO	F3	60	CE	FF	22
C090:	2B	CF	9D	01	07	A9	01	9D	79	C260:	C1	20	9D	C3	AD	F8	07	C9	1 B
C098:	01	DB	E8	EO	16	DO	FO	EE	06	C268:	E2	FO	06	A9	E2	8D	F8	07	5C
COAO:	61	07	AD	00	DC	C9	6F	FO	BD	C270:	60	A9	E3	8D	F8	07	60	C9	16
COA8:	OC	20	3C	CO	20	E6	C5	20	BE	C278:	7 D	FO	03	4C	02	C3	AD	()()	A9
COBO:	F6	C7	4C	A 2	CO	A 2	00	A9	6B	C280:	C2	C9	42	DO	01	60	C9	3C	87
C0B8:	20	9D	01	07	E8	EO	16	DO	2 F	C288:	90	03	4C	CD	C2	C9	36	90	89
COCO:	F8	AD	2C	C4	C9	01	FO	OC	20	C290:	03	4 C	DD	C2	C9	30	90	03	OE
C0C8:	CE	D7	C3	CE	2 C	C4	CE	73	35	C298:	4 C	CD	C2	C9	2 A	90	03	4C	49
CODO:	C7	CE	EO	C6	20	31	C8	20	49	C2A0:	DD	C2	C9	24	90	03	4C	CD	DC
COD8:	68	CC	20	05	C5	AO	11	80	37	C2A8:	C2	C9	1E	90	03	4C	DD	C2	D3
COEO:	OD	C6	88	80	16	C6	A9	00	50	C2B0: C2B8:	C9 12	18 90	90 03	03 4C	4C DD	CD C2	C2 C9	C9 0C	CC 21
COE8: COFO:	8D CE	3A 8D	C1 FF	AE CO	3A BD	C1 8D	BD CE	85 8D	60 B5	C2C0:	90	03	4C	CD	C2	C9	06	90	91
COF9:	00	C1	AO	00	A9	AO	99	00	3F	C2C8:	04	4C	DD	C2	60	AD	FF	C1	89
C100:	04	C8	CO	02	DO	F8	EE	34	82	C2D0:	C9	11	FO	15	C9	36	FO	11	B3
C108:	C1	AD	3Å	C1	C9	08	DO	DB	F1	C2D8:	C9	5B	FO	OD	60	AD	FF	C1	CB
C110:	4C	00	CO	A2	00	BD	41	CF	9A	C2E0:	C9	22	FO	05		4 A	FO	01	C8
C118:	9D	5A	ſ)4	A9	01	9D	5A	D8	8F	C2E8:	60	EE	00	C2	20	9D	C3	AD	2 A
C120:	E8	EO	14	DO	FO	AD	00	DC	4 A	C2F0:	F8	07	C9		FO		A9	E4	25
C128:	C9	6 F	DO		4C	84	C1	20	E7	C2F8:	8 D	F8	07			E5	8 D		FC
C130:	E6	C5	C8		00	DO	FB	4C	7 F	C300:	07		C9		FO		4 C	94	84
C138:	25	C1	00	EE	58	07	AD	58	73	C308:	C3	AD	00		C9		DO	01	D7
C140:	07	C9	BA	FO	03	4C	62	C1	30	C310:	60		07	BO	03	4C	5F	C3	64
C148:	A9	BO		58	07	EE	57	07	DC	C318:		OD	BO		4C	6F	C3 C9	C9	EB
C150: C158:	AD	57	07	C9	B6	F0 57	03	4C EE	1D B1	.C320: C328:	13 B0	B0 03		4C 6F	5F C3	C3 C9	1F	19 B0	39 F4
C160:	62 55	C1 07	A9 20	BO A7	8D C7	20	07 3C	CO	69	C330:	03	4C	5F	C3	C9	25	BO	03	45
C168:	60	A2	00	BD	F3	CE	9D	59	E2	C338:	4C	6F			2B	BO	03	4C	AC
C170:	04	BD	09		9D	81	04	A9		C340:	5F	C3		31	BO	03	4C	6F	CD
C178:	01	9D					D8	E8	2 A	C348:	C3					4C	5F	C3	30
C180:	EO			E7				D7		C350:	C9			03			C3	C9	54
-																			

C188: C3 8D 2C C4 8D 73 C7 8D 21

88 8C

FF C1 18

C9 6F D0 F9

OD C6

C1B8: 00 C2 E0 00 F0 10 A5 FB

C1B0: FB A9 60 69 00 85 FC

7E CO AO BD

16 C6

4C

85 76

AE 51

FB

7B

FE

C190: E0 C6 A9 6E 8D

C1A8: 00 C0 00 AD

OO DC

C198: 11 8C

CIAO: AD

C358:	43	BO	03	4C	5F	C3	60	AD	СС	C528:	1 B	D4	C9	67	BO	F9	A8	A2	3F
C360:	FF	C1	C9	11	FO	15	C9	36	03	C530:	27	84	99	84	78	C8	E8	EO	11
C368:	FO	11	C9	5B	FO	OD	60	AD	9B	C538:	29	DO	F6	18	A5	A 2	69	0A	FC
C370: C378:	FF FO	C1 01	C9 60	22 CE	F0 00	05 C2	C9 20	4 A 9 D	28	C540:	C5	A 2	DO	FC	EE	04	C5	AD	DC
C380:	C3	AD	F8	07	C9	E4	20 F0	90	1A 97	C548:	04	C5	C9	06	DO	CB	AE	1B	48
C388:	A9	E4	8D	F8	07	60	A9	E5	94	C550: C558:	D4 20	E0 83	68 C5	BO E8	F9 C8	A0 98	3A 20	98	80
C390:	8D	F8	07	60	C9	6F	DÓ	03	8B	C560:	C5	18	AD	84	C5	69	20 7F	83 8D	AF AC
C398:	20	2 A	C6	60	00	AD	90	C3	18	C568:	84	C5	C8	98	20	83	C5	E8	66
C3A0:	FO	10	CE	9C	С3	A 9	80	8 D	88	C570:	C8	98	20	83	C5	20	BA	C8	DE
C3A8:	12	D4	AG	00	C8	CÚ		DO	8 A	C578:	A 9	00	8D	ſ)4	C5	A9	0A	8 D	BA
C3B0:	FB	60	EE	90	C3	A9	81	8D	15	C580:	84	C5	60	9D	OB	63	60	84	1C
C3B8: C3C0:	12 FB	D4 60	A0 00	00	C8	C0	00	DO	9A	C588:	7E	78	72	60	66	00	AD	09	7B
C3C8:	гь 24	2A	30	06 36	0C 3C	12 42	18	1E 00	77 FB	C590:	DC	29	OF	8D	8D	C5	C9	00	50
C3D0:	EE	CE	C3	AD	CE	C3	C9	08	64	C598: C5A0:	D0 C5	04 CE	8D 58	97 07	C5 AD	60 58	8D 07	97 C9	DD 6B
C3D8:	DO	46	A9	00	8D	CE	C3	AE	68	C5A8:	AF	FO	01	60	AD A9	B9	8D	58	F3
C3E0:	CF	C3	A9	20	9D	8 A	69	9D	6D	C5B0:	07	CE	57	07	AD	57	07	C9	BA
C3E8:	84	75	9D	8A	81	E8	8 E	CF	D9	C5B8:	AF	FO	01	60	A9	B5	8D	57	FE
C3F0:	C3	A9	2B	9D	84	69	9D	84	43	C5C0:	07	CE	55	07	AD	55	07	C9	C6
C3F8: C400:	75	9D 00	8A on	81 CF	EO	6B	DO	10	45	C5C8:	AF	FO	01	60	A 9	00	8D	OB	OD
C400:	A9 8A	69	8D 9D	CF 8A	C3 75	A9 9D	20 8A	9D 81	32 43	C5D0:	DC	A9	BO	8D	54	07	8D	55	D3
C410:	AD	F2	C3	C9	2B	DO	06	EE	45 2F	C5D8: C5E0:	07 57	8D C0	57 60	07	8D 00	58 00	07 EE	EE	A7
C418:	F2	C3	4C	20	C4	CE	F2	C3	85	C5E8:	C5	AD	E4	C5	C9	02	DO	E4 39	2D DC
C420:	60	00	00	00	60	EE	23	C4	B7	C5F0:	A9	00	8D	E4	C5	AD	E5	C5	2C
C428:	AD	23	C4	C9	08	DO	F5	A 9	FF	C5F8:	DO	18	EE	E5	C5	AE	E3	C5	D4
C430:	00	8D	23	C4	A9	79	8D	65	BB	C600:	BD	CD	CD	8D	00	D4	BD	29	A2
C438: C440:	C4	8D	A4	C4	18	A9	D6	6D	F9	C608:	CE	8D	01	D4	A 9	11	8D	Ŋ4	86
C440:	21 A9	C4 6D	8D 8D	64 68	C4 C4	8D 8D	A3 A7	C4 C4	D2 14	C610:	D4	60	CE	E5	C5	A9	10	8D	07
C450:	38	A9	A9	ED	21	C4	8D	67	A4	C618: C620:	04 C9	D4 5C	EE DO	E3 05	C5 A9	AD 00	E3 8D	C5 E3	EO
C458:	C4	8D	AG	C4	A9	00	8D	22	6F	C628:	C5	60	AG	00	A9 B9	C2	C3	CD	37 FC
C460:	C4	A9	20	8D	D6	79	8D	A9	04	C630:	00	C2	FO	05	C8	CÓ	00	DO	4F
C468:	6D	18	AD	64	C4	69	80	8D	3C	C638:	F3	B9	CE	C7	8D	4A	C6	18	33
C470:	64	C4	BO	03	4C	7 A	C4	EE	C7	C640:	AD	FF	C1	69	89	8 D	49	C6	40
C478:	65 0 D	C4	18	AD	67	C4	69	80	7E	C648:	AD	00	60	C9	26	BO	01	60	58
C480: C488:	EE	67 68	C4	EE	22	4C C4	8B AD		8A 4A	C650:	C9			03		84			7C
C490:	C4	C9	05	DO	CC	CE	A6	C4	FB	C658: C660:	28 D0	D0 03	03 4C	4C C2	8A C6	C6 C9	C9 2A	29 DC	E4 CE
C498:	EE	A3	C4	A9	00	8D			OE	C668:	03	4C	C2	C6	C9	2B	DO	D0 03	0A
C4A0:	A 9	29	8D	D6	79	8D	A8		F4	C670:	4C	57	C7	C9	2C	DO	03	4C	F1
C4A8:	18	AD	A3		69	80	8D		F1	C678:	57	C7	C9	3C	DO	03	4C	92	50
			03		B9		EE		87	C680:	C7	C9	3D	DO	03	4C	92	C7	C9
C4B8: C4C0:	C4 A6	18	AD BO	A6 03	C4 4C	CA	80		26	C688:	60	00	AD	4 A	C6	8D	9B	C6	97
C4C8:	A7	C4	EE		40 C4	AD	C4 22	EE C4	AA 9F	C690: C698:	A9 20	8A 99	8D 00	9A 60	C6	AO	00	A9	FD
C4D0:		05	DO		EE	21	C4		BF	C6A0:	F8	AE	89	C6	C8 BD	C() 85	6C CE	DO 8D	79 38
C4D8:	21	C4	C9		DO	25	A9		45	C6A8:	B6	C6	BD	8D	CE	8D	B7	C6	4C
C4E0:	8D	21	C4	A9	20	8D	F3	79	19	C6B0:	AO	27	A2	00	98	9D	00	60	B1
C4E8:	8D	73	7 A		F3	7 A	8D	73	61	C6B8:	C8	E8	EO	02	DO	F6	EE	89	8D
C4F0:	7B	8D	F3		8D	80	6D	8D	7E	C6C0:	C6		A9	EO	8D	F8	07	A9	A9
C4F8: C500:	OC 8D	6E 8C	8D 6F		6E 00	8D AG	0C 27	6F 8C	05	C6C8:	()() OF	8D	91	C7	20	25	C4	20	D9
C508:	F4	7B	8C	8A	6F	C8	8C		3E 4A	C6D0: C6D8:	8E 45	C5 EE	AD 91	21 C7	C4 AD	C9 91	00	FO	73
C510:	7B	80	8B	6F	A9	00	8D	04	4E	C6E0:	45 ()8	DO	E9	EE	AD F8	91 07	C7 AD	C9 F8	37 39
C518:	C5	AE	04	C5	A9	84		33		C6E8:	07	C9	E5	DO	05	A9	EO	ro 8D	8D
C520:	C5	BD	87	C5	8D	34			26	C6F0:	F8			00		C9	30		4C
																		1	

C6F8:	06	CE	FF	C1	4C	02	C7	EE	94	C8C8:	00	00	00	04	00	09	09	00	DE	
C700:	FF	C1	20	AB	C1	20	F6	C7	2E	C8D0:	00	00	00	00	05	05	00	03	DD	
										C8D8:	00	02	80	01	01	00	00	00	5D	
C708:	20	8E	C5	AD	21	C4	C9	00	D9											
C710:	FO	0C	20	30	CO	20	A7	C7	B9	C8E0:	OF	00	00	00	00	00	00	00	EF	
C718:	20	E6	C5	4C	C7	C6	A9	E 2	4C	C8E8:	00	00	00	00	00	00	00	80	69	
C720:	8D	F8	07	EE	F8	07	AD	F8	43	C8F0:	80	00	00	80	00	00	00	00	F1	
C728:	07	C9	E7	DO	05	A9	E2	8 D	DO	C8F8:	()()	8F	A4	85	00	00	00	00	B2	
C730:	F8	07	20	3C	CO	20	E6	C5	1A	C900:	00	00	00	00	00	00	00	00	00	
C738:	20	A7	C7	20	F6	C7	20	AB	72	C908:	00	00	00	1B	00	00	00	01	24	
C740:	C1	20	8E	C5	EE	00	C2	AD	D5	C910:	D8	00	1D	00	00	00	01	00	07	
C748:	00	C2	C9	42	DO	D5	20	AB	89	C918:	00	00	0B	00				09	3D	
															06	0A	01			
C750:	C1	A9	E6	8D	F8	07	60	A9	3A	C920:	07	0A	00	07	07	00	00	00	3F	
C758:	E6	8D	F8	07	A 9	00	8D	91	95	C928:	00	FE	00	03	F8	00	03	AA	DO	
C760:	C7	20	DU	C3	20	8E	C5	AD	FE	C930:	00	03	A8	00	00	AO	00	00	7C	
C768:	CF	C3	FO	24	EE	91	C7	AD	07	C938:	AO	00	00	50	00	01	50	00	7 A	
C770:	91	C7	C9	08	DU	EB	EE	FF	47	C940:	01	50	00	06	50	00	01	50	39	
C778:	C1	20	AB	C1	20	F6	C7	AD	54	C948:	00	01	DG	50	01	50	00	00	6B	
C780:	CF	C3	FO	OC	20	3C	CO	20	4 E	C950:	50	00	00	14	00	00	54	00	09	
C788:	E6	C5	20	A 7	C7	4C	5C	C7	35	C958:	01	50	00	02	10	00	02	90	4E	
C790:	60	00	AD	89	C6	C9	08	FO	B1	C960:	00	00	28	00	00	00	00	00	88	
C798:	01	60	AG	41	80	OD	C6	88	C4	C968:	00	00	00	00	FE	00	03	F8	63	
	1000000						60			C970:	00	03	AA	00	03	A8		00	C9	
C7A0:	80	16	C6	EE	56	CO		A9	14								00		100 M 10	
C7A8:	21	8D	12	D4	8D	OE	D4	A2	51	C978:	AG	00	00	AG	00	00	50	00	0A	
C7B0:	00	E8	8E	OF	D4	EO	00	DO	BD	C980:	01	50	00	01	50	00	06	54	7 D	
C7B8:	F8	A 9	40	8D	12	D4	E8	EO	D9	C988:	00	01	56	00	01	50	00	01	32	
C7C0:	00	DO	FB	A 9	00	8D	OE	D4	A7	C990:	50	00	01	50	00	05	14	00	4 B	
C7C8:	A9	03	8D	OF	D4	60	63	66	11	C998:	14	05	00	50	01	00	40	01	44	
C7D0:	69	6C	6F	72	75	78	7 B	7 E	70	C9A0:	00	AO	02	80	00	00	00	()()	C3	
C7D8:	81	84	D1	F9	21	49	71	99	20	C9A8:	02	FC	00	00	BF	00	02	AB	15	
C7E0:	C1	E9	11	39	61	89	B1	D8	4C	C9B0:	00	00	AB	00	00	28	00	00	84	
C7E8:	D8	D9	D9	D9	D9	D9	D9	DA	B7	C9B8:	28	00	00	14	00	00	15	00	0A	
C7F0:	DA	DA	DA	DA	09	00	A9	00	OF	C9C0:	00	15	00	00	15	80	00	15	80	
C7F8:										the second reality										
	8D	F5	C7	AE	F5	C7	BD	DA	49	C9C8:	00	00	15	00	00	15	00	00	F2	
C800:	C7	8D	10	C8	BD	E7	C7	8D	29	C9D0:	14	00	00	50	00	00	54	00	89	
C808:	11	C8	A 2	00	AD	F4	C7	9D	80	C9D8:	00	15	00	00	12	00	00	1A	1 A	
C810:	D1	D8	E8	EO	16	DO	F8	EE	53	C9E0:	00	00	AO	00	00	00	00	00	81	
C818:	F5	C7	AD	F5	C7	C9	OD	DU	E8	C9E8:	00	00	00	02	FC	00	00	BF	A7	
C820:	DA	EE	F4	C7	AD	F4	C7	C9	DA	C9F0:	00	02	AB	00	00	AB	00	00	4 A	
C828:	10	DO	05	A9	09	8D	F4	C7	OB	C9F8:	28	00	00	28	00	00	14	00	5D	
C830:	60	A2	00	BD	25	C9	9D	00	7 D	CAOO:	00	15	00	00	15	00	00	55	7 F	
C838:	38	BD	E5	C9	9D	CO	38	BD	32	CA08:	80	02	55	00	00	15	00	()()	F4	
C840:	A 5	CA	9D	80	39	E8	EO	CO	92	CA10:	15	00	00	15	00	00	51	40	CB	
C848:	DO	E9	A2	00	BD	FA	C8	9D	C4	CA18:	01	40	50	01	00	14	01	00	BF	
C850:	00	DÓ	E8	EO	2B	DO	F5	Â9	86	CA20:	04	0A	00	28	00	00	00	00	56	
C858:	00	8D	21	C4	8D	22	C4	8D	CD	CA28:	00	30	00	00	FF	00	00	FF	64	
C860:																				
	CF	C3	8D	CE	C3	8D	04	C5	6B	CA30:	34	00	FF	14	00	30	14	00	C8	
C868:	8D	E3	C5	8D	56	CO	8D	E4	B6	CA38:	15	14	00	55	50	01	55	00	5D	
C870:	C5	8D	23	C4	8D	8D	C5	8 D	1 A	CA40:	01	15	00	01	75	00	00	55	22	
C878:	E5	C5	8D	89	C6	8D	54	CO	A4	CA48:	00	00	55	00	00	55	00	00	F2	
C880:	8D	55	CO	8D	9C	C3	8D	91	31	CA50:	51	00	00	41	00	00	43	00	26	
C888:	C7	8D	57	CO	8D	F5	C7	8D	CE	CA58:	00	42	00	00	40	00	00	CO	9B	
C890:	OB	DC	8D	0C	DC	8D	OD	DC	66	CA60:	00	00	80	00	00	00	3C	00	1 D	
C898:	A9	6A	8D	FF	CI	A9	42	8D	75	CA68:	00	FF	00	00	FF	00	00	FF	68	
C8A0:	00	C2	A9	09	8D	F4	C7	A9	0A	CA70:	00	00	30	00	00	14	00	00	CO	
C8A8:	EO	8D	F8	07	A2	00	BD	E1	59	CA78:	15	00	00	55	40	01	55	50	C9	
											01	15			55					
C8B0:	C8	9D	00	D4	E8	EO	19	DO	9F	CA80:			10	01		10	00	75	82	
C8B8:	F5	60	A2 EO	00	BD	C8	C8	9D	9E	CA88:	10	00	55	30	00	55	00	00	73	
C8C0:	00	D4	E8	EO	19	טע	F5	60	9F	CA90:	45	00	00	41	00	00	C1	00	D8	

		Turner 1																		
CA98:	00	81	00	00	01	00	00	03	1 E	CC68:	A 2	00	A9	20	9D	00	60	E8	BB	
CAAO:	00	00	02	00	00	50	00	nn	A2	CC70:	EO	50	DO	F8	EE	6E	CC	AD	F2	
CAA8:	00	00	00	00	00	()()	00	00	A8	CC78:	6E	CC	C9	92	DO	EA	A9	60	D5	
CABO:	()()	00	00	00	()()	00	00	00	BO	CC80:	8D	6E	CC	A 2	00	A9	25	9D	58	
CAB8:	00	00	00	00	00	00	00	00	B8	CC88:	00	60	9D	00	85	9D	00	86	30	
CACO:	00	00	00	00	00	00	00	00	CO	CC90:	9D	00	87	E8	A9	26	2.00			
the second s															78.5		9D	00	OC	
CAC8:	00	00	00	00	20	00	00	AG	89	CC98:	60	9D	00	85	9D	00	86	9D	DD	
CADO:	16	08	A8	40	08	E9	55	54	73	CCAO:	00	87	E8	EO	00	DO	DE	A 2	44	
CAD8:	E9	55	80	E9	55	56	F1	40	60	CCA8:	00	A9	25	9D	00	61	E8	A9	09	
CAEO:	52	01	58	50	50	AD	OE	DC	25	CCBO:	26	9D	00	61	E8	EO	80	DO	FO	
CAE8:	29	FE	8D	OE	DC	A5	01	29	59	CCB8:	FO	EE	B3	CC	EE	B3	CC	EE	77	
CAFO:	FB	85	01	A2	00	BD	00	DO	A4	CCC0:	B3	CC	EE	AD	CC	EE	AD	CC	14	
CAF8:	9D	00	30	E8	EO	00	DO	F5	57	CCC8:	EE	AD	CC	AD	AD	CC	C9	88	AC	
CB00:	EE	F7	CA	EE	FA	CA	AD	FA	OF											
										CCDO:	DO	D5	A9	61	8D	B3	CC	8D	1E	
CB08:	CA	C9	37	DO	E6	A9	30	8D	F2	CCD8:	AD	CC	A 9	00	8D	55	CF	AE	5E	
CB10:	FA	CA	A9	DO	8D	F7	CA	A 5	46	CCE0:	55	CF	BD	95	CD	8D	FF	CC	81	
CB18:	01	09	04	85	01	AD	OE	DC	45	CCE8:	8D	04	CD	BD	B1	CD	8D	00	13	
CB20:	09	01	8D	0E	DC	A 2	00	BD	03	CCF0:	CD	8D	05	CD	EE	04	CD	A9	89	
CB28:	40	CB	9D	18	31	E8	EO	50	35	CCF8:	00	8D	56	CF	A9	23	8D	00	07	
CB30:	DO	F5	A2	00	BD	90	CB	9D	51	CD00:	60	A9	24	8D	00	60	18	AD	E1	
CB38:	DO	31	E8	EO	20	DO	F5	60	4B	CD08:	FF	CC	69	80	8D	FF	CC	BO	C9	
CB40:	60	6A	55	60	60	6A	55	60	41	CD10:	03	4C	17					-		
														CD	EE	00	CD	AD	AE	
CB48:	06	A6	56	06	06	A6	56	06	5A	CD18:	FF	CC	8D	04	CD	EE	04	CD	05	
CB50:	AA	AA	AA	55	A6	A6	A6	55	EE	CD20:	AD	00	CD	8D	05	CD	EE	56	41	
CB58:	9A	9A	9A	55	AA	AA	AA	55	D2	CD28:	CF	AD	56	CF	C9	1)4	DO	CC	37	
CB60:	00	FC	CF	CC	FC	00	00	50	F6	CD30:	EE	55	CF	AD	55	CF	C9	1C	FC	
CB68:	00	00	FF	33	33	03	00	00	D1	CD38:	DO	A5	A9	00	8D	55	CF	18	23	
CB70:	7F	DF	F7	F7	F7	F7	DF	7F	OF	CD40:	A9	80	6D	55	CF	8D	5C	CD	B4	
CB78:	FD	F7	DF	DF	DF	DF	F7	FD	E3	CD48:	18	A9	F6	6D	55	CF	8D	5F	80	
CB80:	00	00	00	00	00	00	AA	FF	2B	CD50:	CD	A9	61	8D	5D	CD	8D	60	CF	
CB88:	00	00	00	00	00	28	BE	C3	33	CD58:	CD	A9	25	8D	80	61	8D	F5	E7	
CB90:	00	OE	3B	2E	3F	15	5D	55	OF	CD60:	61	18	AD	5C	CD	69	80	8D	29	
CB993:																				
	00	EO	B8	EC	FC	54	75	55	3B	CD68:	50	CD	BO	03	4C	72	CD	EE	C1	
CBAO:	16	16	3F	35	3D	OF	OF	03	9F	CD70:	5D	CD	18	AD	5F	CD	69	80	78	
CBA8:	94	94	FC	5C	7 C	FO	FO	CO	4 A	CD78:	8D	5F	CD	BO	03	4C	83	CD	84	
CBB0:	A9	99	20	D2	FF	A9	93	20	44	CD80:	EE	60	CD	AD	60	CD	C9	85	C8	
CBB8:	D2	FF	A 2	00	A9	AG	9D	A8	BE	CD88:	90	CF	EE	55	CF	AD	55	CF	CF	
CBCO:	ſ14	9D	D8	06	A9	07	9D	A8	38	CD90:	C9	0A	DO	AB	60	1A	3F	64	FE	
CBC8:	D8	9D	D8	DA	E8	EO	18	DO	A5	CD98:	2B	53	1A	3F	64	2B	53	1A	6D	
CBDO:	EB	A 2	00	A9	AO	9D		04	10	CDAO:	3F	64	2 B	53	1 A	3F	64	2B	AB	
CBD8:	9D	E7	04	9D	98	05	9D	AF	EA	CDA8:	53	14	3F	64	2B	53	14	3F	91	
CBEO:	05	9D	10	06	9D	27	06	A9	0E	CDBO:	64	64	64							
														64	67	67	6A	6A	E5	
CBE8:	07	9D	DO	D8	9D	E7	D8	9D	33	CDB8:	6A	6D	6D	70	70	70	73	73	36	
CBF0:	98	D9	9D	AF	D9	9D	10	DA	13	CDC0:	76	76	76	79	79	7C	7C	7C	80	
CBF8:	9D	27	DA	18	84	69	28	AA	77	CDC8:	7 F	7 F	82	82	82	68	8F	8F	D6	
CC00:	EO	C8	DO	CF	A 2	00	BD	95	40	CDD0:	8F	8F	55	18	8F	1 F	D1	D2	5B	
CC08:	CE	9D	00	04	A9	03	9D	()()	C2	CDD8:	8F	18	00	8F	00	C3	D2	18	BE	
CC10:	D8	E8	EO	28	DO	FO	A2	00	3F	CDE0:	8F	18		8F	8F	8F	D2	D2	DC	
CC18:	BD	BD	CE	9D	2B	07	BD	CF	BF	CDE8:	00	00		8F	8F	8F	8F	00	8F	
CC20:	CE	9D	53	07	BD	E1	CE	9D	F2	CDEO:	18	8F		D1	D2	8F	or 18			
CC28:	7B	07	A9	02	9D	2B	DB	9D										00	04	
CC30:									98	CDF8:		C3		18	8F	18	8F		FD	
	53	DB	9D	7B	DB	E8	EO	12	30	CE00:	68	8F	68	8F	68	8F	68	8F	DF	
CC38:	DO	DE	A 2	00	A 9	01	9D	54	27	CE08:	68	8F	68	8F	68	D1	00	D1	r)4	
CC40:	DB	E8	EO	05	DO	F8	8 D	61	A3	CE10:	C3	D1	C3	D2	C3	D2	8F	30	92	
CC48:	DB	A 2	00	BD	85	CE	8D	5C	C2	CE18:	8F	00	D2	00	C3	D1	C3	D2	A6	
CC50:	CC	BD	8D	CE	8D	5D	CC	A9	98	CE20:	C3	D2	8F		8F	00	D2	00	D8	
CC58:	AG	AO	00	99	43	05			05	CE28:		09	0A	0C	0A	OC	00	OE	3E	
CC60:	02			E8					B2	CE30:	0C	15				OE			98	
		.,	10	10	1.7		5.5	15	02	015.7.	.,0	13	12	.)1	.,,,	OF	.,,,		90	

IMPORTANT! Letters on white background are Bug Repelle and provide other essential information on enter	ent line codes. Do not enter them! Pages 81 and 82 explain these codes ering Ahoy! programs. Refer to these pages before entering any programs!
0200, 66 16 6E 6E 60 6E 66 60 0D	166 V G. L LIDAD D. LATED/26/PUPMEG
CE38: 00 10 OF OE OC OE 00 OC 8B	•100 X=0:J=J+12:D=D+1:IFD<20THEN50 LE
CE40: 0A 0C 0F 0F 00 00 09 0A 87	•110 K=S+40:HI=INT(K/256):LO=K-(HI*256):P
CE48: 0C 0A 0C 00 0E 0C 15 12 AB	OKES+8,LO:POKES+10,HI MH
CE50: OF OC OE OO OC 10 OF OE B2	•120 PRINT"THE DATA IS OK[3"."]":PRINT PF
CE58: OC OE OC OA O9 OA O9 OA AE	•130 PRINT"SYS"S"TO USE[3"."]":END AM
CE60: 09 0A 09 0A 09 0A 09 0A AC	·140 DATA169,79,32,210,255,169,78,162,48,
CE68: 09 12 00 12 10 12 10 0F D6	160,207,236,1805 JK
CE70: 10 OF OC OB OC OO OF OO C1	·150 DATA0, 3, 208, 14, 204, 1, 3, 208, 9, 162, 139
CE78: 10 12 10 OF 10 OF 0C OB EF	,160,1111 NP
CE80: 0C 00 0F 00 0F 43 93 E3 65	·160 DATA227, 169, 70, 32, 210, 255, 32, 210, 255
CE88: 33 63 B3 03 53 05 05 05 38	,142,0,3,1605 EL
CE90: 06 05 05 06 06 A0 A0 A0 8E	•170 DATA140,1,3,96,173,0,2,201,83,240,3,
CE98: AO AO AO AO 97 89 9A 81 58	76,1018 LJ
CEAO: 92 84 AO 94 81 87 AO 89 20	·180 DATA139,227,32,121,0,240,248,201,34,
CEA8: 89 A0 AD A0 94 88 85 A0 64	208,244,164,1858 FF
CEBO: 93 85 91 95 85 8C AO AO 44	•190 DATA122,200,132,251,164,123,132,252,
CEB8: A0 A0 A0 A0 A0 A0 94 89 9A	32,115,0,201,1724 AD
CECO: 8D 85 92 A0 20 20 20 20 87	•200 DATA0,240,228,201,44,240,224,201,34,
CEDO: BO B2 BA B3 BO AO 2O 2O 34	•210 DATA122,56,229,251,240,111,201,17,14
CED8: 20 20 A0 A0 A0 B1 A0 A0 ED	4,2,169,16,1558 GA
CEED: AD AD AD AD AD AD AD AD E5	•220 DATA133,253,169,255,133,2,32,115,0,1
CEE8: 20 20 20 20 A0 A0 A0 A0 EB	84,80,98,1454 IP
CEFO: AO AO AO 20 19 OF 15 20 50	•230 DATA192,0,208,83,224,1,240,4,224,8,2
CEF8: 12 01 0E 20 0F 15 14 20 92	08,75,1467 00
CF00: 0F 06 20 14 09 0D 05 21 85	·240 DATA134,254,184,80,81,134,63,132,64,
CF08: 20 10 12 05 13 13 20 06 9B	32,121,0,1279 NN
CF10: 09 12 05 20 14 0F 20 07 9A	·250 DATA201,44,208,59,184,80,76,196,64,1
CF18: 0F 20 01 07 01 09 0E 01 68	44,55,208,1519 GG
CF20: 04 04 09 0E 07 20 20 14 9A	·260 DATA6, 228, 63, 144, 49, 240, 47, 232, 208, 7
CF28: 09 0D 05 10 12 05 13 13 90	,200,208,1632 PM
CF30: 20 06 09 12 05 20 20 17 CD	·270 DATA4, 162, 255, 160, 255, 134, 65, 132, 66,
CF38: 08 05 0E 20 12 05 01 04 8F	169,1,166,1569 ML
CF40: 19 21 20 17 05 20 08 01 DF	·280 DATA254,160,0,32,186,255,165,253,166
CF48: 16 05 20 01 20 17 09 0E D2	,251,164,252,2138 ON
CF50: 0E 05 12 20 21 00 B6	·290 DATA32,189,255,169,63,166,65,164,66,
GF50; 0E 05 12 20 21 00 BO	32,216,255,1672 FG
BATA EVADEC	
DATA EXPRESS	•300 DATA76,116,164,162,11,44,162,14,44,1 62,8,76,1039 MK
FROM PAGE 28	
IROM FACE AU	•310 DATA58,164,32,121,0,240,240,201,44,2
	08,236,32,1576 FA
•10 REM *** DATA EXPRESS *** BUCK CHILDRE	•320 DATA115,0,32,138,173,32,247,183,166,
SS *** KF	20,164,21,1291 LC
•20 REM *** P.O. BOX 13575 SALEM, OR 9730	•330 DATA230, 2, 165, 2, 240, 130, 201, 1, 240, 14
9 *** OA	3,208,155,1717 ND

- KEM OA 9 ***
- ·30 PRINTCHR\$(147)"LOADING AND CHECKING D ATA LINE:" NN
- ·40 S=53000: J=S: REM *** CHANGE S TO RELOC EL ATE *** PL
- •50 FORB=0T011:READA
- •60 IFB=0THENL=PEEK(64)*256+PEEK(63):PRIN EL TCHR\$(19)TAB(31)L:PRINT EN
- •70 IFA<00RA>255THEN90
- •80 POKEJ+B, A:X=X+A:NEXTB:READA:IFA=XTHEN DM 100 CI
- .90 PRINT"ERROR IN DATA LINE:"L:END 88 AHOY!

3,208,155,1717 **COMPUTERS IN** CONTROL

FROM PAGE 32

		LED DI	RIVER
•1	REM=		== NM
•2	REM	LED DRIVER	CG
•3	REM	RUPERT REPORT #43	MB
•4	REM	USE CASSETTE PORT MOTOR OUTPUT	BG
•5	REM	TO LIGHT LED	HJ

	•6 REM====================================	CL
	•10 REM ====== INITIALIZATION ========	JA
LE	•20 DEF FNS(B)=PEEK(M) OR 2[UPARROW]B	
	REM SET BIT B OF LOCATION M	HL
MH	• 30 DEF FNC(B)=PEEK(M) AND NOT 2[UPARROW] B :REM CLEAR BIT B OF LOCATION M	
PF	•40 M=0 : POKE M, FNS(4) : REM SET DDR FOR	BA
AM	BIT 4 TO BE OUTPUT	HA
JK	•50 M=1 : POKE M, FNC(4) : REM CLEAR BIT 4	IIA
UR	OF \$1 SO \$192 IS NOT CLEARED BY IRQ	AA
NP	•60 POKE 192.1 :REM SET \$192 SO	
	IRQ DOES NOT TURN MOTOR ON	LG
EL	•70 PK=PEEK(1) : L1=PK AND NOT 32 : L0=PK	
	OR 32 :REM ON AND OFF POKE VALUES	NC
LJ	•80 DF=.50 :REM DUTY FACTOR = 50%	NC
	•90 K=2.5 : P=10[UPARROW]K : W1=DF*P : W0 =P-W1 :REM INITIAL PERIOD AND PULSE W	
FF	=P-W1 :REM INITIAL PERIOD AND PULSE W IDTHS	
AD	•95 PRINT "[CLEAR]" : GOSUB 2000 :REM GRA	PN
AD	PH	KF
AD	•100 REM ====== MAIN LOOP ==========	
AD .	•110 IF DF=0 THEN 130	JE
GA	·120 POKE 1,L1 : FOR N=1 TO W1: NEXT	KO
011	•130 GET A\$: IF A\$<>"" THEN GOSUB 1000	DF
IP	•140 IF DF=1 THEN 120	NI
	•150 POKE 1,LO : FOR N=1 TO WO : NEXT	NO
OC	•160 GET A\$: IF A\$<>"" THEN GOSUB 1000	GL
	•170 GOTO 110	MC
NN	·1000 REM ====== KEYBOARD INPUT =======	OG
	•1010 REM + INCREASES FREQUENCY	MH
GG	•1020 REM - DECREASES FREQUENCY	NN
	•1030 REM $1-9 = DUTY$ FACTOR (10 TO 90%) •1040 REM 0 = TOGGLE DUTY FACTOR (0/100%)	JI
PM	• 1050 REM $0 = 1000 \text{GLE DOIL FACTOR (0/100%)}$	
۹L	•1060 IF VAL(A\$)>0 THEN DF=0.1*VAL(A\$) :	KP
лг	REM 1 TO 9 SELECTED	EM
DN	•1070 IF A\$="0" THEN DF=-1*(DF=0) : REM	LIT
	TOGGLE U OK I	NM
FG	•1080 IF A\$="-" THEN K=K+.5 :TF K>3.5 THE	
	N K=3.5 : REM INCREASE PERIOD	OH
ЧK	•1090 IF A\$="+" THEN K=K5 :IF K<.5 THEN	
	K=.5 :REM DECREASE PERIOD/INCREASE FREQ	FG
FA	•1100 P=10[UPARROW]K :REM GET	0.5
	PERIOD	OE
LC	•1110 W1=DF*P : W0=P-W1 :REM PULSE WIDTHS •1120 CFT A\$ • IF A\$	NO
ND	•1120 GET A\$: IF A\$<>"" THEN 1060 : REM ANY MORE KEYS?	CD
ND I	•1130 GOSUB 2000 :REM DISPLAY BAR GRAPH	GD OL
	•1140 RETURN	AG
	· 2000 REM ====== BARGRAPHS ========	
	•2010 PRINT"[HOME]": : FOR N=1 TO 33 : PR	
	INT"[c V]"; : NEXT : PRINT	IE
R	·2020 PRINT"DUTY FACTOR: "; : GOSUB 2100	PF
M	•2025 IF DF=0 THEN PRINT"0": : GOTO 2040	FF
CG	•2030 FOR N=1 TO DF*10+.1 : PRINT "[c U][
1B	c U]"; : NEXT	IL
BG	•2040 PRINT : PRINT"FREQUENCY : "; : GOS	110
IJ	UB 2100	HO

·2050 FOR N=1 TO 10-3*(K-.5) BK •2060 PRINT"[c 0][c 0]"; : NEXT GJ •2070 RETURN KM ·2100 FOR N=1 TO 20 : PRINT" ": : NEXT DN •2110 FOR N=1 TO 20 : PRINT"[LEFT]"; : NE XT NO •2120 RETURN NO ·2990 REM ===== DUTY FACTOR DEMO ===== LG •2991 REM > ADD LINE 99 GOTO 3000 AH •2992 REM > RAPIDLY MOVE THE LED GH ·2993 REM BACK AND FORTH. OI •2994 REM > LOOK AT THE RELATIVE WIDTHS FG ·2995 REM OF LIGHT AND DARK STREAKS BM ·2996 REM AS THE DUTY FACTOR CHANGES. OI •2997 REM ======== NB ·3000 P0=9 : P1=1 : GOSUB 3050 DC ·3010 P0=5 : P1=5 : GOSUB 3050 EE ·3020 PO=1 : P1=9 : GOSUB 3050 GG ·3030 GOTO 3000 CN •3050 FOR CT=1 TO 50 OE · 3060 POKE 1,LO : FOR N=1 TO PO : NEXT DM ·3070 POKE 1, L1 : FOR N=1 TO P1 : NEXT FA •3080 NEXT : RETURN FL

LED.MON

1 REM			====:		
2 REM		LED.	MON		
3 REM	F	RUPERT RE	PORT	#43	
4 REM		C64 AN	D C1:	28	
5 REM	CONTIN	UOUSLY V.	ARY 1	DUTY CYC	CLE
6 REM	OF LEI	DRIVEN	BY MO	DTOR OUT	TPUT
7 REM	OF CAS	SETTE PO	RT.		
100 .	01400	00 01		;ON TI	EME
110 .	01401	01		;OFF 7	TIME
115 ;P	REPARE	MOTOR OU'	TPUT	:	
116 ;	SET BI	T 4 OF \$	O (DI	OR) FOR	OUTPUT
		BIT 4 OF			
		INTO \$19			DTOR OFF
		A5 00			
130 .	01404	09 10	ORA	#%0001	0000
140 .	01406	85 00	STA	\$00	
150 .	01408	A5 01	LDA	\$01	
160 .	0140A	29 EF	AND	#%1110	1111
170 .	0140C	85 01	STA	\$01	
180 .	0140E	A9 01	LDA	#\$01	
190.	01410	8D 92 01	STA	\$0192	
		IN LOOP :			
195 ;T	URN LED	ON (CLE	AR BI	T 5 OF	\$1)
		A5 01			
210 .	01415	29 DF	AND	#%1101	1111
220 .	01417	85 01	STA	\$01	
225 ;G	ET 'ON'	DELAY V.	ALUE,	DECREM	IENT IT
		L 'PAUSE			2
		AC 00 14			
		CE 00 14			
		20 3A 14			
255 ;T	URN LED	OFF (SE	Г ВІЛ	5 OF \$	51)

IMPORTANT! Letters on white background are **Bug Repellent** line codes. **Do not enter them!** Pages 81 and 82 explain these codes and provide other essential information on entering *Ahoy!* programs. Refer to these pages **before** entering any programs!

260 . 01422 A5 01 LDA \$01	
270 . 01424 09 20 ORA #%0010 0000	
280 . 01426 85 01 STA \$01	
285 ;GET 'OFF' DELAY VALUE, DECREMENT	IT
286 ;THEN CALL 'PAUSE' SUBROUTINE	
290 . 01428 AC 01 14 LDY \$1401	
300 . 0142B EE 01 14 INC \$1401	
310 . 0142E 20 3A 14 JSR \$143A	
315 ;CALL 'GETIN' TO SEE IF ANY KEY	
316 ;HAS BEEN PRESSED. EXIT ON ANY K	EY.
317 ; REPEAT MAIN LOOP OTHERWISE.	
320 . 01431 20 E4 FF JSR \$FFE4	
330 . 01434 FO DD BEQ \$1413	
340 . 01436 60 RTS	
345 ;===== END MAIN LOOP =======	
350 . 01437 EA NOP	
350 . 01437 EA NOP 360 . 01438 EA NOP	
370 . 01439 EA NOP	
375 ; PAUSE SUBROUTINE : LOOP Y TIMES	
380 . 0143A 88 DEY	
390 . 0143B DO FD BNE \$143A	
400 . 0143D 60 RTS	

•100 REM====================================	DE
•110 REM LED.BAS	NH
•120 REM RUPERT REPORT #42	DJ
•130 REM FOR C128/C64	MD
•140 REM====================================	JM
<pre>•150 PRINT"LOADING [3"."]"</pre>	AJ
•160 M=5120 :REM \$1400 INITIAL ADDRESS <<	GL
•170 READ B\$	JE
•180 IF B\$="XX" THEN 240	KP
•185 IF DS\$="" THEN GOSUB 500 : GOTO 200	
:REM C64 ONLY	FB
•190 B=INPUT(B\$) :REM C128 ONLY	EP
•200 CK=CK+B : REM CHECKSUM	JG
•210 POKE M, B	CL
•220 M=M+1	PL
•230 GOTO 170	AA
•240 IF CK<>5824 THEN PRINT"DATA ERROR" :	
STOP :REM <<<<	GD
•250 PRINT"PROGRAM IS LOADED"	JF
•260 SYS 5122 :REM \$1402 START ADDRESS <<	
•270 END	IP
•500 REMLINES 500-600 FOR C64 ONLY	EB
•510 REM CONVERT HEX TO DECIMAL	GH
•520 MS\$=LEFT\$(B\$,1)	FH
•530 LS\$=RIGHT\$(B\$,1)	EN
•540 MS=VAL(MS\$)	DK
•550 IF MS\$>="A" THEN MS=ASC(MS\$)-55	GO
•560 LS=VAL(LS\$)	FM
•570 IF LS\$>="A" THEN LS=ASC(LS\$)-55	GN
•580 B=MS*16+LS	DO
•590 RETURN	NO
•600 REM	KL

	D			,	,	,		,	
5128	DATA	A5,	01,	29,	EF,	85,	01,	A9,	01 MO
5136	DATA	8D,	92,	01,	A5,	01,	29,	DF,	85 AD
5144	DATA	01,	AC,	00,	14,	CE,	nn,	14,	20 JH
5152	DATA	ЗA,	14,	A5,	01,	19,	20,	85,	01 EF
5160	DATA	AC,	01,	14,	EE,	01,	14,	20,	3A NA
5168	DATA	14,	20,	E4,	FF,	FO,	DD,	60,	EA PO
5176	DATA	EA,	EA,	88,	DO,	FD,	60		JH
5183	DATA	XX							IF

·5120 DATA 00, 01, A5, 00, 09, 10, 85, 00 DM

OPTICAL OSCILLATOR

•1 REM ===================================	GN
•2 REM OPTICAL OSCILLATOR	MD
• 3 REM RUPERT REPORT #43	MB
•4 REMC64 AND C128	ND
•5 REM > DRIVE LED FROM MOTOR OUTPUT	HN
•6 REM (PIN C-3) OF CASSETTE PORT.	NN
•7 REM > READ CADMIUM SULPHIDE PHOTOCELL	LG
•8 REM FROM BUTTON A INPUT (PIN 6) OF	PL
•9 REM JOYSTICK CONTROL PORT 2.	HM
•10 REM ===================================	PC
•20 POKE 0, PEEK(0) OR 2[UPARROW]4 :REM	
SET DDR SO BIT 4 OF ADDRESS 1 IS AN OUT	ine
PUT.	HM
•30 POKE 1, PEEK(1) AND NOT 2[UPARROW]4 :R EM CLEAR BIT 4 OF ADDRESS 1	AA
•40 POKE 192,1:REM SET \$192 TO KEEP MOTOR OFF	FP
•50 L1=PEEK(1) AND NOT 2[UPARROW]5 :REM L	
ED ON	GB
•60 LO=PEEK(1) OR 2[UPARROW]5 :REM L	
ED OFF	NP
•70 IF (PEEK(56320) AND 16)=16 THEN POKE	
1,L1 :PRINT "ON",	NE
•80 IF (PEEK(56320) AND 16)= 0 THEN POKE	
1,LO :PRINT "OFF",	J0
•90 GOTO 70	EP
128 SCROLLER	
FROM PAGE 24	

128 SCROLLER BASIC

•1 DATA"A019B032C020D[3"0"]E003F144G251H2 531096J141K224L005M145N1730177P202Q200R2 40" FP 2 DATA"S004T006U220V169W204X238Y002Z076[133[EP]040]136[UPARROW]172[BACKARROW]174 :255;018<024=165>175" BC 3 DATA"?208@225 001!164#176\$223%236&252 254(007)056*105+134-142.197/198[PI]" MK •4 DATA"Z8, A[5"D"]JEA-SA140, LAIJTA-(ANSA2 01,25,FLV<JSANEA205,SAF10,VDJEAV<JSAN" FE •5 DATA"TA201,[EP]FLV39,JTANLA205,TAFLVDJ LAVS[&V216,['162,D+G+HB186,C[BACKARROW](AKE?EZ89," AE

	•6 DATA"CK R48, KY?EZ23, C[BACKARROW]EAB161	
1	, CQOG]MGQOH]MHQWTAFXB>CBPABUAB; CF221, R21	NO
DM	9, I[BACKARROW]EA" •7 DATA"[UPARROW]TAB!C]OGQMG]OHQMH]WLA?XB	MO
MO	>CBPABUAB; CF218, R216, IJKC=G<*[EP][GFY230	
AD JH	.&NKCIJ"	HA
EF	•8 DATA"KC=H<*[EP][HFY230, 'NKCIJKC=G)233.	
NA	[EP][G#Y/&NKCIJKC=H)233,[EP][H#Y/'NKCI23	
PO	2,%SA"	MH
JH	•9 DATA"I[UPARROW]LA[BACKARROW]EAB!CBPAOG	
IF	BXAMGBPABUAOHBDCMHBUAB; CF@B>CBXABDCP%EAR	
DR	Y#242, QWTAF199,"	EH
	 10 DATA"R.IBWCXEA[BACKARROW]EA[UPARROW]L AB!CBXAOGBPAMGBXABDCOHBUAMHBDCB;CF@R\$B>C 	
GN	BPABUAPZEA?244,"	MI
MD	•11 DATA"QWTAF199, R.I[UPARROW]LAOGJ\$COHJ@	MI
MB	CIN\$CMGN@CMHI160, DWEAF IBPABUAQZ188, C[UP	
ND HN	ARROW]EAWSAF"	ID
NN	•12 DATA" IBPABUAQZ207,C[4"D"]Z214,CBRRDD	
LG	:D:D:D:D:D:D:D:D:D:D:DHD:D:D:D:D:D:D:D:	OB
PL	•13 DATA"[PI]"	NC
HM	•14 DIMB(96):GOSUB15:END	HE
PC	<pre>•15 READD\$:FORI=1TOLEN(D\$)STEP4:DE\$=MID\$(</pre>	
	D\$,I,4):D1\$=LEFT\$(DE\$,1)	JG
	•16 IFD1\$="[PI]"THEN18	GC
HM	•17 D2\$=RIGHT\$(DE\$,3):B(ASC(D1\$))=VAL(D2\$	
):NEXT:GOTO15	FG
AA	•18 N\$="128SCROLLER":OPEN15,8,15,"S:"+N\$:	~~
	OPEN1,8,1,"0:"+N\$+",P,W" •19 PRINT#1,CHR\$(000)CHR\$(019);	00
FP	•20 READB\$:FORA=1TOLEN(B\$):A\$=MID\$(B\$,A,1	GE
an):IFA\$=","THENB=VAL(C\$):C\$="":GOTO24	GG
GB	•21 IFA\$<":"ANDA\$>"/"THENC\$=C\$+A\$:NEXT	GC
NP	•22 IFA\$="[PI]"THEN25	AN
11	•23 B=B(ASC(A\$))	CC
NE	•24 C=C+B:PRINT#1,CHR\$(B);:NEXT:GOTO20	LI
	•25 IFC<> 58713 THENPRINT"CHECK FOR TYPIN	
JO	G ERROR":GOTO27	PK
EP	•26 PRINTN\$" SAVED TO DISK"	AH
	•27 CLOSE1:CLOSE15:RETURN	OB
	FAST SHUF	FLE
	•1 BLOAD"128SCROLLER	
		CB KE
IC	•3 CLR:A\$="[RVSON][5" "]":B\$="[c 6][c 5][KL.
	GREEN][PURPLE][CYAN][PURPLE][c 1][c 2]":	
	D\$="[HOME][21"[DOWN]"][40" "]":E\$="[3"[R	
FP	IGHT]"]":DIMD(32)	FL
er	•4 C\$="[DOWN][4"[RIGHT]"]PRESS [1] FOR HA	
	RD, [2] FOR EASY[HOME]"	BJ
BC	•5 PRINTCHR\$(147);:FORI=0T019STEP5:FORK=0	
	TO7:C\$(K)=MID\$(B\$,K+1,1):NEXT:FORJ=0T039	
IK	:PRINTC\$(JAND7)A\$;:NEXT:NEXT	FN
	•6 GOSUB9:PRINTC\$	AE
FE	•7 DO UNTILA1\$<>"":A=INT(RND(0)*2)*5:B=A+	
	14:C=INT(RND(0)*6)*5:D=C+14:E=INT(RND(0)	
1		HK
AE	•8 FORI=1TON:SYS4864, A, B, C:SYS4882, D, E:NE	

XT:GETA1\$:LOOP:SP=1:X=36:Y=60:FORI=1T04:	
MOVSPRI, X, Y: SPRITEI, 0:NEXT: SPRITE1, 1, 3, 0	
,0,0,0:GOTO13	BC
•9 FORI=1T032:D(I)=I:NEXT:FORJ=0T032:K=IN	20
T(RND(TI)*32)+1:L=INT(RND(TI)*32)+1:D(0)	
$=D(L):D(L)=D(K):D(K)=D(\mathcal{O}):NEXT$	FM
•10 K=0:PRINT"[HOME][WHITE]";:FORI=1T032:	111
K=K+1:PRINTRIGHT\$(STR\$(D(I)),2)E\$;	CK
•11 IFK>7THENK=0:PRINT"[4"[DOWN]"]":	BH
•12 NEXT:RETURN	
	FD
•13 IFA1\$=>"2"THENA1\$="2":ELSEA1\$="1"	CM
•14 MO=(VAL(A1\$)-1)*40:PRINTD\$	GL
•15 GETKEYA\$:IFA\$=CHR\$(17)THENGOSUB22:REM	
DOWN	BK
•16 IFA\$=CHR\$(29)THENGOSUB24:REMRIGHT	BD
•17 IFA\$=CHR\$(145)THENGOSUB26:REMUP	KP
•18 IFA\$=CHR\$(157)THENGOSUB28:REMLEFT	BA
•19 IFA\$=CHR\$(32)THENGOSUB30:REMMOVE	PI
•20 IFA\$=CHR\$(42)THENGOSUB37:REMROTATE	IC
•21 GOT015	AJ
•22 Y=Y+40:IFY>(180+M0)THENY=60	KA
•23 GOSUB39:RETURN	NI
•24 X=X+40:IFX>316THENX=36	PM
•25 GOSUB39:RETURN	OC
•26 Y=Y-40:IFY<60THENY=(180+M0)	CD
•27 GOSUB39:RETURN	NM
•28 X=X-40:IFX<36THENX=316	FD
•29 GOSUB39: RETURN	NG
•30 IFSP=20RSP=4THENA=0:B=(19+(M0/8)):C=(NG
X-36)/8:D=C+4	OI
•31 IFSP=10RSP=3THENC=0:D=39:A=(Y-60)/8:B	UI
=A+4	EP
•32 IFSP=1THENE=1	PO
•33 IFSP=3THENE=0	PK
•34 IFSP=2THENE=2	
•35 IFSP=4THENE=3	PC
	PI
•36 FORI=0T04:SYS4864,A,B,C:SYS4882,D,E:N	
EXT: RETURN	JM
•37 IFSP=0THENSP=1:ELSESPRITESP,0:SP=SP+1	
:IFSP>4THENSP=1	ME
•38 SPRITESP, 1, 3, 0, 0, 0, 0: RETURN	MC
	MA
·40 DATA0,0,0,0,0,0,0,0,0,0,0,0,0,0,0,0,0,2	
52,0,7,248,0,15,255,254,63,255,255,223,2	
54,0,191,255,0,223,252,0,191,254,0,223,2	
52,0,223,248,0,224,0,0,255,0,0,254,0,0	IP
·41 DATA252,0,0,248,0,0,0,0,0,0	AO
·42 DATA 0,0,0,2,0,0,7,0,0,7,0,0,7,0,0,7,	
0,0,7,0,0,7,224,0,7,254,0,15,255,0,111,2	
55,128,63,255,128,63,255,0,31,255,0,31,2	
FL C 1F OFL C 1F OFL C C C C C C C C C C C C C C C C C C C	HE
10 DIMINI OFF C OF OFF C C	KA
11 DIMI C C C C C C C C C C C C C C C C C C	BP
•45 DATA 31,192,127,255,224,255,255,248,1	DI
OT OFF OF! & LOT OF! & OFF OF!	HM
•46 DATA 0,127,254,0,127,255,0,63,255,0,3	Ini
1,255,0,7,247,0,0,31,0,0,255,0,0,127,0,0	
,63,0,0,63,0,0,63,0	AB
	AD
AHOY! 91	

C-www.commodore.ca

IMPORTANT! Letters on white background are **Bug Repellent** line codes. **Do not enter them!** Pages 81 and 82 explain these codes and provide other essential information on entering *Ahoy!* programs. Refer to these pages **before** entering any programs!

•47 DATA 15,254,0,15,254,0,15,255,0,0,0,0		IT
,31,254,0,63,254,0,127,255,0,255,255,128		•28
,255,255,64,255,255,96,255,254,96,255,25		ŋ.
	117	
	NK	•89
·48 DATA60,0,0,60,0,0,60,0,0,60,0,0,60,0,		•90
0,24,0,0,0	IG	J
BUILDING O BLANK		.91
PLINK & PLONK		N=
EDAM DAGE 15		.92
FROM PAGE 15	_	N=]
F DEMIL 71 HIDT THE AND DLONE 2 C	DT	.99
	BL	•10
•6 REM"[7" "]BY WALTER E. MEYERS	AG	
	CD	=1'
•20 LN=21:COL=5:GOSUB 50:PRINT PL\$(PL):RE		•10
TURN	AO	,1
•30 SYS 49188:C=(PEEK(V)-8)/40:R=(PEEK(V+		•10
1)-64)/24:RETURN	EH	•10
•35 COL=3+((C3-1)*5):LN=5+((R3-1)*3):GOTO		\$(
50	ED	.10
		M\$
•40 LN=10:COL=29	BB	•10
•50 POKE 781, LN: POKE 782, COL: POKE 783, 0:S		
io ood / marchine	HF	1)
•60 FOR I=S TO S+24:POKE I, 0:NEXT:RETURN	BK	•10
•70 POKE S+24,15:POKE S+5,45:POKE S+6,165)+
:POKE S+4,33:POKE S+1,6:POKE S,5	HM	•10
	FB	.10
•80 POKES+15, HN(P): POKES+1, LN(P): POKES+4,		:L
19:FOR T=1TO30:NEXT:POKE S+4,18:RETURN	BN	.10
	FG	2:
	rG	2.
•100 PRINT"[CLEAR][3"[DOWN]"][3"[RIGHT]"]		, , ,
ONE MOMENT.":FOR I=3 TO 6:POKE 52213+I,I		•11
:NEXT:H1=24:V1=50	JK	GI
•110 H2=255:V2=200:V=53248:POKE V+2,H1:PO		•11
KE V+3, V1: POKE V+4, H2: POKE V+5, V2	AM	•11
.120 POKE V+39,4:POKE V+40,13:POKE V+41,7		•11
:POKE V+42,1:POKE V+23,6:POKE V+29,7	FL	•11
•130 S=54272:BL=30:TEMPO=3:DIM B\$(17),PO(•12
8,8),HU\$(2),FF\$(5),PL\$(7)	ML	:P
•140 READ A: IF A= -99 THEN 180	FP	•12
		PC
•150 GOTO 140	LD	
•180 SPRITE=49344	FC	•12
•190 FOR J=1 TO 4:FOR I=SP TO SP+63:READ		•12
A:POKE I,A:NEXT:SP=SP+64:NEXT	AL	М
•200 JOY=49152	HB	•12
•210 READ A: IF A=999 THEN 230	DH	0:
•220 POKE JOY, A: JOY=JOY+1: GOTO 210	HF	•12
•230 POKE 56334, PEEK(56334) AND 254: POKE		T
1, PEEK(1) AND 251:SYS 49152	IA	•12
	LA	•13
•240 POKE 1, PEEK(1) OR 4: POKE 56334, PEEK(NC	•13
56334) OR 1	NG	
•250 READ A: IF A=999 THEN 270	FL	•13
•260 FOR I=0 TO 7:READ B:POKE 61440+(A*8)		M
+I,B:NEXT:GOTO 250	FC	•13
•270 POKE 56576, (PEEK (56576) AND 252): POK		IN
E 53272,44:POKE 648,200:PRINT"[CLEAR][WH		•13

ITE]"	GC
280 POKE 53281,11:POKE 53280,11:GOTO 400	
	NL
899 REM DRAW GRID	AM
900 PRINT"[CLEAR][WHITE][3"[DOWN]"]":FOR	
	NC
910 FOR I=1T016:PRINTTAB(2) B\$(I):NEXT:L	
	PH
920 GOSUB 50:PRINT HU\$(I) "[6"[s Q]"]":L	
	LL
	GM
1000 PC(1)=7:PC(2)=13:POKE 52216,3:FOR J =1T012:FOR P=1T02:POKE V+21,0	JH
1010 POKE V+39, PC(P): POKE V, 128: POKE V+1	511
	HK
	BP
1030 IF PO(R,C)<>0 THEN GOSUB 40:PRINT M	
	AD
1040 IF R=3 AND C=3 THEN GOSUB 40:PRINT	
	JD
1050 PO(R,C)=P:COL=3+((C-1)*5):LN=5+((R-	
-/ -/ -/	LO
1060 GOSUB 40:PRINT M\$(0):LN=2+(INT(J/7)	
·····	LJ
1070 IF COL>35 THEN COL=30:BL=30 1080 GOSUB 50:PRINT" ":NEXT:BL=BL+1:NEXT	PO
	FB
1090 LN=21:COL=0:GOSUB 50:PRINT BL\$:LN=2	10
2:COL=8:GOSUB 50:PRINT"[WHITE]AND NOW"	
	MJ
1100 FOR T=1T0500:NEXT:PRINT "THE FUN BE	
GINS!":FOR T=1T01000:NEXT	GG
1110 LN=22:COL=0:GOSUB 50:PRINT BL\$	JA
•1189 :	OD
	DE
	LE
•1200 PL=P+2:GOSUB 20:PRINTTAB(10) PL\$(7)	MD
:POKE V+21,0 •1210 POKE 52216,3:POKE V+29,1:POKE V+39,	MD
PC(P):POKE V+21,1	AC
•1220 GOSUB 30:C1=C:R1=R	BM
1230 IF PO(R1,C1)<>P THEN GOSUB 40:PRINT	2
M\$(2):GOSUB 70:GOTO 1220	GH
.1240 POKE V+21,0:POKE 52216,6:POKE V+29,	
0:POKE V+21,1:PO(R1,C1)=0:C3=C1:R3=R1	PA
1250 GOSUB 35:PRINT FF\$(3):GOSUB 40:PRIN	
T M\$(0)	NO
	EC
•1300 PL=P+4:GOSUB 20:PRINTTAB(10)PL\$(7)	CC
•1310 GOSUB 30:C2=C:R2=R	JP
•1320 IF PO(R2,C2)<>0 THEN GOSUB 40:PRINT	תת
M\$(1):GOSUB 70:GOTO 1370 •1330 IF R2=R1 AND C2=C1 THEN GOSUB 40:PR	DD
INT M\$(4):GOSUB 70:GOTO 1370	CM
•1340 IF ABS(R2-R1)>10RABS(C2-C1)>1 THEN	0.1

.

.

C-www.commodore.ca

GOSUB 40:PRINT M\$(5):GOSUB 70:GOTO 1370 MD •1350 PO(R2,C2)=P:C3=C2:R3=R2:GOSUB 35:PR INT FF\$(P):POKE V+21,0:GOSUB 80 AB GC •1360 GOSUB 40:PRINT M\$(0):GOTO 2000 JP •1370 PO(R1,C1)=P:C3=C1:R3=R1:GOSUB 35:PR NL INT FF\$(P):GOTO 1210 CC AM ·1999 REM ----- CHECK FOR CAPTURES ON •2000 IF PO(R2-1,C2-1)<>Q THEN 2050 NA NC ·2010 IF PO(R2-2,C2-2)=P THEN X=R2-1:Y=C2 -1:GOSUB 2500:GOTO 2050 AK PH ·2020 IF PO(R2-2,C2-2)=0 THEN 2050 JJ •2030 IF PO(R2-3,C2-3)=P THEN X=R2-1:Y=C2 LL-1:GOSUB 2500:X=R2-2:Y=C2-2:GOSUB 2500 DB GM ·2049 : ED •2050 IF PO(R2-1,C2)<>Q THEN 2100 AM JH ·2060 IF PO(R2-2,C2)=P THEN X=R2-1:Y=C2:G OSUB 2500:GOTO 2100 GO HK ·2070 IF PO(R2-2,C2)=0 THEN 2100 NA BP •2080 IF PO(R2-3,C2)=P THEN X=R2-1:Y=C2:G OSUB 2500:X=R2-2:Y=C2:GOSUB 2500 MG AD ·2099 : HF •2100 IF PO(R2-1,C2+1)<>Q THEN 2150 DF JD •2110 IF PO(R2-2,C2+2)=P THEN X=R2-1:Y=C2 +1:GOSUB 2500:GOTO 2150 GI LO •2120 IF PO(R2-2,C2+2)=0 THEN 2150 AK •2130 IF PO(R2-3,C2+3)=P THEN X=R2-1:Y=C2 LJ +1:GOSUB 2500:X=R2-2:Y=C2+2:GOSUB 2500 JH PO ·2149 : KH ·2150 IF PO(R2,C2-1)<>Q THEN 2200 CB FB •2160 IF PO(R2,C2-2)=P THEN X=R2:Y=C2-1:G OSUB 2500:GOTO 2200 HF •2170 IF PO(R2,C2-2)=0 THEN 2200 BF MJ ·2180 IF PO(R2,C2-3)=P THEN X=R2:Y=C2-1:G OSUB 2500: Y=C2-2: GOSUB 2500 OI GG ·2199 : NJ JA •2200 IF PO(R2,C2+1)<>Q THEN 2250 PN OD •2210 IF PO(R2,C2+2)=P THEN X=R2:Y=C2+1:G DE OSUB 2500:GOTO 2250 PE LE •2220 IF PO(R2,C2+2)=0 THEN 2250 ED •2230 IF PO(R2,C2+3)=P THEN X=R2:Y=C2+1:G MD OSUB 2500: Y=C2+2: GOSUB 2500 ON ·2249 : AL AC •2250 IF PO(R2+1,C2-1)<>Q THEN 2300 NG BM •2260 IF PO(R2+2,C2-2)=P THEN X=R2+1:Y=C2 -1:GOSUB 2500:GOTO 2300 HJ GH •2270 IF PO(R2+2,C2-2)=0 THEN 2300 MF •2280 IF PO(R2+3,C2-3)=P THEN X=R2+1:Y=C2 PA -1:GOSUB 2500:X=R2+2:Y=C2-2:GOSUB 2500 JJ ·2299 : DN NO •2300 IF PO(R2+1,C2)<>Q THEN 2350 FM EC •2310 IF PO(R2+2,C2)=P THEN X=R2+1:Y=C2:G CC OSUB 2500:GOTO 2350 DI JP •2320 IF PO(R2+2,C2)=0 THEN 2350 NF •2330 IF PO(R2+3,C2)=P THEN X=R2+1:Y=C2:G DD OSUB 2500:X=R2+2:GOSUB 2500 NI ·2349 : HA CM •2350 IF PO(R2+1,C2+1)<>Q THEN 2400 DH •2360 IF PO(R2+2,C2+2)=P THEN X=R2+1:Y=C2

+1:GOSUB 2500:GOTO 2400 DL •2370 IF PO(R2+2,C2+2)=0 THEN 2400 JO •2380 IF PO(R2+3,C2+3)=P THEN X=R2+1:Y=C2 +1:GOSUB 2500:X=R2+2:Y=C2+2:GOSUB 2500 CD ·2398 : KB ·2399 REM ----- CHECK FOR GAME END GH •2400 IF PS(Q)>1 THEN 1190 HD •2410 LN=21:COL=3:GOSUB 50:PRINT BL\$:LN=2 2:GOSUB 50:PRINT BL\$:LN=21:GOSUB 50 AA ·2420 PRINT "[c 8]THAT'S IT--PLAYER" P "W INS!": POKE V+21, 0: POKE V, 255: POKE V+1, 18 G CE •2430 POKE V+23,1:POKE V+29,1:POKE V+39,P C(P): IF P=1 THEN POKE 52216, 5: GOTO 2450 HK •2440 POKE 52216,4 IF •2450 POKE V+21,1:LN=22:COL=0:GOSUB 50:PR INT "[WHITE] ANOTHER GAME? HIT [YELLOW]Q[WHITE] TO "; EB ·2455 PRINT "QUIT, OR ANY":PRINTTAB(7) "O THER KEY TO PLAY AGAIN.": POKE 198.0 DK •2460 GET AG\$: IF AG\$="" THEN 2460 NA •2470 IF AG\$<>"Q" AND AG\$<>"[s Q]" THEN P OKE V+21, 0: POKE V+23, 0: GOTO 900 HD •2480 POKE V+21,0:PRINT "[CLEAR]":POKE 53 272,21:POKE 648,4:POKE 56576,PEEK(56576) OR 3 FD •2490 PRINT "[CLEAR][c 7]":POKE SC,6:POKE BO, 14:NEW:CLR:END FC •2500 PO(X,Y)=0:COL=3+((Y-1)*5):LN=5+((X-1)*3):GOSUB 50:PRINT FF\$(Q+3) AF ·2510 FOR T=1T0200:NEXT:GOSUB 50:PRINT FF \$(3) LA •2520 PS(Q)=PS(Q)-1:RETURN LA ·2998 : PL •2999 REM ------ TITLE MD ·3000 RESTORE: PRINT" [CLEAR]": GOSUB 60: CC= 0:POKE S+24,15:POKE S+5,47:POKE S+6,136: P=4IM ·3010 POKE V+21,6:LN=10:COL=4:GOSUB 50 IL 3020 PRINT"[YELLOW]" P\$L\$I\$N\$K\$ "[RVSOFF][DOWN][WHITE] AND [UP][c 6]" P\$L\$O\$N\$K\$ KK ·3030 READ HI, LO, DUR: P=6-P: IF HI<0 THEN 3 100 FF •3040 A1=INT(RND(1)*(255-24)+24):A2=INT(R ND(1)*(200-50)+50):POKE V+P,A1 IB •3050 POKE V+P+1, A2: POKE S+4, 19: POKE S+15 ,HI:POKE S+1,LO:FOR T=1TO DUR*TEMPO JL •3060 NEXT: POKE S+4, 18: REST=DUR/2: FOR T=1 TO REST*TEMPO:NEXT:CC=CC+1 0G ·3070 IF CC=27 THEN RESTORE: GOTO 3030 BD •3080 IF CC<52 THEN 3030 LB ·3090 FOR I=1 TO 2:READ HI, LO, DUR:NEXT:GO TO 3030 DK •3100 POKE S+24,15:POKE S+5,47:POKE S+6,1 36:POKE V+21,0:GOTO 900 CK •3999 REM -----STRINGS PJ •4000 P\$="[RVSON][c A][s Q][s I][DOWN][3" [LEFT]"][c Q][s Q][s K][DOWN][3"[LEFT]"] AHOY! 93

$ \begin{bmatrix} s \\ s \\ s \\ l \\ r \\ s \\ l \\ l \\ s \\ l \\ l \\ l \\ s \\ l \\ l$
s C][UP][UP]":0\$="[RVSON][s U][s Q][s I] b C][UP][UP]":0\$="[RVSON][s B][RIGHT][s B][DOWN] [3"[LEFT]"][s J] [3"[LEFT]"][s J] [4010 N\$="[RVSON][c A][s Q][s I][DOWN][3" [LEFT]"][s B][RIGHT][s B][DOWN][3" [LEFT]"][s B][RIGHT][s S][UP][UP]":K\$="[RVSON] s Q][c J][DOWN][3"[LEFT]"][c Q][*4240 PL\$(7)="[WHITE]HIT THE FIRE BUTTON. s Q][c J][DOWN][3"[LEFT]"][c Q][*4240 PL\$(7)="[WHITE]HIT THE FIRE BUTTON. s Q][c J][DOWN][3"[LEFT]"][c R][4"[s *]"][c
[3"[LEFT]"][s J -4220 PL\$(4)="[c 6]PLAYER 2: [WHITE]PICK [1s Q][s K][UP][UP]" FA A [c 6]PLONK, [WHITE]THEN " FM *4010 N\$="[RVSON][c A][s Q][s I][DOWN][3"[LEFT]" FA A [c 6]PLONK, [WHITE]THEN " FM *4010 N\$="[RVSON][c A][s Q][s I][DOWN][3"[LEFT]" FA A [c 6]PLONK, [WHITE]THEN " FM *100 N\$="[RVSON][c A][s Q][s I][DOWN][3"[LEFT]" FA A [c 6]PLONK, [WHITE]THEN " FM *100 N\$="[RVSON][c A][s Q][s I][DOWN][3"[LEFT]" FA A [c 6]PLONK, [WHITE]THEN " FM *100 N\$="[RVSON][c A][s B][DOWN][3"[LEFT]"][c Q][*4230 PL\$(5)="[YELLOW]PLAYER 1: [WHITE]MA KE YOUR MOVE, AND ":PL\$(6)="[c 6]PLAYER GP *110 S Q][C J][DOWN][3"[LEFT]"][c Q][*4240 PL\$(7)="[WHITE]HIT THE FIRE BUTTON. "HN(1)=67:HN(2)=56:LN(1)=56:LN(2)=99 MO MO *110 S Q][UP][UP]" *110 S Q][C R][4"[s *]"][c R][4"[s
j[s Q][s K][UP][UP]" FA A [c 6]PLONK, [WHITE]THEN " FM *4010 N\$="[RVSON][c A][s Q][s I][DOWN][3" [LEFT]"][s B][RIGHT][s B][DOWN][3"[LEFT]"][c B][DOWN][3"[LEFT]"][c Q][*4230 PL\$(5)="[YELLOW]PLAYER 1: [WHITE]MA KE YOUR MOVE, AND ":PL\$(6)="[c 6]PLAYER GP "][s A][RIGHT][s A][DOWN][3"[LEFT]"][c Q][*4240 PL\$(7)="[WHITE]HIT THE FIRE BUTTON. GP s Q][c J][DOWN][3"[LEFT]"][s S][RIGHT][s S][UP][UP]":1\$="[RVSON][s A][DOWN][LEFT ":HN(1)=67:HN(2)=56:LN(1)=56:LN(2)=99 MO *15 B][DOWN][LE ":HN(1)=67:HN(2)=56:LN(1)=56:LN(2)=99 MO *4990 GOTO 3000 NN FT][s S][UP][UP]" FF *5000 DATA 67,15,16,33,135,8,37,162,8,37, 162,8,42,62,8,42,62,8,44,193,8,56,99,16 KA 4"[s *]"][c R][4"[s *]"][c R][4"[s *]"][c R][4"[s *]"][-[4""][*5001 DATA 28,49,8,29,221,8,29,221,8,31,1 E s -][4""][s -][4""][s -][4""][s -][4""]] *5001 DATA 28,49,8,29,223,8,44,193,16,25, E *5002 DATA 25,30,8,29,223,8,44,193,16,25, E *4040 FOR I=3 TO 15:B\$(I)=B\$(2):NEXT: BM 30,8,29,223,8,44,193,8,42,62,8,42,62,8,12, E *5004 DATA 0,0,0,0,0,0,-1,-1,-99 HN *14["[s *]"][s +][4"[s *]"][s +][4"[s *]"]][s *14"[s *]"][s +][4"[s *]"][s +][4"[s *]"]][s *5004 DATA 0,0,0,0,0,0,-1,-1,-99 HN *4050 FOR I=7 TO 13 STEP 3:B\$(I)=B\$(4):NE *5100 DATA 255,255,0,2
 •4010 N\$="[RVSON][c A][s Q][s I][DOWN][3" [LEFT]"][s B][RIGHT][s B][DOWN][3"[LEFT]"][s B][DOWN][3"[LEFT]"][c Q][•4230 PL\$(5)="[YELLOW]PLAYER 1: [WHITE]MA KE YOUR MOVE, AND ":PL\$(6)="[c 6]PLAYER 2:" •4240 PL\$(7)="[WHITE]HIT THE FIRE BUTTON. •4990 GOTO 3000 •4999 REM •4990 GOTO 3000 •4999 REM •4990 BEM •4990 BEM •4990 BATA 67,15,16,33,135,8,37,162,8,37, 162,8,37, 162,8,42,62,8,44,193,8,56,99,16 KA •5002 DATA 25,30,8,29,221,8,29,211,8,31,1 •5002 DATA 25,30,8,29,223,8,44,193,8,42,62,8,44,193,16,25, •5003 DATA 37,162,8,37,162,8,37,162,8,33,135,8,33, •5004 DATA 0,0,0,0,0,0,0,-1,-1,-99 HN •5099 REM •5009 REM •5000 DATA 255,255,0,255,0,255,0,192,3
[LEFT]"][s B][RIGHT][s B][DOWN][3"[LEFT] "][s S][RIGHT][s S][UP][UP]":K\$="[RVSON] [s A][RIGHT][s A][DOWN][3"[LEFT]"][c Q][s Q][c J][DOWN][3"[LEFT]"][c Q][s Q][c J][DOWN][3"[LEFT]"][s S][RIGHT][s S][UP][UP]":I\$="[RVSON][s A][DOWN][LEFT] s S][UP][UP]":I\$="[RVSON][s A][DOWN][LEFT] ft][s S][UP][UP]":I\$="[RVSON][s A][DOWN][LEFT] s C][up][UP]":I\$="[RVSON][s A][DOWN][LEFT] ft][s S][UP][UP]" s C][up][UP]":I\$="[RVSON][s A][DOWN][LEFT] ft][s S][UP][UP]" s C][up][UP]" s C][up][UP]" s C][4"[s *]"][c R][4"[s *]"][c R][4"[s *]"][c R][4"[s *]"][c S]":B\$(2)="[s -][4" "][s +][4"[s *]"][s +][4"[s *]]"
<pre>"][s S][RIGHT][s S][UP][UP]":K\$="[RVSON] [s A][RIGHT][s A][DOWN][3"[LEFT]"][c Q][s Q][c J][DOWN][3"[LEFT]"][s S][RIGHT][s S][UP][UP]":1\$="[RVSON][s A][DOWN][LEFT][s S][UP][UP]":1\$="[RVSON][s A][DOWN][LEFT][s S][UP][UP]" *4020 B\$(1)="[BLACK][c A][4"[s *]"][c R][4"[s *]"][s -][4" "][s -][4" "[s -]]][s -][4" "][s -][4" "][s -][4" "[s -]]][s -][4" "][s -][4" "][s -][4" "[s -]]][s -][4" "][s -]</pre>
[s A][RIGHT][s A][DOWN][3"[LEFT]"][c Q][s A][RIGHT][s A][DOWN][3"[LEFT]"][c Q][s A][RIGHT][s A][DOWN][3"[LEFT]"][c Q][s A][nown][3"[LEFT]"][c S][RIGHT][s s A][nown][10wn][10wn][10wn][LEFT [s B][nown][LE FT][s S][UP][UP]" "Hotopage *4020 B\$(1)="[BLACK][c A][4"[s *]"][c R][4"[s *]"][c S]":B\$(2)="[s -][4""][s -][4""][s -][4""][s -][4""][s -][4""][s -][4""][s -][4""][s -][4""][s -][4""][*4040 FOR I=3 TO 15:B\$(I)=B\$(2):NEXT: B\$(4)="[c Q][4"[s *]"][s +][4"[s *]"][s *[4"[s *]"][s +][4"[s *]"][s +][4"[s *]"][s *[4"[s *]"][s +][4"[s *]"][s +][4"[s *]"][s *1[4"[s *]"][s +][4"[s *]"][s +][4"[s *]"][s *1[4"[s *]"][s +][4"[s *]"][s +][4"[s *]] *2050 FOR I=7 TO 13 STEP 3:B\$(I)=B\$(4):NE
<pre>s Q][c J][DOWN][3"[LEFT]"][s S][RIGHT][s s][UP][UP]":1\$="[RVSON][s A][DOWN][LEFT][s B][DOWN][LE TT][s S][UP][UP]" FT][s S][UP][UP]" FF *4020 B\$(1)="[BLACK][c A][4"[s *]"][c R][4"[s *]"][s -][4" "][s -]" *4040 FOR I=3 TO 15:B\$(I)=B\$(2):NEXT: B\$(4)="[c Q][4"[s *]"][s +][4"[s *]"][s +][6 K] *4050 FOR I=7 TO 13 STEP 3:B\$(I)=B\$(4):NE</pre> "!HN(1)=67:HN(2)=56:LN(1)=56:LN(2)=99 MO *4990 GOTO 3000 NN *4990 GOTO 3000 *4990 REM
Sj[UP][UP]":I\$="[RVSON][s A][DOWN][LEFT .4990 GOTO 3000 NN J[s B][DOWN][LE .4090 GOTO 3000 NN FT][s S][UP][UP]" FF .6000 DATA 67,15,16,33,135,8,37,162,8,37, .62,8,42,62,8,42,62,8,44,193,8,56,99,16 KA 4"[s *]"][c R][4"[s *]"][c R][4"[s *]"][c R][4"[s *]"][.5000 DATA 67,15,16,33,135,8,37,162,8,37, .62,8,42,62,8,42,62,8,44,193,8,56,99,16 KA 4"[s *]"][c R][4"[s *]"][c R][4"[s *]"][.5001 DATA 28,49,8,29,221,8,29,221,8,31,1 .5001 DATA 28,49,8,29,223,8,44,193,16,25, .5002 DATA 25,30,8,29,223,8,44,193,16,25, .830,8,29,223,8,44,193,8,42,62,8,42,62,8 .1E *4040 FOR I=3 TO 15:B\$(I)=B\$(2):NEXT: BM .5003 DATA 37,162,8,37,162,8,33,135,8,33, .5003 DATA 37,162,8,37,162,8,33,135,8,33, .5004 DATA 0,0,0,0,0,0,0,0,-1,-1,-99 HN *1[4"[s *]"][s +][4"[s *]"][s +][4"[s *]"][s .5009 REM .5004 DATA 0,0,0,0,0,0,0,0,0,0,0,0,0,0,0,0,0,0,0,
][s B][DOWN][LE +4999 REM
<pre>•4020 B\$(1)="[BLACK][c A][4"[s *]"][c R][4"[s *]"][c R][4"[s *]"][c R][4"[s *]"][c R][4"[s *]"][c R][4"[s *]"][c S]":B\$(2)="[s -][4" "][s -][4" "][s -][4" "][s -][4" "][s -][4" "][s -][4" "][s -][4" [s *]"][s -][4" "][s -][4" [s *]"][s -][4" [s *]"][s +][4"[s *]"][s +</pre>
4"[s *]"][c R][4"[s *]"][c R][4"[s *]"][-5001 DATA 28,49,8,29,221,8,29,221,8,31,1 c R][4"[s *]"][c S]":B\$(2)="[s -][4" "][-5001 DATA 28,49,8,29,221,8,29,221,8,31,1 c R][4"[s *]"][c S]":B\$(2)="[s -][4" "][-5001 DATA 28,49,8,29,221,8,29,221,8,31,1 s -][4" "][s -][4" "][s -][4" "][-5002 DATA 25,30,8,29,223,8,44,193,16,25, "][s -]" BM 30,8,29,223,8,44,193,8,42,62,8,42,62,8 IL •4040 FOR I=3 TO 15:B\$(I)=B\$(2):NEXT: BM 30,8,29,223,8,44,193,8,42,62,8,42,62,8 IL •4040 FOR I=3 TO 15:B\$(I)=B\$(2):NEXT: BM -5003 DATA 37,162,8,37,162,8,33,135,8,33, IL •5004 DATA 0,0,0,0,0,-1,-1,-99 HN -5004 DATA 0,0,0,0,0,0,-1,-1,-99 HN "][c W]" GH •5099 REM
c R][4"[s *]"][c S]":B\$(2)="[s -][4" "][s -][4" "][s -][4" "][s -][4" "][s -][4" "][s -]" *4040 FOR I=3 TO 15:B\$(I)=B\$(2):NEXT: BM 30,8,29,223,8,44,193,8,42,62,8,42,62,8 IL *5003 DATA 25,30,8,29,223,8,44,193,16,25, 30,8,29,223,8,44,193,8,42,62,8,42,62,8 IL *5003 DATA 37,162,8,37,162,8,33,135,8,33, B\$(4)="[c Q][4"[s *]"][s +][4"[s *]"][s +][4"[s *]"][s +][4"[s *]"][s +][4"[s *]] *009 REM SPRITES DJ *000 DATA 255,255,0,255,0,192,3 GH
s -][4" "][s -][4" "][s -][4" "][s -][4" "][s -]" BM 5002 DATA 25,30,8,29,223,8,44,193,16,25, 30,8,29,223,8,44,193,8,42,62,8,42,62,8 IL 5003 DATA 37,162,8,37,162,8,33,135,8,33, B\$(4)="[c Q][4"[s *]"][s +][4"[s *]"][s +][4"[s *][s][s +][4"[s *]"][s +][4"[s *]"][s +][4"[s *]"][s +][4"[s
"][s -]" BM 30,8,29,223,8,44,193,8,42,62,8,42,62,8 IL •4040 FOR I=3 TO 15:B\$(I)=B\$(2):NEXT: B\$(4)="[c Q][4"[s *]"][s +][4"[s *]"][s +][4"[s *]"][s +][4"[s *]"][s +][4"[s *]"][s +][4"[s *]"][s +][4"[s *]"][s +][4"[s *] "][c W]" GH
•4040 FOR I=3 TO 15:B\$(I)=B\$(2):NEXT: •5003 DATA 37,162,8,37,162,8,33,135,8,33, B\$(4)="[c Q][4"[s *]"][s +][4"[s *]"][s •135,8,29,223,8,28,49,8,25,29,8,22,96,16 BO +][4"[s *]"][s +][4"[s *]"][s •5004 DATA 0,0,0,0,0,-1,-1,-99 HN "][c W]" GH •5099 REM •5099 REM •5099 REM •4050 FOR I=7 TO 13 STEP 3:B\$(I)=B\$(4):NE •5100 DATA 255,255,0,255,0,192,3 GH
B\$(4)="[c Q][4"[s *]"][s +][4"[s *]"][s +][4"[s *]"][s +][4"[s *]"][s +][4"[s *] ''][c W]" ·4050 FOR I=7 TO 13 STEP 3:B\$(I)=B\$(4):NE 135,8,29,223,8,28,49,8,25,29,8,22,96,16 135,8,29,223,8,28,49,8,25,29,8,22,96,16 0.5004 DATA 0.0.0.0.0.0.0.111.99 HN ·5009 REM ·5000 DATA 255,255,0,255,0,255,0,192,3
+][4"[s *]"][s +][4"[s *]"][s +][4"[s *] "][c W]" •4050 FOR I=7 TO 13 STEP 3:B\$(I)=B\$(4):NE •5004 DATA 0,0,0,0,0,0,-1,-1,-99 •5099 REM SPRITES DJ •5100 DATA 255,255,0,255,255,0,192,3 GH
"][c W]" GH ·5099 REM SPRITES DJ •4050 FOR I=7 TO 13 STEP 3:B\$(I)=B\$(4):NE ·5100 DATA 255,255,0,255,255,0,192,3 GH
$XT \cdot B^{(8)} = "[s - 1[4" "][s - 1[4" "][s - 1[RV]] + 5101 DATA 0.192.3.0.192.3.0.192 FJ$
SON][4" "][RVSOFF][s -][4" "][s -][4" "] •5102 DATA 3,0,192,3,0,192,3,0 IO
[s -]" CJ •5103 DATA 192,3,0,192,3,0,192,3 FI •4060 B\$(9)=B\$(8):B\$(16)="[c Z][4"[s *]"] •5104 DATA 0,192,3,0,192,3,0,192 FM
•4060 B\$(9)=B\$(8):B\$(16)="[c Z][4"[s *]"] •5104 DATA 0,192,3,0,192,3,0,192 [c E][4"[s *]"][c E][4"[s *]"][c E][4"[s •5105 DATA 3,0,192,3,0,192,3,0 AP
*]"][c E][4"[s *]"][c X][WHITE]":HU\$(1) •5106 DATA 192,3,0,192,3,0,255,255 MD
="[YELLOW]":HU\$(2)="[c 6]" PD •5107 DATA 0,255,255,0,0,0,0,0 NA
•4100 M\$(0)= "[10" "][DOWN][10"[LEFT]"][1 •5109 : EC
0" "][DOWN][10"[LEFT]"][10" "]" HF •5110 DATA 0,0,0,0,255,0,7,24 JO
•4110 M\$(1)="[WHITE]SOMEONE'S [DOWN][10"[•5111 DATA 224,30,102,120,63,255,252,112 NC
LEFT]"]THERE NOW.[DOWN][10"[LEFT]"]TRY A .5112 DATA 24,14,119,153,238,254,24,127 JP
GAIN." PH •5113 DATA 252,24,63,204,24,51,192,24 CM •4120 M\$(2)="[WHITE]YOU DON'T [DOWN][10"] •5114 DATA 3,255,255,71,231,226,112 JH
•4120 M\$(2)="[WHITE]YOU DON'T [DOWN][10"[•5114 DATA 3,255,255,255,71,231,226,112 JH LEFT]"]HAVE ONE [DOWN][10"[LEFT]"]THERE •5115 DATA 0,14,63,195,252,31,231,248 FC
.[4" "]" CM •5116 DATA 7,255,224,0,255,0,0,0 GF
•4130 M\$(3)="[WHITE]FORBIDDEN [DOWN][10"[•5117 DATA 0,0,0,0,0,0,0,0 DK
LEFT]"]ZONE![5" "][DOWN][10"[LEFT]"]TRY •5119 : EM
AGAIN." IL •5120 DATA 0,0,0,0,255,0,7,255 BL
•4140 M\$(4)="[WHITE]YOU BEGAN [DOWN][10"[•5121 DATA 224,31,255,248,56,63,236,96 CB
LEFT]"]THERE.[4" "][DOWN][10"[LEFT]"]TRY .5122 DATA 30,14,79,28,126,252,152,207 BB
AGAIN." HI •5123 DATA 252,216,31,231,251,231,199,255 MO •4150 M\$(5)="[WHITE]CAN'T MOVE[DOWN][10"[•5124 DATA 227,195,255,195,72,0,18,118 PB
•4150 M\$(5)="[WHITE]CAN'T MOVE[DOWN][10"[•5124 DATA 227,195,255,195,72,0,18,118 PB LEFT]"]THAT FAR! [DOWN][10"[LEFT]"]TRY A •5125 DATA 24,110,63,24,252,31,255,248 LN
GAIN." EK •5126 DATA 7,255,224,0,255,0,0,0 HA
•4160 FF\$(1)="[YELLOW][RVSON]!#\$%[DOWN][4 •5127 DATA 0,0,0,0,0,0,0,0 GD
"[LEFT]"]&'()":FF\$(2)="[c 6][RVSON]*+,-[•5129 : FH
DOWN][4"[LEFT]"]:;<=":FF\$(3)="[4" "][DOW •5130 DATA 255,128,0,204,223,0,204,223 ID
N][4"[LEFT]"][4" "]" MF •5131 DATA 224,204,192,248,204,192,60,0 OE
•4170 FF\$(4)="[c 8][RVSON]!#\$%[DOWN][4"[L •5132 DATA 120,30,112,204,14,224,204,7 FK
EFT]"][s L][s M][s N][s 0]":FF\$(5)="[c 8 ·5133 DATA 224,204,7,224,120,7,224,6 IJ][RVSON]*+,-[DOWN][4"[LEFT]"][s V][s W][·5134 DATA 103,224,6,103,112,6,110,120 PF
][RVSON]*+,-[DOWN][4"[LEFT]"][s V][s W][•5134 DATA 103,224,6,103,112,6,110,120 PF s X][s Z]" NP •5135 DATA 3,206,60,1,128,31,0,31 E0
•4180 BL\$="[38" "]" DD •5136 DATA 7,255,152,0,255,159,0,0 BK
•4200 PL\$(1)="[YELLOW]PLAYER 1: [WHITE]PL •5137 DATA 24,0,0,31,0,0,0,0 AE
94 AHOY!

IMPORTANT! Letters on white background are **Bug Repellent** line codes. **Do not enter them!** Pages 81 and 82 explain these codes and provide other essential information on entering *Ahoy!* programs. Refer to these pages **before** entering any programs!

 199 RPM CHAR TRANSPER, JOYSTICK PO **200 DATA 169,0,133,251,169,268,1169,269,159,227,11,252,255,255,01,09,269,175,227,21,135,252,150,00,0 **202 DATA 169,0,173,0,220,41 **5202 DATA 249,230,252,230,254,202,208,24 **5205 DATA 249,230,252,230,254,202,208,24 **5205 DATA 249,230,252,230,254,202,208,24 **5205 DATA 249,230,252,230,254,202,208,24 **5205 DATA 152,201,112,246,262,201,113,260 **5205 DATA 33,201,112,246,262,201,112,124 **5305 DATA 219,233,214,11,206,261,184 **5305 DATA 129,233,214,11,206,261,184 **5305 DATA 121,212,255,30,207,207,301, **5305 DATA 121,203,224,128,0,00 **5305 DATA 121,203,224,128,0,00 **5305 DATA 126,203,141,1,208,261,184 **********************************					
-2020 DATA 169,0,133,251,133,253,169,208 CH 48 -5322 DATA 133,252,169,208 CH -5202 DATA 160,0,177,251,145,253,136,208 CH -5325 DATA 207,120,56,176,240,224,122,0,0,0 0 -5322 DATA 249,230,252,239,254,202,208,24 0 -5325 DATA 211,60,60,660,60,60,0,0,0 0 -5325 DATA 211,60,0,0,173,0,120,40 0 -5328 DATA 211,60,0,0,0,173,0,220,41 1 -5329 DATA 214,28,28,215,12,7,1,0,0 -5206 DATA 33,201,11,240,40,60,01,7,240 CH 1 -5328 DATA 213,128,255,120,243,243,120, -5209 DATA 192,0,24,141,1,206,76,116 CH -5209 DATA 192,0,24,141,1,206,76,118 CH C210 DATA 172,0,22,040,14,12,06,76,118 CH C310 DATA 172,0,22,040,24,141,1,208,76,138 CH C311 DATA 176,202,105,24,141,1,208,76,138 CH C312 DATA 166,192,0,0,0,0,0 CH C312 DATA 166,192,0,0,0,0,0 CH C312 DATA 166,209,28,12,12,7,1,0,0 CH C312 DATA 166,30,0,2,0,208,233,202 CH C310 DATA 163,31,127,255,131,127,213 CH C310 DATA 163,30,128,224,224,224,224,224,224,224,224,224,2	•5199 REM	CHAR TRANSFER, JOYSTICK	PO		2
-5202 DATA 160,0,177,251,145,253,136,208 (24) -5326 DATA 209,20,0,0,0,0 -5327 DATA 209,20,0,0,0,0 KG -5204 DATA 249,230,252,239,254,202,208,24 -5327 DATA 211,60,0,0,56,60,60,0,0,0,0 KG -5328 DATA 211,60,0,0,60,60,60,0,0,0 KG -5205 DATA 15,201,14,240,20,201,13,240 -5330 DATA 214,28,28,315,12,7,7,1,0,0 FF -5206 DATA 33,201,11,204,04,60,217,240 -5331 DATA 216,131,128,255,30,207,207,30, F -5209 DATA 192,0,24,173,1,206,261,184 CK -5331 DATA 215,60,60,60,60,63,63,0,0,0 F -5210 DATA 192,0,24,173,1,206,20,1184 CK -5333 DATA 2237,60,60,60,63,63,63,0,0,0 F -5211 DATA 176,202,105,24,141,1,208,76 CK -5333 DATA 237,60,60,60,63,63,63,0,0,0 F -5212 DATA 136,192,0,2,4,173,0,208 CK -5333 DATA 240,0,0,0,53,63,60,60,60 F -5212 DATA 166,209,20,208,233,202 MK CK -5333 DATA 245,50,60,120,20,20,20,20,20,0,0,0 F -5212 DATA 166,209,281,212,7,1,0,0 CK -5330 DATA 162,200,160,200,200,208,233,202 MK CK -5300 DATA 163,31,127,255,131,127,21,30,200 CK -5330 DATA 163,30,128,224,224,224,224,224,224,224 FK HK KK -5300 DATA 163,30,1127,255,131,127,12,0,0 CK -100 FK SK	•5200 DAT	A 169,0,133,251,133,253,169,208			
-5202 DATA 160,0,177,251,145,253,136,208 (24) -5326 DATA 209,20,0,0,0,0 -5327 DATA 209,20,0,0,0,0 KG -5204 DATA 96,0,0,0,173,0,220,41 -5328 DATA 211,6,0,0,0,60,60,60,0,0,0,0 KG -5205 DATA 15,201,14,240,420,201,13,240 -5330 DATA 214,28,28,215,12,7,1,0,0 FF -5206 DATA 33,201,11,206,40,61,16,208,228 -5331 DATA 216,131,128,255,30,207,207,30, F -5209 DATA 192,0,24,173,1,208,60,1184 CK -5333 DATA 235,60,60,60,63,63,50,0,60 F -5210 DATA 192,0,24,173,1,208,60,1184 CK -5333 DATA 237,60,60,65,63,63,0,0,0 E -5211 DATA 176,202,105,24,141,1,208,76,136 CK -5333 DATA 237,60,60,65,63,63,0,0,0 E -5211 DATA 176,202,105,24,173,0,208 CK -5333 DATA 237,60,60,65,63,63,0,0,0 E -5212 DATA 136,192,0,0,2,0,208,233,202 CK CK -5333 DATA 245,60,60,61,20,20,240,240,120,60,6 -5212 DATA 166,209,284,76,36,192,0,0,0,0 CK -5333 DATA 245,50,60,120,240,240,240,120,60,6 F -5214 DATA 162,200,166,0,02,02,028,23,202 CK CK -5330 DATA 163,31,127,255,131,127,120,60 FK -5300 DATA 163,30,128,224,240,240,240,240 CK -100 FKE 5578, PERK (5578) OR 3:REM SET C CH -5305 DATA 166,30,28,122,12,71,0,0 CK <td< td=""><td>•5201 DAT</td><td>133,252,169,240,133,254,162,16</td><td>JN</td><td>.5325 DATA 207,120,56,176,240,224,128.0.0</td><td>JH</td></td<>	•5201 DAT	133,252,169,240,133,254,162,16	JN	.5325 DATA 207,120,56,176,240,224,128.0.0	JH
	•5202 DAT	160,0,177,251,145,253,136,208		•5326 DATA 209,0,0,0,255,255,0,0,0	
	•5203 DAT	4 249,230,252,230,254,202,208,24		•5327 DATA 211.60.60.60.60.60.0.0.0	
$\begin{array}{c} -5209 \text{ DATA } 26, -52, -52, -5, -5, -5, -5, -5, -26, -26, -5, -26, -26, -26, -26, -26, -26, -26, -26$				•5328 DATA 213.0.0.0.15.31.62.60.60	
-5205 DATA 15,201,14,240,260,201,13,240 CM -5330 DATA 215,193,1,255,120,243,243,120, ML -5206 DATA 33,201,11,240,46,201,122,144 CM -5331 DATA 216,131,128,255,30,207,207,30, ML -5209 DATA 192,03,24,141,1,208,76,136 CM -5332 DATA 218,56,56,240,48,224,128,0,0 C -5210 DATA 192,03,24,173,1,208,201,184 CM -5333 DATA 235,60,60,60,66,36,36,60,60, MB -5211 DATA 176,702,105,42,141,1,208,76 -5333 DATA 235,60,60,60,66,36,36,06,06,0 MB -5212 DATA 136,192,0,54,173,0,208 CM -5335 DATA 243,60,60,60,53,60,60,60 MB -5212 DATA 162,200,16,168,105,40,140,0 CM -5335 DATA 243,60,60,60,120,240,240,120,60,6 -5217 DATA 162,200,160,0,200,208,253,202 CM FM -5200 DATA 162,20,16,18,10,20,86,253,202 CM FM -5305 DATA 164,248,254,255,254,224,199,14 CM -1 REM STLMAP TUTORIAL KI -5305 DATA 164,248,254,255,254,224,199,14 CM -1 REM STLMORT KEVELSON MC -5305 DATA 164,248,254,255,254,224,199,14 CM -1 REM STLMORT KEVELSON MC -5305 DATA 164,248,254,255,254,224,128,0,0 -1 REM SELECT VIDEO BANK 3 (SC000)-SEFFF) PL -5305 DATA 166,30,28,28,15,127,71,0,0 -3 OPORE 53267, PEEK (53272) AND 15:REM SET SCREM NORTSN KEVELSON MC <td>.5204 DAT</td> <td>96,0,0,0,173,0,220,41</td> <td>HO</td> <td>•5329 DATA 214,28,28,15,12,7,1,0,0</td> <td></td>	.5204 DAT	96,0,0,0,173,0,220,41	HO	•5329 DATA 214,28,28,15,12,7,1,0,0	
• 5206 DATA 33, 201, 11, 240, 46, 201, 7, 240 EL 31 NL • 5207 DATA 95, 173, 0, 201, 112, 1246, 46, 201, 112, 126, 131, 128, 255, 30, 207, 207, 30, MP S332 DATA 219, 233, 24, 141, 1, 208, 76 MP • 5209 DATA 192, 0, 24, 173, 1, 208, 76, 136, 126, 131, 128, 255, 30, 60, 66, 63, 63, 65, 66, 60 MP S333 DATA 213, 56, 56, 240, 48, 224, 128, 0, 0 CP • 5210 DATA 192, 0, 24, 173, 1, 208, 76, 136, 102, 0, 0, 113, 128, 255, 100, 65, 65, 100, 60, 60, 120, 240, 240, 120, 56, 66 H S333 DATA 235, 60, 66, 66, 160, 66, 66, 66, 66, 120, 240, 240, 120, 56, 66 H • 5212 DATA 164, 126, 129, 0, 0, 0, 0 · 5333 DATA 240, 0, 0, 66, 63, 66, 60, 120, 240, 240, 120, 56, 66 H · 5333 DATA 240, 0, 0, 66, 65, 66, 60, 120, 240, 240, 120, 56, 66 H • 5216 DATA 208, 726, 136, 192, 0, 0, 0, 0 · 5335 DATA 263, 56, 56, 240, 48, 244, 128, 0, 0 CP · 5333 DATA 240, 0, 0, 66, 63, 66, 66, 66 H • 5216 DATA 208, 726, 136, 192, 0, 0, 0, 0 · 5335 DATA 163, 31, 127, 235, 131, 1, 244, 214, 201, 25 CP · 38 RPM PTUTORIAL KI • 5300 DATA 163, 0, 127, 225, 131, 1, 244, 210, 24 · 10 FOR 5578, FERK (55678) OR 31 REM SET C · 10 FOR 5578, FERK (55678) OR 32 REM SET C · 10 FOR 5578, FERK (55678) OR 32 REM SET C · 10 FOR 5578, FERK (55727) OR 3 REM SET C · 10 FOR 55276, FERK START OF SCREEN · 10 FOR 55279, FERK (53272) OR 3 REM SET C · 10 FOR 552, 55, 126, 0, 52, 126,	.5205 DAT	15,201,14,240,20,201,13,240		•5330 DATA 215, 193, 1 255 120 243 243 120	
 *207 DATA 59,173,0,220,41,16,208,228 *206 DATA 219,233,24,141,1,208,76,136 *532 DATA 216,131,128,255,30,207,207,39, MP *5200 DATA 122,0,233,24,141,1,208,76,136 *5321 DATA 176,202,105,24,141,1,208,76,136 *5321 DATA 176,202,105,24,141,1,208,76,136 *5321 DATA 235,60,60,60,65,63,63,60,60,60 *5212 DATA 136,192,0,56,173,0,208,201 *5212 DATA 136,192,0,56,173,0,208,201 *5212 DATA 201,208,176,168,105,40,141,0,208 *5214 DATA 206,26,156,160,60,200,208,253,202 *5216 DATA 206,26,156,160,0,200,208,253,202 *5216 DATA 206,26,160,0,200,208,253,202 *5218 DATA 206,26,163,122,999 *5200 DATA 162,200,160,0,200,208,253,202 *5300 DATA 163,31,127,255,131,1,241,201,2 *5301 DATA 163,30,127,255,131,1,241,201,2 *5302 DATA 164,248,254,255,254,224,199,14 *5304 DATA 166,30,28,12,12,7,10,0 *5305 DATA 165,0,0,128,224,240,240,248,244 *5306 DATA 166,30,28,12,12,7,10,0 *5306 DATA 166,30,28,12,12,7,10,0 *5306 DATA 166,30,28,12,12,7,10,0 *5306 DATA 168,190,254,252,1,134,143,254, 246 *5306 DATA 168,190,254,252,12,131 *5306 DATA 168,190,254,252,12,131,24,241,240,240,248,244 *5306 DATA 168,190,254,252,126,313 *5306 DATA 168,190,254,252,126,313 *5316 DATA 173,0,0,128,224,240,240,248,24 *60 SME49152:REM START OF BIT MAP *610 MEX TI <	•5206 DAT	33,201,11,240,46,201,7,240		31	
* 3206 DATA 96, 56, 173, 1, 208, 201, 112, 144 * 3209 DATA 192, 0, 24, 173, 1, 208, 201, 184 * 5210 DATA 192, 0, 24, 173, 1, 208, 201, 184 * 5211 DATA 176, 202, 105, 24, 141, 1, 208, 76 * 5212 DATA 136, 192, 0, 56, 173, 0, 208, 201 * 5213 DATA 88, 144, 185, 233, 46, 141, 0, 208, 201 * 5213 DATA 88, 144, 185, 233, 46, 141, 0, 208, 201 * 5214 DATA 76, 136, 192, 0, 20, 42, 173, 0, 208 * 5215 DATA 209, 76, 156, 105, 40, 141, 0 * 5216 DATA 208, 76, 166, 0, 209, 203, 253, 202 * 5218 DATA 208, 76, 366, 192, 0, 0, 0 * 5217 DATA 162, 209, 160, 0, 209, 203, 253, 202 * 5218 DATA 208, 76, 36, 192, 0, 0, 0 * 5217 DATA 163, 31, 127, 255, 131, 1, 241, 201, 2 * 5300 DATA 164, 248, 254, 255, 254, 224, 199, 14 * 300 DATA 164, 248, 254, 255, 254, 224, 199, 14 * 300 DATA 165, 90, 128, 224, 240, 240, 248, 24 * 300 DATA 166, 90, 128, 224, 240, 240, 248, 24 * 300 DATA 166, 102, 5648, 48, 224, 128, 0, 0 * 310 DATA 167, 127, 127, 63, 128, 97, 241, 127, 13 * 300 DATA 167, 127, 127, 63, 128, 97, 241, 127, 14 * 300 DATA 168, 190, 254, 252, 1, 134, 143, 254, 134 * 300 DATA 168, 190, 254, 252, 1, 134, 143, 254, 134 * 300 DATA 170, 0, 0, 128, 224, 240, 240, 248, 244 * 300 DATA 170, 0, 0, 128, 224, 240, 240, 248, 244 * 311 DATA 173, 0, 0, 128, 224, 240, 240, 248, 244 * 312 DATA 186, 190, 254, 252, 1, 128, 158, 135 * 313 DATA 173, 0, 0, 128, 224, 240, 240, 248, 244 * 312 DATA 187, 193, 1, 255, 126, 0, 52, 126, 126, 127, 127, 141, 143, 216, 128, 128, 128, 128, 128, 128, 128, 128	•5207 DATA	59,173,0,220,41,16,208,228			
*210 parta 219, 233, 24, 141, 1, 206, 76, 136 *211 parta 172, 0, 20, 105, 24, 141, 1, 208, 76 *212 parta 136, 192, 0, 56, 173, 0, 208, 201 *212 parta 136, 192, 0, 56, 173, 0, 208, 203 *213 parta 88, 144, 185, 233, 40, 141, 0, 208 *214 parta 76, 136, 105, 20, 0, 204, 204, 218, 50, 60, 60, 60, 63, 63, 06, 06 *214 parta 88, 144, 185, 233, 40, 141, 0, 208 *215 parta 201, 208, 176, 168, 105, 46, 141, 0 *216 parta 208, 266, 156, 192, 999 *217 parta 162, 200, 166, 169, 00, 200, 208, 253, 202 *218 parta 162, 200, 166, 169, 00, 200, 208, 253, 202 *218 parta 208, 248, 76, 36, 192, 999 *299 REM *217 parta 162, 200, 166, 0, 200, 208, 253, 202 *5306 parta 161, 0, 0, 17, 14, 12, 31, 31 *300 parta 163, 31, 127, 255, 131, 1, 244, 201, 2 *300 parta 164, 248, 254, 255, 254, 224, 199, 14 *300 parta 165, 0, 0, 128, 224, 240, 240, 248, 24 *300 parta 165, 0, 0, 128, 224, 240, 240, 248, 24 *300 parta 165, 0, 0, 128, 224, 240, 240, 248, 24 *300 parta 165, 0, 0, 128, 224, 240, 240, 248, 24 *300 parta 165, 0, 0, 128, 224, 240, 240, 248, 24 *300 parta 166, 30, 28, 12, 12, 7, 1, 0, 0 *300 parta 166, 190, 254, 252, 1, 134, 143, 254, *40 *300 parta 166, 190, 254, 252, 1, 134, 143, 254, *40 *300 parta 166, 190, 254, 252, 1, 134, 143, 254, *40 *300 parta 166, 190, 254, 252, 1, 134, 143, 254, *40 *300 parta 166, 190, 254, 252, 1, 134, 143, 254, *40 *300 parta 166, 190, 254, 252, 1, 134, 143, 254, *40 *300 parta 166, 190, 254, 252, 1, 134, 143, 254, *40 *300 parta 166, 190, 254, 252, 1, 124, 254, *40, 240, 240, 240, 240, 240, 240, 240, 2	.5208 DAT	96.56.173.1.208.201.112.144		248	
 *5210 DATA 192,0,24,173,1,208,201,184 *5211 DATA 176,202,105,24,141,1,208,76 *5212 DATA 136,192,0,0,56,173,0,208,201 *5213 DATA 88,144,185,233,40,141,0,208 *5214 DATA 201,208,176,168,105,40,141,0 *5216 DATA 201,208,176,168,105,40,141,0 *5216 DATA 208,264,76,36,192,90,0,0 *5217 DATA 162,200,160,0,200,208,253,202 *5218 DATA 208,248,76,36,192,90,0,0 *5219 PRTM *5210 DATA 163,31,127,255,131,1,241,201,20 *5300 DATA 163,31,127,255,131,1,241,201,20 *5300 DATA 163,0,0,128,224,240,240,248,24 *1 REM BIT MAP TUTORIAL *1 REM SELECT VIDEO BANK 3 (\$COO-\$FFFF) *1 A FOR OUTPUT *15 A=0;REM VIDEO BANK 3 (\$COO-\$FFFF) *10 PORE 53265, PEEK (53272) REM SET B *306 DATA 168,190,254,252,1,134,143,254, HP OFFSET TO 8192 *307 DATA 169,120,56,48,48,224,128,0,0 *310 DATA 177,0,1,71,51,51,31,31 *311 DATA 173,0,0,128,224,240,240,248,24 *311 DATA 173,0,0,128,224,240,240,248,24 *312 DATA 186,28,28,15,12,7,1,0,0 *313 DATA 187,193,1,255,126,0,252,126,31 *314 DATA 189,56,56,240,48,224,128,0,0 <	.5209 DAT	219,233,24,141,1,208,76,136			
 *211 DATA 176, 202, 105, 24, 141, 1, 208, 76 *212 DATA 136, 192, 056, 173, 0, 208, 201 *5335 DATA 240, 0, 6, 6, 63, 63, 66, 66, 60 *5335 DATA 240, 0, 6, 6, 63, 63, 66, 66, 60 *5335 DATA 240, 0, 6, 6, 66, 60, 120, 240, 240, 120, 60, 6 *5335 DATA 201, 208, 176, 188, 105, 40, 141, 0, 208 *515 DATA 208, 76, 136, 192, 0, 24, 173, 0, 208 *5216 DATA 208, 276, 136, 192, 0, 99 *5217 DATA 162, 200, 160, 0, 200, 208, 253, 202 *5306 DATA 161, 0, 0, 1, 7, 14, 12, 31, 31 *301 DATA 163, 31, 127, 255, 131, 1, 241, 201, 20 *5305 DATA 164, 248, 254, 255, 254, 224, 199, 14 *165, 0, 0, 128, 224, 240, 240, 240, 248, 24 *5304 DATA 166, 30, 28, 12, 12, 7, 1, 0, 0 *5305 DATA 166, 30, 28, 12, 12, 7, 1, 0, 0 *5306 DATA 166, 30, 28, 12, 12, 7, 1, 134, 143, 254 *5306 DATA 166, 30, 28, 12, 12, 7, 1, 134, 143, 254 *5306 DATA 166, 30, 28, 12, 12, 7, 1, 134, 143, 254 *5306 DATA 166, 30, 28, 12, 12, 7, 1, 134, 143, 254 *5306 DATA 166, 30, 28, 12, 12, 7, 1, 134, 143, 254 *5306 DATA 166, 120, 56, 48, 46, 224, 128, 6, 0 *5306 DATA 167, 127, 127, 63, 128, 97, 241, 127, 134 *5306 DATA 167, 127, 127, 63, 128, 97, 241, 127, 134 *5306 DATA 167, 127, 127, 63, 128, 97, 241, 127, 134 *5306 DATA 167, 127, 127, 63, 128, 97, 241, 127, 134 *5307 DATA 166, 120, 56, 48, 46, 224, 128, 6, 0 *5306 DATA 167, 127, 127, 63, 128, 97, 241, 127, 248 *5306 DATA 167, 127, 127, 63, 128, 97, 241, 127, 245 *5306 DATA 167, 127, 127, 63, 128, 97, 241, 127, 245 *5306 DATA 167, 127, 127, 63, 128, 97, 241, 127, 245 *5306 DATA 166, 90, 254, 252, 1, 134, 143, 254 *60 POKE 53265, PEEK (53272) REM START OR BIT MAP *610 DATA 172, 248, 142, 51, 255, 128, 138, 131<	.5210 DAT	192.0.24.173.1.208.201.184		•5333 DATA 235 60 60 60 63 63 60 60 60	
 -5212 DATA 136,192,0,56,173,0,208,201 -5213 DATA 186,192,0,24,173,0,208 -5214 DATA 76,136,192,0,0,24,173,0,208 -5215 DATA 201,206,176,168,105,40,141,0 -5216 DATA 208,76,166,0,200,208,253,202 -5218 DATA 208,248,76,36,192,999 -5217 DATA 162,240,240,240,208,253,202 -5218 DATA 208,248,76,36,192,999 -5219 REM	•5211 DAT	176,202,105,24,141,1,208,76		•5334 DATA 237 60 60 60 63 63 0 0 0	
 *213 DATA 88,144,185,233,46,141,0,208 *214 DATA 208,76,136,192,03,4173,0,208 *215 DATA 201,208,176,168,105,40,141,0 *216 DATA 208,76,136,192,03,07,0 *217 DATA 162,200,160,0,200,28,253,202 *218 DATA 208,248,76,36,192,999 *218 DATA 162,200,160,0,200,26,253,202 *218 DATA 162,200,160,0,200,208,253,202 *218 DATA 162,200,160,0,200,208,253,202 *218 DATA 162,200,160,0,200,208,253,202 *219 REM *300 DATA 161,0,0,1,7,14,12,31,31 *301 DATA 163,31,127,255,131,1,241,201,2 *300 DATA 165,0,0,128,224,240,240,248,24 *300 DATA 166,30,28,12,12,7,1,0,0 *300 DATA 166,30,28,12,12,7,1,0,0 *300 DATA 166,100,254,252,1,134,143,254, 248 *300 DATA 169,120,56,48,46,224,128,0,0 *300 DATA 169,120,56,48,46,224,128,0,0 *310 DATA 171,31,113,204,255,1,12,12,251,134,143,254, 248 *300 DATA 171,31,113,204,255,1,12,12,251,134,143,254, 248 *300 DATA 169,120,56,48,46,224,128,0,0 *311 DATA 172,248,142,51,255,128,158,135 *311 DATA 173,0,0,128,224,240,240,248,24 *311 DATA 173,0,0,128,224,240,240,248,24 *311 DATA 187,193,1,255,126,0,252,126,31 *312 DATA 186,28,28,15,12,7,1,0,0 *313 DATA 187,193,1,255,126,0,252,126,31 *314 DATA 188,5131,128,255,126,0,63,126,2 *314 DATA 188,56,56,240,48,224,128,0,0 *314 DATA 189,56,56,240,48,224,128,0,0 *314 DATA 189,56,56,240,48,224,218,0,0 *314 DATA 189,56,56,240,48,224,128,0,0 *314 DATA 189,56,56,240,48,224,218,0,0 *314 DATA 189,56,56,240,48,244,28,0,0 *314 D	•5212 DAT	136,192,0,56,173,0,208,201		•5335 DATA 2/0 0 0 63 63 60 60 60	
 -5214 DATA 76, 136, 192, 0, 24, 173, 0, 208 -5215 DATA 201, 208, 176, 168, 105, 40, 141, 0 -5216 DATA 209, 76, 136, 192, 0, 0, 206, 223, 202 -5217 DATA 162, 200, 160, 0, 200, 208, 223, 202 -5218 DATA 208, 248, 75, 36, 192, 9, 999 -5299 REM	•5213 DATA	88,144,185,233,40,141,0,208		•5336 DATA 245, 60 60 120 240 240 120 60 6	JT
 *215 DATA 201, 208, 176, 168, 105, 40, 141, 0 5216 DATA 208, 76, 136, 192, 090, 00 *218 DATA 208, 248, 76, 36, 192, 999 *2218 DATA 208, 248, 76, 36, 192, 999 *2309 DATA 161, 0, 0, 1, 7, 14, 12, 31, 31 *300 DATA 163, 31, 127, 255, 131, 1, 241, 201, 2 *5300 DATA 164, 248, 254, 255, 254, 224, 199, 14 *5302 DATA 164, 248, 254, 255, 254, 224, 199, 14 *5303 DATA 165, 0, 0, 128, 224, 240, 240, 248, 248, 253 *5304 DATA 166, 30, 28, 12, 12, 7, 1, 0, 0 *5305 DATA 167, 127, 127, 63, 128, 97, 241, 127, 14 *5306 DATA 169, 120, 56, 48, 48, 224, 128, 0, 0 *5306 DATA 169, 120, 56, 48, 48, 224, 128, 0, 0 *5306 DATA 169, 120, 56, 48, 48, 224, 128, 0, 0 *5307 DATA 169, 120, 56, 48, 48, 224, 128, 0, 0 *5308 DATA 170, 0, 0, 1, 7, 15, 153, 131 *5304 DATA 173, 0, 0, 128, 224, 240, 240, 246, 248, 244 *5306 DATA 186, 190, 254, 252, 1, 134, 143, 254, 1331 *5306 DATA 169, 190, 254, 252, 1, 134, 143, 254, 134, 143, 254, 134, 143, 254, 124, 50, 0, 52, 126, 0, 63, 126, 244, 124, 50, 252, 126, 142, 244, 122, 51, 255, 126, 0, 63, 126, 244, 152, 128, 153, 131 *5311 DATA 173, 0, 0, 128, 224, 240, 240, 246, 248, 124, 50, 60 *5312 DATA 186, 28, 28, 15, 12, 7, 1, 0, 0 *5314 DATA 187, 193, 1, 255, 126, 0, 63, 126, 246, 124, 50, 60 *5315 DATA 189, 56, 56, 240, 48, 224, 128, 0, 0 *5315 DATA 189, 56, 56, 240, 48, 224, 128, 0, 0 *5316 DATA 189, 56, 56, 240, 48, 224, 128, 0, 0 *5317 DATA 193, 0, 0, 0, 60, 60, 60, 60, 60, 60, 60, 6	•5214 DATA	76,136,192 () 24 173 () 208		(1 000	
	.5215 DAT	201,208,176,168,105,40,141,0			HM
 5217 DATA 162,200,160,0,200,208,253,202 5218 DATA 208,248,76,36,192,999 5299 RR 5300 DATA 161,0,0,1,7,14,12,31,31 5301 DATA 163,31,127,255,131,1,241,201,2 5302 DATA 164,248,254,255,254,224,199,14 5303 DATA 165,0,0,128,224,240,240,248,24 5304 DATA 166,30,28,12,12,7,1,0,0 5305 DATA 167,127,127,63,128,97,241,127, 5306 DATA 168,190,254,252,1,134,143,254, 5306 DATA 169,120,56,48,48,224,128,0,0 5306 DATA 169,120,56,48,48,224,128,0,0 5309 DATA 171,31,113,204,255,1,121,225,1 5309 DATA 171,31,113,204,255,1,121,225,1 5310 DATA 186,28,28,15,12,7,1,0,0 5311 DATA 173,0,0,128,224,240,240,248,24 5311 DATA 173,0,0,128,224,240,240,248,24 5311 DATA 173,0,0,128,224,240,240,248,24 5311 DATA 173,0,0,128,224,240,240,248,24 5311 DATA 173,0,0,0,128,224,240,240,248,24 5311 DATA 173,0,0,0,128,224,240,240,248,24 5315 DATA 186,28,28,15,12,7,1,0,0 5316 DATA 189,56,56,240,48,224,128,0,0 5316 DATA 189,56,56,240,48,224,128,0,0 5316 DATA 189,56,56,240,48,224,128,0,0 5311 DATA 173,0,0,0,128,224,240,240,248,24 60 610 POKE 53272, PEEK(53272) OR 8:REM SET B 610 POKE 53263:REM START OF SOREN 620 POKE SM+1, SC:REM START OF COLOR MEM KF 6311 DATA 173,0,0,0,128,224,240,240,248,24 60 610 POKE SM+1, SC:REM SET SCREEN COLORS ME 6314 DATA 189,56,56,240,48,224,128,0,0 6315 DATA 189,56,56,240,48,224,128,0,0 6316 DATA 193,0,0,0,66,60,60,60 6317 DATA 194,60,60,60,60,60,60,60 6318 DATA 193,0,0,0,252,252,0,0,0 750 POKE SM+1, SC:REM SET SCREEN COLORS ME 640 POKE CM+1, CN:REM SET SCREEN COLOR MEM 1G 6517 DATA 194,60,60,60,60,60,60,60	.5216 DAT	208 76 136 102 0 0 0 0		BIT MAP TUTOPIAL	
$\begin{array}{c} + 5218 \text{ DATA } 208, 248, 76, 36, 192, 999 \\ + 5299 \text{ REM } \\ - 5300 \text{ DATA } 161, 0, 0, 1, 7, 14, 12, 31, 31 \\ + 5300 \text{ DATA } 163, 31, 127, 255, 131, 1, 241, 201, 2 \\ + 5300 \text{ DATA } 164, 248, 254, 255, 254, 224, 199, 14 \\ - 0, 129 \\ + 5303 \text{ DATA } 165, 0, 0, 128, 224, 240, 240, 248, 24 \\ + 5303 \text{ DATA } 165, 0, 0, 128, 224, 240, 240, 248, 24 \\ + 5303 \text{ DATA } 165, 0, 0, 128, 224, 240, 240, 248, 24 \\ + 5305 \text{ DATA } 167, 127, 127, 63, 128, 97, 241, 127 \\ + 3306 \text{ DATA } 167, 127, 127, 63, 128, 97, 241, 127 \\ + 3306 \text{ DATA } 167, 127, 127, 63, 128, 97, 241, 127 \\ + 3306 \text{ DATA } 169, 120, 56, 48, 48, 224, 128, 0, 0 \\ + 5307 \text{ DATA } 169, 120, 56, 48, 48, 224, 128, 0, 0 \\ + 5309 \text{ DATA } 171, 31, 113, 204, 255, 1, 121, 225, 1 \\ + 3306 \text{ DATA } 171, 31, 113, 204, 255, 1, 121, 225, 1 \\ + 3301 \text{ DATA } 172, 248, 142, 51, 255, 128, 158, 133 \\ + 5311 \text{ DATA } 173, 0, 0, 128, 224, 240, 240, 248, 24 \\ + 5312 \text{ DATA } 187, 193, 1, 225, 126, 0, 63, 126, 2 \\ + 5312 \text{ DATA } 187, 193, 1, 225, 126, 0, 63, 126, 2 \\ + 5313 \text{ DATA } 187, 193, 1, 255, 126, 0, 252, 126, 31 \\ + 5311 \text{ DATA } 173, 0, 0, 128, 224, 240, 240, 248, 24 \\ + 5312 \text{ DATA } 188, 131, 128, 255, 126, 0, 63, 126, 2 \\ + 5313 \text{ DATA } 187, 193, 1, 255, 126, 0, 63, 126, 2 \\ + 5313 \text{ DATA } 187, 193, 1, 255, 126, 0, 63, 126, 2 \\ + 5315 \text{ DATA } 189, 56, 56, 240, 48, 224, 128, 0, 0 \\ + 5315 \text{ DATA } 189, 56, 56, 240, 48, 224, 128, 0, 0 \\ + 5315 \text{ DATA } 189, 56, 56, 240, 48, 224, 128, 0, 0 \\ + 5315 \text{ DATA } 189, 56, 56, 240, 48, 224, 128, 0, 0 \\ + 5315 \text{ DATA } 189, 56, 56, 240, 48, 224, 128, 0, 0 \\ + 5315 \text{ DATA } 193, 0, 0, 0, 65, 66, 66, 66 \\ + 5316 \text{ DATA } 193, 0, 0, 0, 65, 66, 66, 66 \\ + 5316 \text{ DATA } 193, 0, 0, 0, 65, 66, 66, 66 \\ + 5316 \text{ DATA } 193, 0, 0, 0, 65, 66, 66, 66 \\ + 5316 \text{ DATA } 193, 0, 0, 0, 65, 66, 66, 66 \\ + 5316 \text{ DATA } 193, 0, 0, 0, 0, 252, 252, 0, 0, 0 \\ + 106 \text{ POKE } \text{ SM+I, SC: REM SET } \text{ SCREEN } \text{ ND} \\ + 106 \text{ NET I } 198 \text{ NET } \text{ SCREEN } \text{ SCREEN } \text{ ND} \\ + 106 \text{ NET I } 1$	•5217 DAT	162 200 160 0 200 208 253 202			
	.5218 DAT	208 248 76 36 102 000		TROM PAGE 41	
	• 5299 REM	CIICTOM FONT		1 DEM DIT MAD THEODIAL	UT
• 5301 DATA 163, 31, 127, 255, 131, 1, 241, 201, 2 • 3 REM BY CO 05 • 5302 DATA 164, 248, 254, 255, 254, 224, 199, 14 FN • 10 POKE 56578, PEEK(56578) OR 3: REM SET C ME • 5303 DATA 165, 0, 0, 128, 224, 240, 240, 248, 24 • 10 POKE 56578, PEEK(56578) OR 3: REM SET C HJ HJ • 5303 DATA 165, 0, 0, 128, 224, 240, 240, 248, 24 • 0 NCE 56576, PEEK(56576) AND 252) OR A HJ • 5305 DATA 167, 127, 127, 63, 128, 97, 241, 127, 13 • 0 POKE 53575, PEEK(53265) OR 32: REM SET HJ • 5306 DATA 168, 190, 254, 252, 1, 134, 143, 254, 248 HP • 11 FRES • 50 POKE 53272, PEEK(53272) OR 8: REM SET B KO • 5306 DATA 169, 120, 56, 48, 48, 224, 128, 0, 0 EL • 50 POKE 53272, PEEK(53272) OR 8: REM SET B S • 5306 DATA 171, 31, 113, 204, 255, 1, 121, 225, 1 HP HI -50 POKE 53272, PEEK(53272) OR 8: REM SET B B • 5310 DATA 172, 248, 142, 51, 255, 128, 158, 135 -50 POKE 53272, PEEK(53272) AND 15: REM SET MI -50 POKE 53272, PEEK(53272) AND 15: REM SET MI • 5311 DATA 173, 0, 0, 128, 224, 240, 240, 248, 24 -60 POKE 53272, PEEK(53272) AND 15: REM SET MI -50 POKE 53272, PEEK(53272) AND 15: REM SET MI • 5311 DATA 172, 0, 0, 128, 224, 240, 240, 248, 24 -70 PM =5734	.5300 DAT	161 0 0 1 7 1/ 12 31 31			
	.5301 DAT	163 31 127 255 131 1 241 201 2			
$\begin{array}{cccccccccccccccccccccccccccccccccccc$		1 103,51,127,233,131,1,241,201,2			
		164 248 254 255 254 224 100 14			
$\begin{array}{cccccccccccccccccccccccccccccccccccc$	0.129	1 104, 240, 254, 255, 254, 224, 199, 14			
		165 (1 () 128 224 246 246 240 24			
$\begin{array}{cccccccccccccccccccccccccccccccccccc$		1 103, 13, 13, 120, 224, 241, 241, 248, 24		20 DOVE FEETE (DEBUGGETE)	
$\begin{array}{cccccccccccccccccccccccccccccccccccc$	•	166 30 28 12 12 7 1 0 0		· 20 POLE DOD/O, (PEEK(DOD/O) AND 252) OR A	
$\begin{array}{cccccccccccccccccccccccccccccccccccc$			DT		GH
•5306 DATA 168,190,254,252,1,134,143,254, 248	31	107,127,127,03,120,97,241,127,	UD		WO
248 HC EEN LOCATION GD 5307 DATA 169,120,56,48,48,224,128,0,0 EL -50 POKE 53272,PEEK(53272) OR 8:REM SET B BN 5308 DATA 170,0,0,1,7,15,15,31,31 JC IT MAP OFFSET TO 8192 BN 93 -60 POKE 53272,PEEK(53272) AND 15:REM SET BN 93 -60 POKE 53272,PEEK(53272) AND 15:REM SET IM 93 -60 POKE 53272,PEEK(53272) AND 15:REM SET IM 94 -60 POKE 53272,PEEK(53272) AND 15:REM SET IM 95316 DATA 172,248,142,51,255,128,158,135 -70 BM=57344:REM START OF BIT MAP EA 13 AI -80 SM=49152:REM START OF COLOR MEM KF EE 96 -00 BG=53281:REM BGROUND FOR MULTICOLOR PE MU 105 BH=512BI:REM BGROUND FOR MULTICOLOR PE 98 -100 BG=53281:REM BGROUND FOR MULTICOLOR PE MI START COLORS KD 5313 DATA 187,193,1,255,126,0,252,126,31 PA START COLORS KD 110 FOR I=0 TO 999:REM CLEAR SCREEN AND 5314 DATA 188,131,128,255,126,0,63,126,2 -110 FOR I=0 TO 999:REM CLEAR SCREEN AND IG 5315 DATA 189,56,56,240,48,224,128,0,0 BL 120 POKE SM+I,SC:REM SET COLOR MEM IG 5315 DATA 189,50,0,0,0,252,252,0,0,0 FF		168 100 254 252 1 124 142 254	пг		
•5307 DATA 169,120,56,48,48,224,128,0,0 IC -50 POKE 53272,PEEK(53272) OR 8:REM SET B •5308 DATA 170,0,0,1,7,15,15,31,31 JC IT MAP OFFSET TO 8192 BN •5309 DATA 171,31,113,204,255,1,121,225,1 -60 POKE 53272,PEEK(53272) AND 15:REM SET BN •5310 DATA 172,248,142,51,255,128,158,135 -60 POKE 53272,PEEK(53272) AND 15:REM SET BN •5311 DATA 172,248,142,51,255,128,158,135 -70 BM=57344:REM START OF BIT MAP EA •5311 DATA 173,0,0,128,224,240,240,248,24 90 CM=55296:REM START OF COLOR MEM KF EE •5312 DATA 186,28,28,15,12,7,1,0,0 FM -105 BR=57344:REM BGROUND FOR MULTICOLOR PH •5313 DATA 187,193,1,255,126,0,252,126,31 PA START COLORS KD •5315 DATA 189,56,56,240,48,224,128,0,0 EL -120 POKE SM+I,SC:REM SET SCREEN AND AL *5315 DATA 189,56,56,240,48,224,128,0,0 EL -120 POKE SM+I,CN:REM SET COLOR MEM IG *5318 DATA 193,0,0,0,60,60,60,60,60 GK -130 POKE CM+I, CN:REM SET BGROUND COLOR FN *5319 DATA 201,0,0,222,252,00,0 FF +50 POKE BG, BC:REM ST SCREEN ROM IG *5322 DATA 202,60,60,124,248,240,0,0,0 IB +100 POKE BM+I,0 FB *5322 DATA 204,30,28,13,15,7,1,0,0 IF +100 POKE BM+I,0	248	100, 199, 294, 292, 1, 194, 143, 294,	цс		
•5308 DATA 170,0,0,1,7,15,15,31,31 JC IT MAP OFFSET TO 8192 BN •5309 DATA 171,31,113,204,255,1,121,225,1 ·60 POKE 53272,PEEK(53272) AND 15:REM SET IM 93 ·61 POKE 53272,PEEK(53272) AND 15:REM SET IM •5310 DATA 172,248,142,51,255,128,158,135 ·70 BM=57344:REM START OF BIT MAP EA •5311 DATA 173,0,0,128,224,240,240,248,244 ·80 SM=49152:REM START OF COLOR MEM KF E •90 CM=55296:REM START OF COLOR MEM KF ·90 CM=55296:REM START OF COLOR MEM KF E •5312 DATA 186,28,28,15,12,7,1,0,0 FM ·105 HN=0:LN=1:CN=6:BC=14:SC=HN*16+LN:REM KD •5314 DATA 187,193,1,255,126,0,252,126,31 PA START COLORS KD •5315 DATA 189,56,56,240,48,224,128,0,0 FM ·105 FN=0:LN=1:CN=6:BC=14:SC=HN*16+LN:REM KD •5315 DATA 189,56,56,240,48,224,128,0,0 BL ·120 POKE SM+1,SC:REM SET SCREEN COLORS MB •5316 DATA 193,0,0,0,60,60,60,60,60 GK ·130 POKE CM+1,CN:REM SET COLOR MEM IG •5317 DATA 194,60,60,60,60,60,60,60 IB ·140 NEXT I FB •5318 DATA 195,0,0,0,252,252,0,0,0 PF ·150 POKE BG,BC:REM SET BGROUND COLOR FN •5319 DATA 201,0,0,0,242,248,124,60,60 CN ·160 FOR I=0 TO 7999:		160 120 56 49 49 224 120 6 6			
•5309 DATA 171,31,113,204,255,1,121,225,1 •60 POKE 53272,PEEK(53272) AND 15:REM SET 93 •61 POKE 53272,PEEK(53272) AND 15:REM SET 93 •70 BM=57344:REM START OF BIT MAP •5310 DATA 172,248,142,51,255,128,158,135 •70 BM=57344:REM START OF SCREEN •11 •90 CM=55296:REM START OF COLOR MEM EE •5311 DATA 173,0,0,128,224,240,240,248,24 •90 CM=55296:REM START OF COLOR MEM KF •5312 DATA 186,28,28,15,12,7,1,0,0 FM •100 BG=53281:REM BGROUND FOR MULTICOLOR PH •5313 DATA 187,193,1,255,126,0,252,126,31 PA START COLORS KD •5314 DATA 188,131,128,255,126,0,63,126,2 •110 FOR I=0 TO 999:REM CLEAR SCREEN AND KD •5315 DATA 189,56,56,240,48,224,128,0,0 BL •120 POKE SM+1,SC:REM SET SCREEN COLORS MB •5315 DATA 193,0,0,0,60,60,60,60,60 GK •130 POKE CM+1,CN:REM SET COLOR MEM IG •5316 DATA 193,0,0,0,252,252,0,0,0 FF •150 POKE BG,BC:REM SET BGROUND COLOR FB •5319 DATA 201,0,0,0,248,124,60,60 CN •160 FOR I=0 TO 7999:REM CLEAR BIT MAP AJ •5320 DATA 202,60,60,62,31,15,0,0,0 IB •170 POKE BG,BC:REM SET BGROUND COLOR FN •5321 DATA 203,60,60,124,248,240,0,0,0 IB •170 POKE BM+1,0 <td>.5308 DATA</td> <td>170 (1 (1 7 15 15 21 21</td> <td></td> <td>TT MAD OFFERT TO SION</td> <td></td>	.5308 DATA	170 (1 (1 7 15 15 21 21		TT MAD OFFERT TO SION	
$\begin{array}{cccccccccccccccccccccccccccccccccccc$.5300 DATA	171 31 112 204 255 1 121 005 1	JC		
•5310 DATA 172,248,142,51,255,128,158,135 ·70 BM=57344:REM START OF BIT MAP EA •111 ·70 BM=57344:REM START OF SCREEN EE •5311 DATA 173,0,0,128,224,240,240,248,24 ·90 CM=55296:REM START OF COLOR MEM KF 8 ·90 CM=55296:REM START OF COLOR MEM KF •5312 DATA 186,28,28,15,12,7,1,0,0 FM ·105 HN=0:LN=1:CN=6:BC=14:SC=HN*16+LN:REM •5313 DATA 187,193,1,255,126,0,252,126,31 PA START COLORS KD •5314 DATA 188,131,128,255,126,0,63,126,2 ·110 FOR I=0 TO 999:REM CLEAR SCREEN AND KD •5315 DATA 189,56,56,240,48,224,128,0,0 BL ·120 POKE SM+I,SC:REM SET SCREEN COLORS MB •5315 DATA 189,56,60,60,60,60,60,60 GK ·130 POKE CM+I,CN:REM SET COLOR MEM IG •5315 DATA 193,0,0,0,60,60,60,60,60 GK ·120 POKE SM+I,SC:REM SET BGROUND COLOR MB •5318 DATA 193,0,0,0,252,252,0,0,0 F 150 POKE BG,BC:REM SET BGROUND COLOR FN •5319 <td>O3</td> <td></td> <td></td> <td></td> <td></td>	O3				
•5311 DATA 173,0,0,128,224,240,240,248,24 •90 CM=55296:REM START OF COLOR MEM KF 8 •90 CM=55296:REM START OF COLOR MEM KF •5312 DATA 186,28,28,15,12,7,1,0,0 FM •100 BG=53281:REM BGROUND FOR MULTICOLOR PH •5313 DATA 187,193,1,255,126,0,252,126,31 PA START COLORS KD •5314 DATA 188,131,128,255,126,0,63,126,2 •100 FOR I=0 TO 999:REM CLEAR SCREEN AND KD •5315 DATA 189,56,56,240,48,224,128,0,0 BL •120 POKE SM+1,SC:REM SET SCREEN COLORS MB •5316 DATA 193,0,0,0,60,60,60,60,60 GK •130 POKE CM+1,CN:REM SET COLOR MEM IG •5317 DATA 194,60,60,60,60,60,60,60,60 B •140 NEXT I FB •5319 DATA 201,0,0,0,240,248,124,60,60 CN •160 FOR I=0 TO 7999:REM CLEAR BIT MAP AJ •5320 DATA 202,60,60,124,248,240,0,0,0 IB •170 POKE BM+1,0 BO •5321 DATA 203,60,60,124,248,240,0,0,0 JF •180 NEXT I HJ •5323 DATA 205,127,240,199,128,63,255,127 ·200 R2=14:REM END SCREEN ROW HC •331 CG ·210 C1=18:C2=22:REM START & END COLUMN GF		172,248,142,51,255,128,158,135			
8 0B ·100 BG=53281:REM BGROUND FOR MULTICOLOR PH ·5312 DATA 186,28,28,15,12,7,1,0,0 FM ·105 HN=0:LN=1:CN=6:BC=14:SC=HN*16+LN:REM ·5313 DATA 187,193,1,255,126,0,252,126,31 PA START COLORS KD ·5314 DATA 188,131,128,255,126,0,63,126,2 PA START COLORS KD ·65315 DATA 189,56,56,240,48,224,128,0,0 BL ·120 POKE SM+1,SC:REM SET SCREEN COLORS CO ·5316 DATA 193,0,0,0,60,60,60,60,60 GK ·130 POKE CM+1,CN:REM SET COLOR MEM IG ·5317 DATA 194,60,60,60,60,60,60,60,60 IB ·140 NEXT I FB ·5319 DATA 201,0,0,222,252,0,0,0 PF ·150 POKE BG, BC:REM SET BGROUND COLOR FN ·5320 DATA 202,60,60,62,31,15,0,0,0 IB ·170 POKE BM+1,0 BO ·5322 DATA 203,60,60,124,248,240,0,0,0 IB ·170 POKE BM+1,0 BO ·5323 DATA 205,127,240,199,128,63,255,127 ·200 R2=14:REM END SCREEN ROW HK ·31 ·CG ·210 C1=18:C2=22:REM START & END COLUMN GF		172 () () 100 001 016 016 016 01			
•5312 DATA 186,28,28,15,12,7,1,0,0 FM •105 HN=0:LN=1:CN=6:BC=14:SC=HN*16+LN:REM •5313 DATA 187,193,1,255,126,0,252,126,31 PA START COLORS KD •5314 DATA 188,131,128,255,126,0,63,126,2 ·110 FOR I=0 TO 999:REM CLEAR SCREEN AND KD •5315 DATA 189,56,56,240,48,224,128,0,0 BL ·120 POKE SM+I,SC:REM SET SCREEN COLORS CO •5316 DATA 193,0,0,0,60,60,60,60,60 GK ·130 POKE CM+I,CN:REM SET COLOR MEM IG •5317 DATA 194,60,60,60,60,60,60,60 IB ·140 NEXT I FB •5319 DATA 195,0,0,0,252,252,0,0,0 PF ·150 POKE BG,BC:REM SET BGROUND COLOR FN •5320 DATA 202,60,60,62,31,15,0,0,0 IB ·170 POKE BM+I,0 BO •5321 DATA 203,60,60,124,248,240,0,0,0 JF ·180 NEXT I HJ •5322 DATA 204,30,28,13,15,7,1,0,0 IF ·190 R1=11:REM START SCREEN ROW HC •5323 DATA 205,127,240,199,128,63,255,127 ·200	· JJII DATA	173, 0, 0, 128, 224, 240, 240, 240, 248, 24			
•5313 DATA 187,193,1,255,126,0,252,126,31 PASTART COLORSKD•5314 DATA 188,131,128,255,126,0,63,126,2 48•110 FOR I=0 TO 999:REM CLEAR SCREEN AND SET COLORSCO•6•110 FOR I=0 TO 999:REM CLEAR SCREEN AND SET COLORSCO•5315 DATA 189,56,56,240,48,224,128,0,0 •5316 DATA 193,0,0,0,60,60,60,60,60 •5317 DATA 194,60,60,60,60,60,60,60 •5318 DATA 195,0,0,0,252,252,0,0,0 •FF•120 POKE SM+I,SC:REM SET SCREEN COLORSMB•5318 DATA 195,0,0,0,252,252,0,0,0 •5319 DATA 201,0,0,0,240,248,124,60,60 •5321 DATA 202,60,60,62,31,15,0,0,0 •5321 DATA 203,60,60,124,248,240,0,0,0 •5322 DATA 204,30,28,13,15,7,1,0,0FF•150 POKE BG,BC:REM SET BGROUND COLOR •160 FOR I=0 TO 7999:REM CLEAR BIT MAP •170 POKE BM+I,0AJ•5323 DATA 205,127,240,199,128,63,255,127 •31FF•190 R1=11:REM START SCREEN ROW •200 R2=14:REM END SCREEN ROWHK		100 00 00 15 10 5 1 1			
•5314 DATA 188,131,128,255,126,0,63,126,2 •110 FOR I=0 TO 999:REM CLEAR SCREEN AND 48 AL SET COLORS CO •5315 DATA 189,56,56,240,48,224,128,0,0 BL •120 POKE SM+I,SC:REM SET SCREEN COLORS MB •5316 DATA 193,0,0,0,60,60,60,60,60 GK •130 POKE CM+I,CN:REM SET COLOR MEM IG •5317 DATA 194,60,60,60,60,60,60,60 BL •140 NEXT I FB •5318 DATA 195,0,0,0,252,252,0,0,0 PF •150 POKE BG,BC:REM SET BGROUND COLOR FN •5319 DATA 201,0,0,0,240,248,124,60,60 CN •160 FOR I=0 TO 7999:REM CLEAR BIT MAP AJ •5320 DATA 202,60,60,62,31,15,0,0,0 IB •170 POKE BM+I,0 BO •5322 DATA 204,30,28,13,15,7,1,0,0 IF •190 R1=11:REM START SCREEN ROW HJ •5323 DATA 205,127,240,199,128,63,255,127 G •210 C1=18:C2=22:REM START & END COLUMN GF	•5312 DATA	186,28,28,15,12,7,1,0,0			
48 AL SET COLORS CO •5315 DATA 189,56,56,240,48,224,128,0,0 BL ·120 POKE SM+I,SC:REM SET SCREEN COLORS MB •5316 DATA 193,0,0,0,60,60,60,60,60 GK ·130 POKE CM+I,CN:REM SET COLOR MEM IG •5317 DATA 194,60,60,60,60,60,60,60 GK ·130 POKE CM+I,CN:REM SET COLOR MEM IG •5318 DATA 195,0,0,0,252,252,0,0,0 FF ·150 POKE BG,BC:REM SET BGROUND COLOR FN •5319 DATA 201,0,0,0,240,248,124,60,60 CN ·160 FOR I=0 TO 7999:REM CLEAR BIT MAP AJ •5321 DATA 202,60,60,62,31,15,0,0,0 IB ·170 POKE BM+I,0 BO •5322 DATA 203,60,60,124,248,240,0,0,0 JF ·180 NEXT I HJ •5323 DATA 205,127,240,199,128,63,255,127 GG ·210 C1=18:C2=22:REM START & END COLUMN GF	•5313 DATA	187,193,1,255,126,0,252,126,31	PA		KD
•5315 DATA 189,56,56,240,48,224,128,0,0 BL •120 POKE SM+I,SC:REM SET SCREEN COLORS MB •5316 DATA 193,0,0,0,60,60,60,60,60 GK •130 POKE CM+I,CN:REM SET COLOR MEM IG •5317 DATA 194,60,60,60,60,60,60,60,60 GK •130 POKE CM+I,CN:REM SET COLOR MEM IG •5318 DATA 195,0,0,0,252,252,0,0,0 FF •150 POKE BG,BC:REM SET BGROUND COLOR FN •5319 DATA 201,0,0,0,240,248,124,60,60 CN •160 FOR I=0 TO 7999:REM CLEAR BIT MAP AJ •5321 DATA 202,60,60,62,31,15,0,0,0 IB •170 POKE BM+I,0 BO •5322 DATA 203,60,60,124,248,240,0,0,0 JF •180 NEXT I HJ •5323 DATA 205,127,240,199,128,63,255,127 GG 210 C1=18:C2=22:REM START & END COLUMN GF		188,131,128,255,126,0,63,126,2		·110 FOR I=0 TO 999: REM CLEAR SCREEN AND	
•5316 DATA 193,0,0,0,60,60,60,60,60 GK •130 POKE CM+I,CN:REM SET COLOR MEM IG •5317 DATA 194,60,60,60,60,60,60,60,60 IB •140 NEXT I FB •5318 DATA 195,0,0,0,252,252,0,0,0 PF •150 POKE BG,BC:REM SET BGROUND COLOR FN •5319 DATA 201,0,0,0,240,248,124,60,60 CN •160 FOR I=0 TO 7999:REM CLEAR BIT MAP AJ •5320 DATA 202,60,60,62,31,15,0,0,0 IB •170 POKE BM+I,0 BO •5321 DATA 203,60,60,124,248,240,0,0,0 IF •180 NEXT I HJ •5323 DATA 205,127,240,199,128,63,255,127 IF •190 R1=11:REM START SCREEN ROW HC •200 R2=14:REM END SCREEN ROW HK CG •210 C1=18:C2=22:REM START & END COLUMN GF			AL	SET COLORS	CO
•5316 DATA 193,0,0,0,60,60,60,60,60 GK •130 POKE CM+I,CN:REM SET COLOR MEM IG •5317 DATA 194,60,60,60,60,60,60,60,60 IB •140 NEXT I FB •5318 DATA 195,0,0,0,252,252,0,0,0 PF •150 POKE BG,BC:REM SET BGROUND COLOR FN •5319 DATA 201,0,0,0,240,248,124,60,60 CN •160 FOR I=0 TO 7999:REM CLEAR BIT MAP AJ •5320 DATA 202,60,60,62,31,15,0,0,0 IB •170 POKE BM+I,0 BO •5321 DATA 203,60,60,124,248,240,0,0,0 JF •180 NEXT I HJ •5323 DATA 205,127,240,199,128,63,255,127 IF •190 R1=11:REM START SCREEN ROW HC •200 R2=14:REM END SCREEN ROW HK CG •210 C1=18:C2=22:REM START & END COLUMN GF				·120 POKE SM+I, SC: REM SET SCREEN COLORS	MB
•5317 DATA 194,60,60,60,60,60,60,60 IB •140 NEXT I FB •5318 DATA 195,0,0,0,252,252,0,0,0 PF •150 POKE BG, BC: REM SET BGROUND COLOR FN •5319 DATA 201,0,0,0,240,248,124,60,60 CN •160 FOR I=0 TO 7999: REM CLEAR BIT MAP AJ •5320 DATA 202,60,60,62,31,15,0,0,0 IB •170 POKE BM+I,0 BO •5321 DATA 203,60,60,124,248,240,0,0,0 JF •180 NEXT I HJ •5323 DATA 204,30,28,13,15,7,1,0,0 IF •190 R1=11: REM START SCREEN ROW HC •5323 DATA 205,127,240,199,128,63,255,127 CG •210 C1=18:C2=22: REM START & END COLUMN GF			GK	·130 POKE CM+I, CN: REM SET COLOR MEM	
•5318 DATA 195,0,0,0,252,252,0,0,0 PF •150 POKE BG, BC: REM SET BGROUND COLOR FN •5319 DATA 201,0,0,0,240,248,124,60,60 PF •150 POKE BG, BC: REM SET BGROUND COLOR FN •5320 DATA 202,60,60,62,31,15,0,0,0 IB •160 FOR I=0 TO 7999: REM CLEAR BIT MAP AJ •5321 DATA 203,60,60,124,248,240,0,0,0 IB •170 POKE BM+I,0 BO •5322 DATA 204,30,28,13,15,7,1,0,0 JF •180 NEXT I HJ •5323 DATA 205,127,240,199,128,63,255,127 IF •190 R1=11: REM START SCREEN ROW HC •210 C1=18:C2=22: REM START & END COLUMN GF			IB	•140 NEXT I	
•5319 DATA 201,0,0,0,240,248,124,60,60 CN •160 FOR I=0 TO 7999:REM CLEAR BIT MAP AJ •5320 DATA 202,60,60,62,31,15,0,0,0 IB •170 POKE BM+I,0 BO •5321 DATA 203,60,60,124,248,240,0,0,0 IB •170 POKE BM+I,0 BO •5322 DATA 204,30,28,13,15,7,1,0,0 IF •180 NEXT I HJ •5323 DATA 205,127,240,199,128,63,255,127 IF •190 R1=11:REM START SCREEN ROW HC •200 R2=14:REM END SCREEN ROW HK CG •210 C1=18:C2=22:REM START & END COLUMN GF			PF	·150 POKE BG, BC: REM SET BGROUND COLOR	
•5320 DATA 202,60,60,62,31,15,0,0 IB •170 POKE BM+I,0 BO •5321 DATA 203,60,60,124,248,240,0,0,0 JF •180 NEXT I HJ •5322 DATA 204,30,28,13,15,7,1,0,0 IF •190 R1=11:REM START SCREEN ROW HC •5323 DATA 205,127,240,199,128,63,255,127 CG •210 C1=18:C2=22:REM START & END COLUMN GF			CN	·160 FOR I=0 TO 7999: REM CLEAR BIT MAP	
•5321 DATA 203,60,60,124,248,240,0,0,0 JF •180 NEXT I HJ •5322 DATA 204,30,28,13,15,7,1,0,0 IF •180 NEXT I HJ •5323 DATA 205,127,240,199,128,63,255,127 IF •190 R1=11:REM START SCREEN ROW HC •31 ·200 R2=14:REM END SCREEN ROW HK	•5320 DATA	202,60,60,62,31,15,0,0,0		•170 POKE BM+I,0	
•5322 DATA 204,30,28,13,15,7,1,0,0 IF •5323 DATA 205,127,240,199,128,63,255,127 ,31 CG •190 R1=11:REM START SCREEN ROW HC •200 R2=14:REM END SCREEN ROW HK •210 C1=18:C2=22:REM START & END COLUMN GF	•5321 DATA	203,60,60,124,248,240,0,0,0			
•5323 DATA 205,127,240,199,128,63,255,127 ,31 CG •200 R2=14:REM END SCREEN ROW HK •210 C1=18:C2=22:REM START & END COLUMN GF	•5322 DATA	204,30,28,13,15,7,1,0,0			
,31 CG ·210 C1=18:C2=22:REM START & END COLUMN GF	•5323 DATA				
			CG		
				AHOY! 95	

MM

IMPORTANT! Letters on white background are **Bug Repellent** line codes. **Do not enter them!** Pages 81 and 82 explain these codes and provide other essential information on entering *Ahoy!* programs. Refer to these pages **before** entering any programs!

•220 NB=(C2-C1)*8+7:REM NUMBER OF BYTES P		•4130 POKE FS+CB, CV	FC
ER ROW	IK	•4140 NEXT CB:NEXT RO •4150 RETURN	KP NE
• 230 REM FILL PATTERNS	BL OC		NE
•235 DATA 102,68,85,170,204,99 •240 CN=6:CT=CN:REM NUMBER OF FILL PATTER		UNIVADERS	
NS	EL	FROM PAGE 31	
•250 READ PT:CT=CT-1:IF CT=0 THEN CT=CN:R ESTORE	IO	UNIVADERS BA	SIC
• 260 GOSUB 1000	FH	•0 DATA"A[3"0"]B169C255D032E141F208G011H2	
• 270 GOSUB 2000	FI	12I010J007K192L144M173N2010008P012Q096R0	
•280 GOTO 250	DM	ſj9"	CF
•1000 FOR RO=R1 TO R2:REM FILL WITH PATTE		•1 DATA"S027T076U200V025W085X003Y160Z162[
RN	DO	189[EP]232]016[UPARROW]133[BACKARROW]153	
•1010 FI=BM+RO*320+C1*8:REM CALC FIRST RO		:176;020<004=240>145"	MD
W BYTE	KO	·2 DATA"?172@001 157!165#002\$013%014&015'	
• 1020 FOR J=0 TO NB: REM FILL ROW	LD	028(057)140*224+005-024.031/065[PI]"	OK
•1030 POKE FI+J,PT	OJ	•3 DATA"GOCC158,50,48,((A49,0CC143,[9";"]	HC
•1040 NEXT J	NI	80,82,79,71,82,/77,D66,89,D82,79," •4 DATA"66,69,82,84,D66,73,88,66,89,[3"A"	
•1050 NEXT RO •1060 RETURN	EE LG	T[RYA109,SH[BACKARROW]WX[BACKARROW]100,	
• 2000 GET A\$	NI	XUK6,L242,ZAMSH-105,"	DO
•2010 IF A\$="[F1]" THEN POKE 53270, PEEK(5		•5 DATA"@ 39,F[EP]*OL245,238,67,GM67,GNAF	
3270) AND 239:REM F1=HI-RES	KP	X238,38,FQ;60,100,)180,220,+45,KBCE21,F"	
•2020 IF A\$="[F3]" THEN POKE 53270, PEEK(5	-	•6 DATA"E'FD77, GBXE?GBAE33, FEDFBAE29, FB14	
3270) OR 16:REM F3=MULTI-COLOR	KB	7,D210,CB216,[UPARROW]DZAYABA[UPARROW].E	
·2030 IF A\$="[F5]" THEN RETURN: REM F5=GET		I>.UF251,[EP]230,"	IF
NEXT PATTERN	DG	•7 DATA"D* <l244, b142,="" cbod210,="" cyab49,<="" d210,="" td=""><td></td></l244,>	
•2040 IF A\$="[F7]" GOTO 3000:REM F7=QUIT	FL	[BACKARROW]228, J[BACKARROW]228, 219, 105, @	
•2050 IF A\$="[F2]" THEN MM=SM:GOSUB4000:G		UK <l243,za109,sh"< td=""><td>LN</td></l243,za109,sh"<>	LN
OSUB4100:REM HI-NYBBLE • 2060 IF A\$="[F4]" THEN MM=SM:GOSUB4020:G	DL	•8 DATA"E37, FE38, F77, 18, F41, 127, %I[EP]*C L234, B\$ZA 248, J[EP]*OL248, YAZAMSH41, .121	
•2000 IF AS= [F4] THEN MM=SM:GOSUB4020:G OSUB4100:REM LO-NYBBLE	MC	,100,"	BM
•2070 IF A\$="[F6]" THEN MM=CM:GOSUB4040:0		•9 DATA"O AF[EP][EP]UKOL238, BKE]FYA185, 22	
OSUB4100: REM COLOR MEM	CN	, I[BACKARROW]64, XUK64, L245, YAB48, [BACKAR	
•2080 IF A\$="[F8]" THEN GOSUB4060:REM BGR		ROW]KJ[BACKARROW]HJUK6,L243,B49,"	LM
OUND NYBBLE	DB	•10 DATA"EHJQYAZA185,251, R=46,254, AF[AF=\$	\$
•2090 GOTO2000	ID	217,59,GL80,M]F(WIF17,[AFF67,185,WI\$"	DL
•3000 POKE 56576, (PEEK (56576) AND 252) OR		•11 DATA"]FE]FT139, RBA[BACKARROW]251, RT13	
3: REM RESTORE TEXT DISPLAY	OK	9, R[3"2"], AF[AFNC=\$217, 51, G:DM]F(WI=19, [FP
• 3010 POKE 53265, (PEEK(53265) AND 223)	PC MJ	AFNCF17,185," •12 DATA"WI77,]FE]FT139,RB@[BACKARROW]251	
•3020 POKE 53270, PEEK(53270) AND 239 •3030 POKE 53272, OS: POKE BG, 6: FOR I=0 TO	MO	,R[EP][EP]UKOL151,QZAYA254,%I[%IN210,L17	
999:POKE CM+1,14:NEXT I	OD	,D205,GMSHE37,"	CC
•3040 END	GL	•13 DATA"FMSH41,. %I[BACKARROW]@F[EP]UUK]	
•4000 HN=HN+1:IF HN>15 THEN HN=0	BO	L219,QB128,E%HE&HE18,HD109,OD37,RD147,RI	D
•4010 CV=HN*16+LN:RETURN	KD	XID54,0D94,"	CG
•4020 LN=LN+1:IF LN>15 THEN LN=0	NK	•14 DATA"IDYID60, PD194, P238, 68, GM68, GN#LC	
•4030 GOTO 4010	BJ	BAE68, GD95, GD60, PT203, R[8"A"]ZAY0202,"	CM
•4040 CN=CN+1:IF CN>15 THEN CN=0:CV=0:RET		•15 DATA"F253,136,F250,Q[9"A"]CA@CKXCKJA*	
URN	NG	&A=.C248,63,C252,[6"A"][9"W"]A"	NH
•4050 CV=CN: RETURN	HC PI	•16 DATA"[5"A"]63,C254,223,C251,207,C243, 199,C227,195,-195,193,-131,K]X@#<0]D64,'	
•4060 BC=BC+1:IF BC>15 THEN BC=0 •4070 POKE BG, BC:RETURN	HB	•17 DATA"128, AM. FE93, IYAZAM93, I(WI=GBC[BA	
$\cdot 4100$ FOR RO=R1 TO R2	JP	CKARROW]%ID131, ID156, PU[EP][EP]KOL230, QI	
•4110 FS=MM+RO*40+CO	JG	42,159,IZ<254,"	LJ
•4120 FOR CB=C1 TO C2	HB	·18 DATA"KJ[KJN58,LRB48, KJ202,T136,I174,	,
96 AHOY!			

(www.commodore.ca

.

.

159, IQAMA220, 41,]FXD247, IMA220, 41, &N"	PH
<pre>•19 DATA"P:&NRL+198,VT194,INO:#230,V!VNJ 7,LJB187,[UPARROW]VT215,IN152,:<b152,[u< pre=""></b152,[u<></pre>	.8
ARROW]VBJ[UPARROW]26," •20 DATA"[UPARROW]'!V[UPARROW]SYABD>VUB7	L0 9
,>VUB80,>VUBD>VQD127,PB30,E50,GDGGBDE50 GDGGQ!V[UPARROW]S!26,"	KI
•21 DATA"[UPARROW]'!S56,233,40,[UPARROW] :#198,'!'N+:@QM50,GY#>S136,>ST19,GA;VS'	3
0,21,22,D60," •22 DATA"59,58,64,63,62,/61,AA108,121,12 ,117,126,120,124,118,MSHE170,GB<[UPARRC	PA 23
30," •23 DATA"BA[UPARROW]29,E171,GQ?171,GUKOL	DG
YA)171,GBD?170,G>29,152,-105,40,E170,GL 230,"	# IP
•24 DATA"30, 130, NJL26, 2170, G136, 196, VFXD G136, 196, VFXDMGK [LXD77, G2171, G185, 69, "	M DG
•25 DATA"G?170,G>29,Q[3"A"]BD??G[BACKARR W]228,J136,)?GKC=61,D156,PU)DF)33,FF247	0
[EP]F244,Q142," •26 DATA"159,IZ+[KJN49,:0202,*C=-T210,GZ	PJ
[3"2"],KJ[KJN48,:RB(KJ202,T227,G174,15	9 IC
•27 DATA"IQZA[40,P=JD210,C[EP]T252,GU)DF 18,FN58,LJN242,:X)33,F!197,N39,=JNVF228	
•28 DATA"T[RA19, '80, T/89, D/71, /73, 78, 63,	
60,89,47,78,62,AM125,P56,237,SHE125," •29 DATA"P:&206,126,PM126,PN22,:+B33,E12 PM125 PEAUM126 PEAUM126,PN22,:+B33,E12	
 ,PM125,PEAHM126,PE@HBRE+HB132,E6,HB&" •30 DATA"E-HB33,E<hbde<hqaabrephb132,e\$h< li=""> \$E&HE%HB129,E18,HB128,E18,HQMSHERHEI" </hbde<hqaabrephb132,e\$h<>	
•31 DATA"HEPHB163, EJHBJEOHB132, E\$HB/EGHB 4, EGHQZ<[3"2"], HJ[HJN48,:]B(HJ202,*CFX	5 10 10 10 10 10
•32 DATA"T250,GT196,PQ[PI]"	OP
•200 DIMB(96):GOSUB201:END •201 READD\$:FORI=1TOLEN(D\$)STEP4:DE\$=MID	
(D\$,I,4):D1\$=LEFT\$(DE\$,1) •202 IFD1\$="[PI]"THEN280	DA CL
•203 D2\$=RIGHT\$(DE\$,3):B(ASC(D1\$))=VAL(D \$):NEXT:GOTO201	AL
•280 N\$="UNIVADERS":OPEN15,8,15,"S:"+N\$: PEN1,8,1,"0:"+N\$+",P,W") JC
•290 PRINT#1, CHR\$(001)CHR\$(008); •300 READB\$:FORA=1TOLEN(B\$):A\$=MID\$(B\$, A	LN,
1):IFA\$=","THENB=VAL(C\$):C\$="":GOTO360 •320 IFA\$<":"ANDA\$>"/"THENC\$=C\$+A\$:NEXT	MG IO
•330 IFA\$="[PI]"THEN370 •340 B=B(ASC(A\$))	GO DI
•360 C=C+B:PRINT#1,CHR\$(B);:NEXT:GOTO300 •370 IFC<> 132249 THENPRINT"CHECK FOR TY	BB
ING ERROR": GOTO390	CN
•380 PRINTN\$" SAVED TO DISK" •390 CLOSE1:CLOSE15:RETURN	GI FN
Problems with an <i>Ahoy!</i> program? Call 212-239-608 (If busy or no answer after three rings, call 212-239-0855	89)

FC (P NE

c

CF

ſD

)K

IC

00

ON

F

N

M

М

L

P

С

G

M

H

J

DATA CREATOR FROM PAGE 58

DATA CREATOR 64

·100 REM* DATA CREATOR SHAWN K. SMITH	IA
·110 S=00828:PRINTCHR\$(147)"POKING DATA	FD
·120 FORD=STOS+190:READY:C=C+Y:POKED.Y	IB
•130 NEXT:DEFFNH(D)=INT(D/256)	LO
•140 DEFFNL(D)=D-FNH(D)*256:PRINT	MM
•150 IF C=26315 THEN180	GO
·160 PRINT"?? WRONG DATA COUNT	CB
•170 PRINT"RECHECK DATA STATEMENTS":STOP	KP
•180 L=FNL(D):H=FNH(D)	
	AH
H:NEXT:D2=S+82:D4=FNL(S+184)	EE
•200 D=D+1:L=FNL(D):H=FNH(D):POKES+070,L	MI
•210 POKES+071, H: POKES+177, L: POKES+178, H	IJ
•220 POKES+73, FNL(D2): POKES+78, FNH(D2)	ND
•230 POKES+105, D4: POKES+107, FNH(S+184)	IE
•240 PRINT"SYS"S", STARTING LINE #, START	
ADDR., END ADDR., # OF VALUES PER LINE	PA
•250 END	HK
·260 DATA 032,253,174,032,138,173,032,247	MO
·270 DATA 183,132,251,133,252,032,253,174	MG
·280 DATA 032,138,173,032,247,183,132,172	NB
·290 DATA 133,173,032,253,174,032,138,173	DA
·300 DATA 032,247,183,132,195,133,196,032	KT
·310 DATA 241,183,134,253,138,240,010,165	
·320 DATA 195,197,172,165,196,229,173,176	
·330 DATA 003,076,072,178,173,002,003,141	KC
·340 DATA 191,192,173,003,003,141,192,192	NP
·350 DATA 169,082,141,002,003,169,192,141	DV
·360 DATA 003,003,165,253,133,254,166,251	RF
·370 DATA 165,252,032,205,189,024,165,251	CA
·380 DATA 105,010,133,251,144,002,230,252	DR
	LL
	ND
, , , , , , , , , , , , , , , , , , , ,	OM
	DF
	CO
•430 DATA 254,240,007,169,044,032,210,255	LN
•440 DATA 208,221,036,145,016,020,032,215	AL
•450 DATA 170,169,002,133,198,169,145,141	HO
·460 DATA 119,002,169,013,141,120,002,108	FO
·470 DATA 191,192,173,191,192,141,002,003	PP
·480 DATA 173,192,192,141,003,003,208,222	FG
	EJ
•500 DATA 064,168,171:REM 4 RELOCATION	HL

DATA CREATOR 128

•100 REM* DAT	TA CREATOR 1	28 FROM	AHOY !!	EB
•110 REM* (D)	EVELOPED B	Y SHAWN	K. SMITH	DN
·120 S=5120:1	INC=10:ZS=0:	TC=33306		NG
·130 PRINT:PH	RINT: PRINT"P	LEASE WAT	TT[3"."]"	
;				DB
·140 PRINT"ST	ORING ML-CO	DE":PRINT	C:PRINT	GA
•150 BANK15:H	FORD=STOS+30	4:READY\$		JN

AHOY! 97

C-www.commodore.ca

160	C DEC(VA) .T T.C. DOVED C.NEVT	AO	·370 DATA AE, 20, 81,1	4 86 AF A5 C3 C5 AC	CN
	C=DEC(Y\$):T=T+C:POKED,C:NEXT				EN
	PRINTCHR\$(18);:IFT<>TCTHENBEGIN	OC	•380 DATA A5,C4,E5,A		
·180	PRINT"?DATA ERROR -RECHECK": END: BEND	OI	·390 DATA OF, 20, 86,0	and the second of the second o	FP
•190	M=S+129:H=INT(M/256):L=M-H*256	JL	•400 DATA F4,87,60,A	D,02,03,8D,FE,02,AD	DP
.200	POKES+180, INC: FORD=1TO3: READY	LN	·410 DATA 03,03,8D,F	F,02,A9,A5,8D,02,03	GD
•210	POKES+Y,L:POKES+Y+1,H:NEXT	JN	•420 DATA A9,14,8D,0	3,03,A5,FD,85,FE,A6	DE
·220	M=S+165:H=INT(M/256):L=M-H*256	CF	•430 DATA FB, A5, FC, 2	0,32,8E,18,A5,FB,69	AN
.230	POKES+156,L:POKES+161,H	IG	•440 DATA 0A,85,FB,9	0,02,E6,FC,20,81,92	KB
·240	IF ZS THENPOKES+217, 56: REM SURPRESS	BF	·450 DATA 20,44,41,5	4,41,20,00,A0,00,A9	HA
·250	PRINT"TO ACTIVATE: SYS";S:END	MD	•460 DATA AC, A6, AE, 2	0,74,FF,AA,A4,AF,D0	KO
·260	DATA 20,81,92,12,53,59,4E,54,41,58	HJ	•470 DATA 06,20,C2,B	8,18,90,18,18,B0,10	NE
	DATA 3A, 20, 4C, 49, 4E, 45, 23, 2C, 42, 45	ID	•480 DATA A9,30,E0,6	4, BO, OA, EO, OA, BO, O3	MI
·280	DATA 47,49,4E,2C,45,4E,44,2C,42,59	JJ	•490 DATA 20, D2, FF, 2	0, D2, FF, A9, 00, 20, 32	ON
	DATA 54,45,53,2C,42,4E,4B,2C,46,4F	IJ	.500 DATA 8E, A5, AD, C	5,C4,D0,06,A5,AC,C5	IF
	DATA 52,4D,41,54,1B,40,0D,0D,00,20	MK	.510 DATA C3, F0, 26, 2	0,C1,EE,C6,FE,F0,07	HL
	DATA 93,4F,86,3D,84,3E,20,80,03,20	AI	.520 DATA A9,2C,20,D	2,FF,D0,BA,24,91,10	KA
	DATA D7,77,20,15,88,84,FB,85,FC,20	FP	.530 DATA 14,20, B4, B	8, A9, 02, 85, D0, A9, 91	PJ
	DATA 5C, 79, 20, D7, 77, 20, 15, 88, 84, AC	FF	.540 DATA 8D,4A,03,A	9,0D,8D,4B,03,6C,FE	MO
	DATA 85, AD, 20, 5C, 79, 20, D7, 77, 20, 15	KD	.550 DATA 02, AD, FE, 0	2,8D,02,03,AD,FF,02	OL
	DATA 88,84,C3,85,C4,20,81,14,86,FD	CE	•560 DATA 8D,03,03,D	O, DE	MD
	DATA 8A, F0, 17, 20, 81, 14, 8A, 29, 0F, 85	BE	•570 DATA 112,104,96		JI

REVIEWS

Continued from page 72

since become known for his work with the C-128's 80 column bit map display. He is presently finishing up BASIC 8.0, which will be released this summer. BASIC 8.0 will add support of the 80 column bit map to the BASIC 7.0.

Chameleon recognizes more graphics file formats than any other conversion utility we looked at. As such Chameleon is an indispensable utility if you use the various packages it supports (or

CHAMELEON FILE FORMATS

HI-RES Cadpak / DOODLE! Flexidraw Graphics BASIC Logo Simons' BASIC / Super Expander / The Tool Video BASIC

MULTICOLOR Animation Station Graphics BASIC Koala Koala Style Micro Illustrator Peripheral Vision Picasso's Revenge Simons' BASIC Super Expander Video BASIC if you manage the Ahoy! Art Gallery). In addition to the above, Chameleon provides the C-64 Standard, its own graphics file format. This was supposed to provide a uniform graphics file format for C-64 users. The Koala Style file format is for image files which use the Koala file structure but do not adhere to the Koala file naming structure. If you come across a 40block graphics file you cannot identify, try the Koala Style option. Flexidraw files come in two parts, one for the bit map and the other for the color data. Chameleon gives you the option of omitting the color data.

Chameleon will read and write any of the above file formats. However, the conversion from high-resolution to multicolor or vice versa lacks all intelligence. In *Chameleon* this conversion is purely on the file level. The extra color associated with a multicolor file is simply left off the high-resolution file. Conversely, default color data is added onto a multicolor file which is created from a high-resolution file. The result is generally of little use.

Included on the program disk are screen wedge programs for *Simons' BASIC, Super Expander*, and the standard C-64. These wedges add simple SYS commands for saving, loading, and viewing the bit map files when the C-64 is using the appropriate cartridge or for the C-64 Standard files created by *Chameleon*.

Chameleon is simple to use. All the commands, with a list of file formats, are displayed on the screen. The program prompts you when input is required. There is even a help screen with additional information. Files can be loaded, saved, and viewed. The disk directory can be viewed, and commands can be issued to the disk drive from within the program.

Loadstar, P.O. Box 30008, Shreveport, LA 71130-0008 (phone: 800-831-2694; in LA 318-868-7247).

🕻 www.commodore.da

...COMING IN THE AUGUST ISSUE OF AHOY! (ON SALE JUNE 30) ...



DATA EAST BRINGS ARCADE REALISM HOME!

CN EN P)P GD)E IN B IA 0 IE ſI

F IL A J M)L D II

> DATA EAST SWEEPSTAKES ENTER THE OVER 100 PRIZES - Win free Data East Computer Games, a real Data East Arcade Game, and a trip for two to the National Arcade Expol.

KARATE CHAMP® - Put on your black belt and KARATE CHAMP® – Put on your black belt and challenge your friends or the computer through nine picturesque settings in this leading Martial Arts game to become the Karate Champ. For Commodore 64/128¹⁸ and Apple II[®] series. COMMANDO® - As the crack shot Commando, battle overwhelming odds to defeat advancing rebel forces! Armed with only a machine gun and hand grandes. you must proch the fortase. For

rebel forces! Armed with only a machine gun and hand grenades, you must reach the fortress. For Commodore 64/128", Apple II* series, and IBM. *IKARI WARRIORS*^{***} – Behind enemy lines, guerilla warfare are your tactics as you and your partner battle through the jungles, rivers, ruins, and opposing entrenchments in this interactive 2-player arcade hit. For Commodore 64/128." *BREAKTHRU*^{**} – Your mission is to retrieve the secret fighter plane stolen by hostile renegades. Use your sophisticated assault vehicle to Break Thru each of the five enemy strongholds. For Commodore 64/128."

EXPRESS RAIDER ** - Bandits have seized the Gold City Express. Rescue the passengers, save the train, and recapture the loot! For Commodore 64/128¹⁴

mm @

64/128³⁶ TAG TEAM WRESTLING¹⁹⁶ – Teamwork and stamina are the keys, as you and your partner battle your way through the Title Matches on your quest for the belt. For Commodore 64/128¹⁹⁶, Apple II¹⁸ series, and IBM. KUNG-FU MASTER¹¹⁶ – Battle the evil forces through the five dangerous floors in the wizard's castle to rescue the captive fair maiden. For Com-modore 64/128¹⁹⁶ and Apple II¹⁸ series.



DATA EAST USA, INC. 470 NEEDLES DRIVE, SAN JOSE, CALIFORNIA 95112. (408) 286-7074.

⁸⁶ DATA EAST USA, INC. "COMMANDO, IKARI WARRIORS, AND KUNG-FU MASTER MED. UNDER LICENSE FROM CAPCOM USA, SNK CORP., AND IREM CORP. RESPECTIVELY. COMMODORE, APPLE, AND IBM ARE REGISTERED TRADEMARKS OF COMMODORE ELECTRONICS, I.TD., APPLE COMPUTERS, INC., AND IBM, RESPECTIVELY. * DATA EAST SWEEPSTAKES – OHIO RESIDENTS MAY ONLY ENTER BY MAILING A 3" X 5" POSTCARD TO: DATA EAST, P.O. BOX 519, SAYREVILLE, NEW JERSEY 08872.

🚱 www.commodore.ca

THE STANDARDS by which the others are judged...



E EXECUTIVE DISK

Two new 18 hole courses for use with LEADER BOARD. Trees, sand traps, rough, water hazards. \$19.95 C64/128 ONLY

TOURNAMENT DISK #1

Our new 18 hole courses for use with LEADER BOARD. \$19.95 C64/128, AMIGA ATARI ST, ATARI(48K)

> LEADER BOARD Pro Golf Simulator \$39.95 C64/128, AMIGA, ATARI ST, ATARI(48K)

"This game is simply amazing—there's no other word for it!" COMPUTE'S GAZETTE "...the next best thing to a sunny day on the fairways..." AHOY MAGAZINE "...the sports simulation of the year, if not the decade!" ZZAPI 64 (U.K.)

EXECUTIVE TOURNAMENT DISK *1_10010

ACC

SAND TRAPS

THEES

WATER

Increase the power of your C64 and 1541 drive. Loads programs up to 500% faster. Adds easy-to-use DOS commands.

\$34.95 C64

LE PACK BEACHHEAD, BEACHHEAD II RAID OVER MOSCOW

Three best selling, award winning classics! All for one incredible low

\$19.95 C64/128, APPLE2+/E/C, ATARI 48K

AMIGA SCREENS



10TH

FRAME

CCESS

All the power of MACH 5 for the C128 and C64. Features 64 and 128 select switch, warp drive and more! \$49.95 C64 and C128

TRIPLE PACK

Pro Bowling Simulator The look and 'feel' of real bowling. Up to eight players including

league play. \$39.95 C64/C128 (Coming soon for ATARI ST and AMIGA)

> COMMODORE SCREENS



NEW IC WORKSHOP

The ultimate high-tec construction set. Discover how easy it is to build hundreds of Robotic projects and control them with your home computer.

\$149.95 C64/128 (Coming for Apple,Atari,IBM)

Attention Dealers!

If you wish to be included on our dealer list for new product information and special promotional material, please call 1-(800) 824-2549



If you can't find our products at your local dealer, you can order direct.

19-11 E

For mail orders, enclose check or money order, plus \$1.00 shipping and handling, and specify machine version desired. Order by phone on VISA, Master Charge or C.O.D. by calling (801) 298-9077. ACCESS SOFTWARE, INC. 2561 South 1560 West CARGE OF COMPACT OF MILLION OF COMPACT CARGE OF COMPACT OF COMPACT CARGE OF COMPACT OF COMPACT OF COMPACT OF COMPACT CARGE OF COMPACT OF COMPAC

0		0
0	SUBSCRIBE TO AHOY!	0
0	□ Send me twelve issues of AHOY! for \$23.00 (\$30.00 Canada & elsewhere).	0
0	□ Send me twenty-four issues of <i>AHOY</i> ? for \$44.00 (\$55.00 Canada & elsewhere).	0
0	□ Payment enclosed: \$□ Please bill me.	0
0		0
0	Please charge to Credit Card checked:	0
0	MasterCard VISA Card #Exp. Date	0
0	Signature	0
0	NAME	0
0	ADDRESS	0
0	CITY	0
0	STATEZIP	0
0		0
0	SUBSCRIBE TO THE AHOY! DISK MAGAZINE	0
0		0
0	□ Send me twelve issues of the AHOY! Disk Magazine for \$97.00 (\$135.00	0
0	Canada & elsewhere).	0
0	□ Send me twenty-four issues of the AHOY! Disk Magazine for \$180.00 (\$250.00 Canada & elsewhere).	0
0	□ Payment enclosed: \$ □ Please bill me.	0
0	Please charge to Credit Card checked:	0
0	MasterCard VISA Card #Exp. Date	0
0	Signature	0
0	NAME	0
0	ADDRESS	0
0	CITY	0
0	STATEZIP	0
0	July 1987 Ahoy! Void after November 2, 1987	0
	READER SERVICE CARD	
To	request additional information on any product advertised or otherwise pictured in this issue of <i>Ahoy</i> ! at is accompanied by a reader service number, circle the corresponding number below and mail this	
	card. We will promptly forward your request to the designated companies.	2
	102 103 104 105 106 107 108 109 110 111 112 113 114 115 116 117 118 119 120 121 122 123 124 125 126 127 128 129 130 132 133 134 135 136 137 138 139 140 141 142 143 144 145 146 147 148 149 150 151 152 153 154 155 156 157 158 159 160	
161	162 163 164 165 166 167 168 169 170 171 172 173 174 175 176 177 178 179 180 181 182 183 184 185 186 187 188 189 190	
	192 193 194 195 196 197 198 199 200 201 202 203 204 205 206 207 208 209 210 211 212 213 214 215 216 217 218 219 210	
	212 213 214 215 216 217 218 219 220 221 222 223 224 225 226 227 228 229 230 231 232 233 234 235 236 237 238 239 240 242 243 244 245 246 247 248 249 250 251 252 253 254 255 256 257 258 259 260 261 262 263 264 265 266 267 268 269 270	
	242 243 244 245 246 247 248 249 250 251 252 253 254 255 256 257 258 259 260 261 262 263 264 265 266 267 268 269 270 272 273 274 275 276 277 278 279 280 281 282 283 284 285 286 287 288 289 290 291 292 293 294 295 296 297 298 299 300	
	A. Please check whether you are	1
1	D. From which of the following sources did you obtain your copy of Ahoy!?	1
4	1. under 18 2. 18-24 3. 25-34 1. newstand 2. ubscription (mail) 1. 35-44 5. 16. 55-64 7. 65+ 3. from a friend or family member 2. Education long completed 4. Other 0. 0.	
1	. □ elementary 2. □ high school If not currently a subscriber, do you plan to become one?	1
5	L master's degree 6. D PhD	
	ame	
-	ityStateZip	~

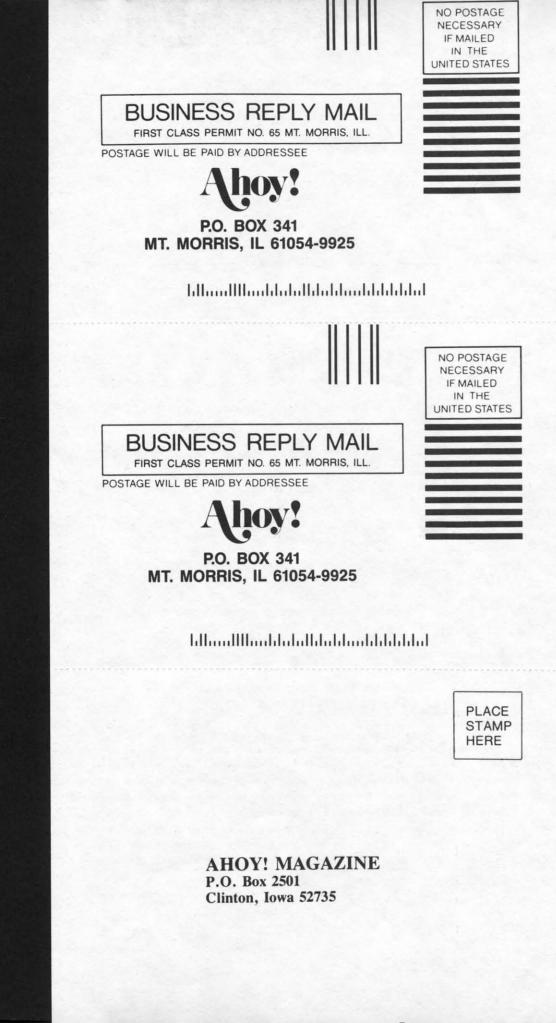
y ye so y ye so y ye so y

nt n 0

it o s e

T

www.commodore.ca



C-www.commodore.ca